Curriculum and Detailed Syllabi

For

B.Tech. Information Technology

For Students admitted from 2018 onwards





Thiagarajar College of Engineering

(A Govt. Aided, Autonomous Institution, Affiliated to Anna University)

Madurai – 625 015, Tamil Nadu

OUTCOME BASED EDUCATION CURRICULUM AND DETAILED SYLLABI FOR

B.Tech. INFORMATION TECHNOLOGY DEGREE PROGRAMME

Contents approved from 56th to 60th Academic Council meeting

FOR THE STUDENTS ADMITTED IN THE ACADEMIC YEAR 2014-15 ONWARDS

THIAGARAJAR COLLEGE OF ENGINEERING

(A Government Aided ISO 9001:2008 certified Autonomous Institution affiliated to Anna University)

MADURAI – 625 015, TAMILNADU

Phone: 0452 – 2482240, 41 Fax: 0452 2483427 Web: www.tce.edu

THIAGARAJARCOLLEGE OF ENGINEERING

(A Govt. Aided, ISO 9001:2000 Certified Autonomous Institution Affiliated to AnnaUniversity)

MADURAI-625 015

Telephone: +91-452-2482240-42 Fax: +91-452-2483427

Website: http://www.tce.edu

VISION AND MISSION OF THE INSTITUTION

Vision

World class quality technical education with strong ethical values.

Mission

We at TCE shall strive continuously,

- Academic excellence in Science, Engineering and Technology through dedication to duty, commitment to research, innovation in learning and faith in human values.
- Enable the students to develop into outstanding professionals with high ethical standards capable of creating, developing and managing global engineering enterprises.
- Fulfill expectations of the society and industry by equipping students with state of art technology resources for developing sustainable solutions.
- Achieve these through team efforts making Thiagarajar College of Engineering the socially diligent trend setter in technical education.

THIAGARAJARCOLLEGE OF ENGINEERING



(A Govt. Aided, ISO 9001:2000 Certified Autonomous Institution Affiliated to AnnaUniversity)

MADURAI-625 015

DEPARTMENT OF INFORMATION TECHNOLOGY

Telephone: +91-452-2482240-42 Fax: +91-452-2483427

Website: http://www.tce.edu

VISION

Evolve into a **Centre of Excellence for Education and Research** in Information Technology.

MISSION

- Attaining academic excellence through well designed curriculum adaptable to dynamic technological needs, competent faculty and innovative teaching-learning process.
- Promoting collaborative research through special interest groups, state
 of the art research labs and Industry Institute Interactions.
- Facilitating value added courses to produce highly competent and socially conscious information technology professionals and entrepreneurs.



THIAGARAJAR COLLEGE OF ENGINEERING

(A Govt. Aided, ISO 9001:2000 Certified Autonomous Institution Affiliated to Anna University)

MADURAI-625 015

DEPARTMENT OF INFORMATION TECHNOLOGY

Programme Specific Outcomes B.Tech (Information Technology) Programme

Upon the successful completion of B-Tech Information Technology, the students will be able to:

	PSOs for B.Tech Information Technology	Corresponding POs
PSO1	Provide appropriate IT solutions in Data	P01, P02, P03, P04
	Engineering, Distributed Computing, Information	
	Security and Mobile Technologies domains.	
PSO2	Select suitable computer-based tools for the	P05, P06
	analysis, design and development of IT based	
	systems adhering to professional standards and	
	practices.	
PSO3	Exhibit teamwork skills with professional ethics	P07, P08, P09, P010,
	and serve as effective member of societal and	P011, P012
	multidisciplinary projects	



THIAGARAJAR COLLEGE OF ENGINEERING

(A Govt. Aided, ISO 9001:2000 Certified Autonomous Institution Affiliated to Anna University)

MADURAI-625 015

DEPARTMENT OF INFORMATION TECHNOLOGY

Programme Educational Objectives B.Tech (Information Technology) Programme

- PEO 1. Graduates of the programme will provide IT solutions to address the business and societal needs.
- PEO 2. Graduates of the programme will contribute significantly in the technological developments of Information Technology through research practices.
- PEO 3. Graduates of the programme will hone their professional expertise in quest for improved career opportunities through sustained learning.
- PEO 4. Graduates of the programme will lead a team of diversified professionals with good communication skills, leadership virtues and professional ethics.

PROGRAM OUTCOMES

- Engineering Knowledge: Apply knowledge of Mathematics, Science, Engineering fundamentals and core Information Technology Skills to the solutions of complex engineering problems in Data Engineering, Distributed Systems, Information Security and Management, Mobile Technologies and Software Design and Development.
- 2. Problem Analysis: Identify, formulate, research literature and analyze complex engineering problems in Data Engineering, Distributed Systems, Information Security and Management, Mobile Technologies and Software Design and Development reaching substantiated conclusions using first principles of mathematics, natural sciences and engineering sciences.
- 3. Design/Development of solutions: Design software solutions for complex engineering problems in Data Engineering, Distributed Systems, Information Security and Management, Mobile Technologies for a given specification with appropriate consideration for the public health and safety, security, cultural, societal and environmental considerations.
- 4. Conduct Investigation of complex problems: Use research based knowledge and research methods in the design and conduct of experiments, organization, analysis and interpretation of data to identify patterns, produce meaningful conclusions and recommendations for complex problems in Data Engineering, Distributed Systems, Information Security and Management, Mobile Technologies and Software Design and Development.
- 5. Modern Tool Usage: Create, select, and apply appropriate techniques, resources, and modern engineering and IT tools including prediction and modeling to complex engineering activities in Data Engineering, Distributed Systems, Information Security and Management, Mobile Technologies and Software Design and Development with an understanding of its limitations.
- 6. The Engineer and Society: Apply reasoning informed by the contextual knowledge to assess societal, health, safety, legal, and cultural issues and the consequent responsibilities relevant to the professional engineering practice in Data Engineering, Distributed Systems, Information Security and Management, Mobile Technologies and Software Design and Development.
- 7. **Environment and Sustainability: U**nderstand the impact of the professional engineering solutions in societal and environmental contexts, and demonstrate the knowledge of, and need for sustainable development.
- 8. **Ethics:** Apply ethical principles and commit to professional ethics and responsibilities and norms of the engineering practice in managing information technology resources and in providing IT solutions and services.

- Individual and Team work: Function effectively as an individual, and as a member or leader
 in diverse teams, and in multidisciplinary settings to deliver reports, programs, projects,
 presentations and other deliverables related to information technology requirements of an
 organization.
- 10. Communication: Communicate effectively on complex engineering activities with the engineering community and with society at large, such as, being able to comprehend and write effective reports and design documentation, make effective presentations, and give and receive clear instructions.
- 11. **Project Management and Finance:** Demonstrate knowledge and understanding of the engineering and management principles and apply these to one's own work, as a member and leader in a multidisciplinary team, to manage projects in Information Technology and related fields.
- 12. **Life Long Learning:** Recognize the need for, and have the preparation and ability to engage in independent and life-long learning in the broadest context of technological changes.

PEO vs. PO Mapping

	PO1	PO2	PO3	PO4	PO5	PO6	PO7	PO8	PO9	PO10	PO11	PO12
PEO1. Career accomplishments	S	S	S	M	S	M	M	S	S	S	S	S
PEO2. Research	S	S	S	S	S	M	M	S	S	S	M	S
PEO3. Sustained learning	S	S	S	S	S	L	S	L	L	L	L	S
PEO4. Transferable skills	L	L	L	L	L	M	M	S	S	S	S	S

Graduate Attributes defined by NBA

- 1. Engineering knowledge: Apply the knowledge of mathematics, science, engineering fundamentals, and an engineering specialisation to the solution of complex engineering problems.
- 2. Problem analysis: Identify, formulate, research literature, and analyse complex engineering problems reaching substantiated conclusions using first principles of mathematics, natural sciences, and engineering sciences.
- 3. Design/development of solutions: Design solutions for complex engineering problems and design system components or processes that meet the specified needs with appropriate consideration for the public health and safety, and the cultural, societal, and environmental considerations.
- 4. Conduct investigations of complex problems: Conduct investigations of complex problems: Use research-based knowledge and research methods including design of experiments, analysis and interpretation of data, and synthesis of the information to provide valid conclusions.
- 5. Modern tool usage: Create, select, and apply appropriate techniques, resources, and modern engineering and IT tools including prediction and modelling to complex engineering activities with an understanding of the limitations.
- 6. The engineer and society: Apply reasoning informed by the contextual knowledge to assess societal, health, safety, legal, and cultural issues and the consequent responsibilities relevant to the professional engineering practice.
- 7. Environment and sustainability: Understand the impact of the professional engineering solutions in societal and environmental contexts, and demonstrate the knowledge of, and need for sustainable development.
- 8. Ethics: Apply ethical principles and commit to professional ethics and responsibilities and norms of the engineering practice.
- 9. Individual and team work: Function effectively as an individual, and as a member or leader in diverse teams, and in multidisciplinary settings.
- 10. Communication: Communicate effectively on complex engineering activities with the engineering community and with society at large, such as, being able to comprehend and write effective reports and design documentation, make effective presentations, and give and receive clear instructions.

- 11. Project management and finance: Demonstrate knowledge and understanding of the engineering and management principles and apply these to one's own work, as a member and leader in a team, to manage projects and in multidisciplinary environments.
- 12. Life-long learning: Recognize the need for, and have the preparation and ability to engage in independent and life-long learning in the broadest context of technological change.

GA vs. PO Mapping

	PO1	PO2	PO3	PO4	PO5	P06	PO7	PO8	PO9	PO10	PO11	PO12
GA1												
GA2												
GA3												
GA4												
GA5												
GA6												
GA7												
GA8												
GA9												
GA10												
GA11												
GA12												

The recommended distribution of credits for each category is given Table 1.

Table1: Credit Distribution

S.No	Category	Credits (Regular)	Credits (Lateral)
A.	Foundation Courses	53 - 58	23-28
	Humanities and Social Science (HSS)	9 - 11	6-8
	Basic Science (BS)	21	6
	Engineering Science (ES)	23-26	11-14
B.	Professional Core Courses	55	45
C.	Elective Courses	24 – 48	24 – 48
	Programme specific Elective	12 - 24	12-24
	Programme Elective for Expanded Scope	6 -12	6-12
	General Elective	3 - 6	6
	Foundation Elective	3 - 6	6
D.	Project, Seminar, Internship in industry or at Higher Learning institutions	15	15
E.	Mandatory Courses prescribed by AICTE/UGC (Not to be included for CGPA)	-	-
	Minimum Credits to be earned for the award of	160	120
	the Degree	(from A to D)	(from A to D)
		and the	and the
		successful	successful
		completion of	completion of
		Mandatory	Mandatory
		Courses	Courses

4.2.1 Personality and Character Development:

All students shall register, on admission, in any one of the personality and character development programmes (NCC/NSS) and undergo training and attends camps as prescribed by the respective officers / coordinators. The training shall include classes on hygiene and health awareness and also training in first aid.

- National Cadet Corps (NCC) will have a number of parades/camps specified by the NCC officer.
- National Service Scheme (NSS) will have social service activities in and around the college specified by the NSS coordinator
- Sports, games, drills and physical exercises specified by the Physical Director While the training activities will normally be during weekends, the camp will normally be during vacation period. Every student shall put in a minimum attendance in the training and attend the camp. The training and camps shall be completed during the first year of the programme. However, for valid reasons, the Principal may permit a student to complete this requirement in the second year.
- 4.3 In assigning the credits for the courses, 1 hour lecture/week, 1 hour tutorial/week, 2 hours practical/week, 2 hours project work or seminar/week is equivalent to 1 credit.

B.TECH SCHEDULING OF COURSES 2019

Semester	Theory					Theory cum Practical	Practical			Mandatory Audit Courses	Credits
	1	2	3	4	5	6	7	8	9	10	
I	18MA110 Engineering Calculus (4)	18PHB20 Physics (3)	18CHB30 Chemistry (3)	18EG180 English (2)	18ES150 Engineering Exploration (3)	18ME160 Engineering Graphics (4)	18EG170 English Laboratory (1)	18PH180 Physics Laboratory (1)	18CH190 Chemistry Laboratory (1)	-	22
II	18MA210 Matrices and Ordinary Differential Equations (3)	18IT220 Problem Solving Using Computers (3)	18IT230 Operating Systems (3)	18IT240 Computer Organization and Design (3)		18IT260 Essentials of Information Technology (3)	18IT270 Python Programming Lab. (1)	18IT280 Workshop (1)	18ES290 Lateral Thinking (1)	18CHAA0 Environmental Sciences	18
Ш	18IT310 Discrete Mathematics (3)	18IT320 Object Oriented Programming (3)	18IT330 Software Engineering (3)	18IT340 Data Structures (3)		18IT361 IT operations and Management (3)	18IT370 Object Oriented Programming Lab (1)	18IT380 Data Structures Lab (1)	18ES390 Design Thinking (2)	-	19
IV	18IT410 Probability and Statistics (3)	18IT420 Algorithm Design Principles (3)	18IT430 Computer Networks (3)	18IT440 Database Management Systems (3)	18YYFX0 Foundation Elective (3)	18EG460 Professional Communication (2)	18IT470 Computer Networks Lab. (1)	18IT480 Database Management Systems Lab (1)	18IT490 Project Management (3)	18CHAB0 Constitution of India	22
V	18IT511 Web Technologies (3)	18IT520 Information Security (3)	18IT530 Data Mining (3)	18IT540 Accounting and Finance (3)	18YYGX0 Gen. Elective (3)	18ITPX0 Prog. Elective (3)	18IT571 Web Technologies Lab. (1)	18IT580 Information Security Lab (1)	18ES590 System Thinking (2)	18CHAC0 Essence of Indian Knowledge	22
VI	18IT610 Cloud Computing (3)	Engineering Science Elective 18YYEX0 (3)	18IT630 Programming for Internet of Things (3)	18ITPX0 Prog. Elective (3)	Prog. Elective / Foundation Elective (3)	18IT660 Mobile Application Development (3)	18IT670 Cloud Computing Lab (1)		18ES690 Engineering Design Project (3)	-	22
VII	18IT710 Human Computer Interaction (3)	18ITPX0 Prog. Elec. (3)	18ITPX0 Prog. Elec (3)	18ITPX0 Prog. Elec. (3)	Prog. Elective. / Gen. Elective (3)		18IT770 Virtual Platforms Lab (1)	18IT780 Human Computer Interaction Lab.(1)	18ES790 Capstone Design Project (3)	-	20
VIII	18ITPX0 Prog. Elec. (3)	18ITPX0 Prog. Elec. (3)		-	-	-	-	-	18IT810 Project (9)		15

Total Credits:160

Humanities and Social Science	Engineering Science	Basic Science	Audit Courses	
Core Courses	Programme Electives	General/Foundation Elective	Project	
General/Foundation/Programme Elective				

THIAGARAJAR COLLEGE OF ENGINEERING, MADURAI- 625 015

(A Govt. Aided, ISO 2000:2008 certified Autonomous Institution affiliated to Anna University)

CDIO-CATEGORIZATION OF COURSES

Degree: B.Tech Programme: INFORMATION TECHNOLOGY

A. Foundation Courses: Total Credits to be earned: 53-58

a. Humanities and Social Science 9-11

S.No	Course Code	Name of the Course	Number of Hours / Week		Credit	Prerequisite			
			L	Т	Р				
THEO	RY								
1.	18EG180	English	2	0	0	2	NIL		
2.	18IT490	Project Management	3	0	0	3	NIL		
3.	18IT540	Accounting and Finance	3	0	0	3	NIL		
THEC	RY CUM F	PRACTICAL							
4.	18EG460	Professional Communication	1	0	2	2	NIL		
PRAC	PRACTICAL								
5.	18EG170	English Laboratory	0	0	2	1	NIL		

b. Basic Science 21

S.No	Course Code	Name of the Course	Number of Hours / Week			Credit	Prerequisite
			L	Т	Р		
THEO	RY						
1.	18MA110	Engineering Calculus	3	1	0	4	NIL
2.	18PHB20	Physics	3	0	0	3	NIL
3.	18CHB30	Chemistry	3	0	0	3	NIL
4.	18MA210	Matrices and Ordinary Differential Equations	3	0	0	3	NIL
5.	18IT310	Discrete Mathematics	3	0	0	3	NIL
6.	18IT410	Probability and Statistics	3	0	0	3	NIL
THEO	RY CUM PR	RACTICAL					
PRACTCIAL							·
7.	18PH180	Physics Lab	0	0	2	1	NIL
9.	18CH190	Chemistry Lab	0	0	2	1	NIL

c. Engineering Science 23-26

S.No	Course Code	Name of the Course	Number of Hours / Week		Credit	Prerequisite	
			L	Т	Р		
THEO	RY						
1.	18ES150	Engineering Exploration	3	0	0	3	NIL
2.	18IT220	Problem Solving Using Computers	3	0	0	3	NIL
3.	18ES390	Design Thinking	1	0	2	2	NIL
THEO	RY CUM PRA	CTICAL					
5	18ME160	Engineering Graphics	3	0	2	4	NIL
6	18IT360	IT operations and Management	2	0	2	3	NIL
7	18IT361	IT operations and Management	2	0	2	3	NIL
8.	18IT630	Programming for Internet of Things	2	0	2	3	18IT430
9	18ES590	System Thinking	1	0	1	2	NIL
PRAC	TCIAL					·	
10	18IT280	Workshop	0	0	2	1	NIL
11	18ES290	Lateral Thinking	0	0	2	1	NIL

c.1.Engineering Science Electives

/ つ \

S.No	Course Code	Name of the Course	Number of Hours / Week		Credit	Prerequisite	
			L	Т	Р		
THEOR	RΥ						
1.	18ITEA0	Data Analytics	3	0	0	3	NIL
2.	18MTEA0	Integrated Product Development	3	0	0	3	NIL
3.	18MTEB0	Battery Management System	3	0	0	3	NIL
4.	18MEEA0	Total quantity management	3	0	0	3	NIL
5	18CEEA0	Geology	3	0	0	3	NIL
6	18CEEB0	Building Planning and Services	3	0	0	3	NIL
7	18CEEC0	Sustainable Development	3	0	0	3	NIL
8	18CEED0	Energy Science and Engineering	3	0	0	3	NIL
9	18ECEA0	Introduction To MEMS	3	0	0	3	NIL
10	18ECEB0	Foundations FOR Machine Learning	3	0	0	3	NIL
11	18ECEC0	IOT Sensors and Device	3	0	0	3	NIL
12	18ECED0	Blockchain Technology	3	0	0	3	NIL
13	18ECEE0	5G Wireless Networks	3	0	0	3	NIL
14	18ECEA0	Introduction To MEMS	3	0	0	3	NIL
	Y CUM PRACT			1	ı	T	
5	18CSEA0	Data Science using Python	2	0	2	3	NIL

B. Professional Core Courses:

Credits to be earned: 55

S.No	Course Code	Name of the Course		of		Credit	Prerequisite
				Vee			
			_		P		
THEO	RY		_	•	•		
1.	18IT230	Operating Systems	3	0	0	3	NIL
2.	18IT240	Computer Organization and Design	3	0	0	3	NIL
3.	18IT320	Object Oriented Programming	3	0	0	3	NIL
4.	18IT330	Software Engineering	3	0	0	3	NIL
5.	18IT340	Data Structures	3	0	0	3	NIL
6.	18IT420	Algorithm Design Principles	3	0	0	3	NIL
7.	18IT430	Computer Networks	3	0	0	3	NIL
8.	18IT440	Database Management Systems	3	0	0	3	NIL
9.	18IT511	Web Technologies	3	0	0	3	NIL
10.	18IT520	Information Security	3	0	0	3	NIL
11.	18IT530	Data Mining	3	0	0	3	NIL
12.	18IT610	Cloud Computing	3	0	0	3	NIL
13.	18IT710	Human Computer Interaction	3	0	0	3	NIL
THEO	RY CUM PRAC	TICAL					
14.	18IT260	Essentials of Information Technology	2	0	2	3	NIL
15.	18IT660	Mobile Application Development	2	0	2	3	18IT320
PRAC	TCIAL						
16.	18IT270	Python Programming Lab.	0	0	2	1	NIL
17.	18IT370	Object Oriented Programming Lab	0	0	2	1	NIL
18.	18IT380	Data Structures Lab	0	0	2	1	NIL
19.	18IT470	Computer Networks Lab.	0	0	2	1	NIL
20.	18IT480	Database Management Systems Lab	0	0	2	1	NIL
21	18IT571	Web Technologies Lab.	0	0	2	1	NIL
22	18IT580	Information Security Lab	0	0	2	1	NIL
23	18IT670	Cloud Computing Lab	0	0	2	1	NIL
24	18IT770	Virtual Platforms Lab	0	0	2	1	NIL
25	18IT780	Human Computer Interaction Lab	0	0	2	1	NIL

C. Elective Courses:

C. Fle	ctive Course	98'		(Credits to	be earned: 24-48					
		ecific Elective					be earned: 12-24				
S.No	Course	Name of the Course		ımbeı	_	Credit	Prerequisite				
	Code		Hours / Week								
			L	Т	P						
Data Engineering											
1.	18ITPA0	Machine Learning	3	0	0	3	18IT530				
		Distributed S	Systen	n							
2.	18ITPD0	Distributed Application	3	0	0	3	NIL				
		Development									
3.	18ITPG0	Service Oriented	3	0	0	3	NIL				
	Computing										
		Information	Secur	ity							

4.	18ITPM0	Ethical Hacking	3	0	0	3	18IT430				
		Mobile Techi	nologi	es							
5.	18ITPJ0	Wireless and Mobile Communication	3	0	0	3	18IT430				
6.	18ITPL0	Cyber Physical Systems	3	0	0	3	NIL				
	Cognitive Science										
7. 18ITPH0 Computer Vision 3 0 0 3 NIL											
		Software Design	and D	evelo	pment	t					
8.	18ITPQ0	Software Testing	3	0	0	3	NIL				
9.	18ITPR0	C# and .NET FRAMEWORK	3	0	0	3	18IT320				
		Supporte	d Cou	ırses							
10.	18ITPS0	Theory of Computation	3	0	0	3	18IT310				
11.	18ITPT0	Principles of Compiler Design	3	0	0	3	18IT310				

b. Programme Specific Elective for Expanded Scope Credits to be earned: 6-12

S.No	Course	Name of the Course		mbe			Prerequisite
	Code		Н	ours	/		•
			,	Weel	k		
			L	Т	Р		
		Data Engine	erin	g			
12.	18ITPB0	Deep Learning	3	0	0	3	NIL
13.	18ITPC0	Information Retrieval	3	0	0	3	NIL
14.	18IT2D0	Data Science And AI	2	0	0	2	NIL
		Applications					
		Distributed Syst	em				
15.	15. 18ITPE0 Fog Computing		3	0	0	3	18IT430
							18IT610
	18ITPF0	Software Defined Networks	3	0	0	3	18IT430
17.	18CS1C0	Containerization	1	0	0	1	NIL
		Technologies(COMMON TO IT					
		AND CSE)					
		Information S	SACULI SACULI	itv.			
					1 -		
\vdash	18ITPN0	Cyber forensics	3	0	0	3	NIL
	18ITPP0	Blockchain Technologies	3	0	0	3	18IT520
20.	18IT2B0	Penetration Testing	2	0	0	2	NIL
		Methodologies					
21.	18IT2C0	Edge And Mobility Network	2	0	0	2	NIL
		Security Solutions					
		Mobile Techno				T -	
22.	18IT2A0	Multiplatform Mobile	2	0	0	2	NIL
		Application Development					

C. General Elective

Credits to be earned: 3-6

S.No	Course Code	Name of the Course	Numb / Wee		Hours	Credit	Prerequisite
			L	Т	Р		
1.	18ITGA0	Database Management System	3	0	0	3	NIL
2.	18ITGB0	Python for Data science	3	0	0	3	NIL
3.	18ITGC0	Object Oriented Programming using Java	3	0	0	3	NIL
4.	18ITGD0	Software Engineering	3	0	0	3	NIL
5.	18ITGE0	Cloud Technologies	3	0	0	3	NIL
6.	18ITGF0	Assistive Technology	3	0	0	3	NIL

d. Foundation Elective

Credits to be earned:3-6

D. Project,Seminar,Internship in industry or Higher Learning institutions

Credits to be earned: 15

S.No	Course Code	Name of the Course	Numb / Wee		Hours	Credit	Prerequisite	
			L	Т	Р			
7.	18ES690	Engineering Design Project	0	0	6	3	-	
8.	18ES790	Capstone Design Project	0	0	6	3	-	
9.	18IT810	Project	0	0	18	9	-	

E. MANDATORY COURSES (Not to be included for CGPA)

S.No	Course Code	Name of the Course	Numb	er of Wee	Hours ek	Credit	Semester
			L T P				
THEOR	RY						
1.	18CHAA0	Environmental	1	1 - 1		-	II
		Sciences					
2	18CHAB0	Constitution of India	1	-	1	ı	IV
3.	18CHAC0	Essence of Indian Knowledge	1	-	1	-	V

CURRICULUM AND DETAILED SYLLABI FOR

B.E. / B.Tech. DEGREE PROGRAMME

FIRST SEMESTER

FOR THE STUDENTS ADMITTED IN THE ACADEMIC YEAR 2018-19 ONWARDS

THIAGARAJAR COLLEGE OF ENGINEERING

(A Government Aided ISO 9001:2008 certified Autonomous Institution affiliated to Anna University)

MADURAI – 625 015, TAMILNADU

Phone: 0452 – 2482240, 41 Fax: 0452 2483427 Web: <u>www.tce.edu</u>

Credit Distribution

S.No	Category	Credits
A	Foundation Courses	
	Humanities and Social Science (HSS)	12 -15
	Basic Science (BS)	23 -26
	Engineering Science (ES)	24 -27
В	Professional Core Courses	53
С	Elective Courses	36 - 45
	Programme specific Elective	15-21
	Programme Elective for Expanded Scope	6 – 12
	General Elective	6
	Foundation Elective	6
D	Project work, seminar, internship in industry or at Higher Learning institutions	12
Е	Mandatory Courses – Environment Science, Induction	Non Credit
	Programme, Indian Constitution, Essence of Indian Tradition knowledge, consumer Affairs (as per UGC guideline)	(Not included for CGPA)
	Minimum Credits to be earned for the award of the Degree	160 (from A to D) and the successful completion of Mandatory Courses

- General electives are courses offered by different departments that do not have any prerequisites and could be of interest to students of any branch
- All students have to undertake co-curricular and extra-curricular activities that include activities related to NCC, NSS, Sports, Professional Societies, participation in identified activities which promote the growth of Departments and the College

THIAGARAJAR COLLEGE OF ENGINEERING: MADURAI – 625 015 B.E. / B.Tech. Degree Programmes

COURSES OF STUDY

(For the candidates admitted from 2018-19 onwards)

FIRST SEMESTER

Course	Name of the Course	Category	No	o. of H	lours	credits	
Code				/ We	ek		
			L	Т	Р		
THEORY			l				
18MA110	Engineering Mathematics I	BS	3	1	-	4	
18PHA20/ 18PHB20/ 18PHC20	Physics	BS	3	-	-	3	
18CHA30/ 18CHB30/ 18CHC30	Chemistry	3	-	-	3		
18EG140	English	HSS	2	-	-	2	
18ES150	Engineering Fundamentals	ES	3	-	-	3	
THEORY C	UM PRACTICAL						
18ME160	Engineering Graphics	ES	3	-	2	4	
PRACTICA							
18EG170	English Laboratory	HSS		-	- 2	1	
18PH180	Physics Laboratory	BS	-	-	2	1	
18CH190	Chemistry Laboratory	BS	-	-	2	1	
	Total		17	1	8	22	

BS: Basic Science

HSS : Humanities and Social Science

ES : Engineering Science

L : Lecture
T : Tutorial
P : Practical

Note:

- 1 Hour Lecture is equivalent to 1 credit
- 1 Hour Tutorial is equivalent to 1 credit
- 2 Hours Practical is equivalent to 1 credit

THIAGARAJAR COLLEGE OF ENGINEERING: MADURAI - 625 015

B.E. / B.Tech. Degree Programme

SCHEME OF EXAMINATIONS

(For the candidates admitted from 2018-19 onwards)

FIRST SEMESTER

S.No.	Course Code	Name of the Course	Duration of		Marks		Minimum for P	
			Terminal	Contin	Termin	Max.	Terminal	Total
			Exam. in Hrs.	uous	al Exam	Mark	Exam	
			FII5.	Asses sment	**	S		
				*				
THEO	RY				l			
1	18MA110	Engineering Mathematics I	3	50	50	100	25	50
2	18PHA20/	Physics	3	50	50	100	25	50
	18PHB20/							
	18PHC20	Observation (m.)	0	50	50	400	0.5	50
3	18CHA30/ 18CHB30/	Chemistry	3	50	50	100	25	50
	18CHC30							
4	18EG140	English	3	50	50	100	25	50
5	18ES150	Engineering Fundamentals	3	50	50	100	25	50
THEO	RY CUM PRAC	TICAL	1					
6	18ME160	Engineering Graphics	3	50	50	100	25	50
PRAC	TICAL					•		
7	18EG170	English Laboratory	3	50	50	100	25	50
8	18PH180	Physics Laboratory						
9	18CH190	Chemistry Laboratory	3	50	50	100	25	50

^{*} CA evaluation pattern will differ from course to course and for different tests. This will have to be declared in advance to students. The department will put a process in place to ensure that the actual test paper follow the declared pattern.

^{**} Terminal Examination will be conducted for maximum marks of 100 and subsequently be reduced to 50 marks for the award of terminal examination marks

		Category	L	T	Р	Credit
18MA110	ENGINEERING MATHEMATICS-I	BS	3	1	0	4

Preamble

This course aims to convey to the student a sense of the utility of calculus and develop technical competence. This course is designed to implement the calculus through geometrically, numerically, algebraically and verbally. Students will apply the main tools for analyzing and describing the behavior of functions of single and two variables: limits, derivatives, integrals of single and multi variables to solve complex engineering problems using analytical methods and MATLAB.

Prerequisite

NIL

Course Outcomes

On the successful completion of the course, students will be able to

CO1	Understand the concept of functions, limits and continuity	Understand
CO2	Compute derivatives and apply in solving engineering problems	Apply
CO3	Employ partial derivatives to find maxima minima of functions of two variables	Apply
CO4	Demonstrate the techniques of integration and apply in different fields of engineering	Apply
CO5	Apply integrals of multivariable's to find areas enclosed between two curves and volume enclosed between surfaces	Apply

Mapping with Programme Outcomes

COs	PO1	PO2	PO3	PO4	PO5	PO6	PO7	PO8	PO9	PO10	PO11	PO12
CO1	S	S	S	М								
CO2	S	S	М	М								
CO3	S	S	S	М								
CO4	S	S	S	М								
CO5	S	S	S	М								

S- Strong; M-Medium; L-Low

Assessment Pattern

Bloom's Category	Continuo	ous Assessm	Terminal Examination	
Bloom's Category	1 2		3	
Remember	10	10	10	0
Understand	30	30	30	30
Apply	60	60	60	70
Analyse	0	0	0	0
Evaluate	0	0	0	0
Create	0	0	0	0

Course Level Assessment Questions

Course Outcome 1(CO1)

- 1. Define function and limit.
- 2. Estimate the value of $\lim_{x\to 0} \frac{\sin x}{\sin \pi x}$.
- 3. If f(x) is continuous on $(-\infty,\infty)$, what can you say about its graph?

Course Outcome 2(CO2)

- 1. What is wrong with this equation $\frac{x^2-1}{x-1} = x+1$ and investigate why the equation $\lim_{x\to 2} \frac{x^2+x-6}{x-2}$ is correct.
- 2. Between 0° C and 30° C, the volume V (in cubic centimeters) of 1 kg of water at a temperature T is given approximately by the formula V = $999.87 0.06426T + 0.0085043T^2 0.0000679T^3$, Compute the temperature at which water has its maximum density.
- 3. The voltage, v, across a capacitor of capacitance, in series with a resistor of resistance, v, is given by $(t+1)e^{-1000\,t}$ where $C=1\mu F$, E>0, is a constant. Determine i where $i=C\frac{dv}{dt}$.

Course Outcome 3(CO3)

- 1. Define partial derivative of a function of two variables.
- 2. Suppose that the temperature at a point (x,y,z) in space is given by $T(x,y,z) = \frac{80}{1+x^2+2y^2+3z^2}$, where T is measured in degrees Celsius and (x,y,z) in meters. In which direction does the temperature increase fastest at the
- point (1,1,-2) ? Identify the maximum rate of increase?

 3. Compute the dimensions of the rectangular box with largest volume if the total
- 4. Show that the Cobb-Douglas production function $P = bL^{\alpha}K^{\beta}$ satisfies the equation $L\frac{\partial P}{\partial L} + K\frac{\partial P}{\partial K} = \alpha\frac{P}{L}$.

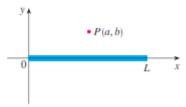
Course Outcome 4(CO4)

1. State fundamental theorem of calculus.

surface area is given as 64 cm².

- 2. Find the volume of the solid obtained by rotating the region bounded by $y = x^3$, y = 8 and x = 0 about the y axis.
- 3. A charged rod of length L produces an electric field at point P(a,b) given by $E(P) = \int_{-a}^{L-a} \frac{\lambda b}{4\pi\varepsilon_0 (x^2 + b^2)^{3/2}} dx$ where is λ the charge density per unit length on the

rod and ϵ_0 is the free space permittivity (see the below figure). Evaluate the integral to determine an expression for the electric field E(P).

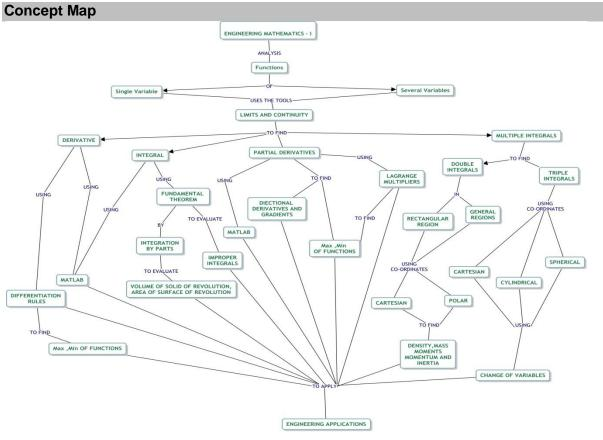


4. A cantilever beam of length L, fixed at one end and deflected by a distance D at the free end has strain energy V given by $V = \frac{EI}{2} \int\limits_0^L \left(\frac{d^2y}{dx^2}\right)^2 dx$ where EI is the flexural rigidity. The deflection y at a distance x from the fixed end is given by $y = D \left[1 - \cos \left(\frac{\pi x}{2L} \right) \right]$

 $\mathsf{Find}\mathit{V}$

Course Outcome 5(CO5)

- 1. Recall any three properties of double integrals
- 2. Draw the area lies under the paraboloid $z = x^2 + y^2$ and above the region D in the xy plane bounded by the line and the parabola $y = x^2$ using D as a type I region.
- 3. Calculate the static moments of homogeneous lamina with respect to the coordinate axes. The lamina is bounded by lines $\frac{x^2}{9} + \frac{y^2}{4} = 1$, 2x + 3y 6 = 0.
- 4. Calculate the coordinates of the center of mass of homogeneous solid bounded by surfaces x=0, y=0, z=0, x+y=1, $x^2+y^2=1$.



Syllabus

DIFFERENTIAL CALCULUS

(12 hours)

Representation of functions - New functions from old functions - Limit of a function - Continuity - Limits at infinity - Derivative as a function - Differentiation rules(formula and problems only) - Maxima and Minima of functions of one variable - Application problems in engineering — Application problems using MATLAB.

FUNCTIONS OF SEVERAL VARIABLES

(12 hours)

Partial derivatives – Chain rule - Vector functions - Derivatives and integral of vector functions - Directional derivatives and gradient vector - Maxima and minima of functions of two variables - Lagrange Multipliers - Application problems in engineering - Application problems using MATLAB.

INTEGRAL CALCULUS (12 hours)

Area and distances - The definite integrals – Fundamental theorem of calculus – Indefinite integral and net change theorem - Integration by parts - Volume of solid of revolution - Area of surface of revolution - Improper integrals - Application problems in engineering - Application problems using MATLAB

MULTIPLE INTEGRAL (12 hours)

Iterated integrals - Double integrals over general regions - Double integrals in polar coordinates - Applications of double integrals (density, mass, moments & moments of inertia problems only) - Triple integrals - Triple integrals in cylindrical coordinates - Triple integrals in spherical coordinates - Change of variables in multiple integrals - Application problems in engineering

Text Book

1) James Stewart, "Calculus Early Transcendentals", 7e, Cengage Learning, New Delhi, 2017.

DIFFERENTIAL CALCULUS: [Sections: 1.1, 1.3, 2.2,2.5,2.6,2.8,

3.1-3.6,4.1

FUNCTIONS OF SEVERAL VARIABLES: [Sections: 14.3, 14.5,13.1,13.2,14.6-

[4.8]

INTEGRAL CALCULUS: [Sections: 5.1-5.4,7.1, 6.2, 8.2 and 7.8]

MULTIPLE INTEGRAL: [Sections: 15.2-15.5, 15.7-15.10]

2) Lecture Notes on Engineering Mathematics-I Application Problems and Solution Manual, Department of Mathematics, Thiagarajar College of Engineering, Madurai.

Reference Books

- 1) Kulddep Singh, "Engineering Mathematics Through Appplications",2e, Palgrave Macmillan, 2011, Great Britan.
- 2) Kuldeep S.Rattan, Nathan W.Klingbeil, Introductory Mathematics for Engineering Applications, Wiley, 2015.
- 3) Erwin Kreszig, "Advanced Engineering Mathematics", 10th edition, Wiley, 2017.
- 4) George B. Thomas, "Thomas Calculus: early transcendentals ", Pearson, New Delhi, 2013.
- 5) R.K.Jain, S.R.K.Iyengar,"Advanced Engineering Mathematics"5e, Narosa Publishing House, 2016.

Course Contents and Lecture Schedule

S.No	Topic	No. of Hours
1	DIFFERENTIAL CALCULUS	
1.1	Representation of functions, New functions from old functions	1
1.2	Limits of a function	1
1.3	Continuity, Limits at infinity	1
1.4	Tutorial	1
1.5	Derivatives as a function, Differentiation rules	2
1.6	Maxima and minima of function of one variable	1
1.7	Tutorial	1
1.8	Application problems in engineering	2
1.9	Application problems using MATLAB(Tutorial)	1
2	FUNCTIONS OF SEVERAL VARIABLES	
2.1	Partial derivatives, Chain rule	2
2.2	Vector functions, derivatives and integrals of vector functions	1
2.3	Tutorial	1
2.4	Directional derivatives, Gradient vector	1
2.5	Maxima and minima of functions of two variables	2
2.6	Lagrange Multipliers	1
2.7	Tutorial	1
2.8	Application problems in engineering	2
2.9	Application problems using MATLAB(Tutorial)	1
3	INTEGRAL CALCULUS	
3.1	Area & distances, The definite integrals, fundamental theorem of	1
	calculus	
3.2	Indefinite integral and net change theorem, Integration by parts	2
3.3	Tutorial	1
3.4	volume of solid of revolution, area of surface of revolution	2
3.5	Improper integrals	2
3.6	Tutorial	1
3.7	Application problems in engineering	2
3.8	Application problems using MATLAB(Tutorial)	1
4	MULTIPLE INTEGRAL	
4.1	Iterated integrals	1
4.2	Double integrals over general regions	1
4.3	Double integrals in polar coordinates	1
4.4	Tutorial	1
4.5	Applications of double integrals	1
4.6	Triple integrals	2
4.7	Tutorial	1
4.8	Triple integrals in cylindrical coordinates	1
4.9	Triple integrals in spherical coordinates	1
4.10	Change of variables in multiple integrals	1
4.11	Tutorial	1
	Total	48

Course Designers

1. Dr.V.Gnanaraj - <u>vgmat@tce.edu</u>
2. Dr.S.Jeyabharathi - <u>sjbmat@tce.edu</u>
3. Dr.G.Jothilakshmi - <u>gjlmat@tce.edu</u>
4. Dr.A.Anitha - <u>anithavalli@tce.edu</u>
5. Dr.R.Suresh - <u>suresh080183@tce.edu</u>

	PHYSICS	Category	L	T	Р	Credit
18PHA20	(Common to Civil, Mechanical and Mechatronics)	BS	3	0	0	3

Preamble

The course work aims in imparting fundamental knowledge of oscillations, waves and optics, and mechanics which are essential in understanding and designing mechanical systems and measuring devices.

Prerequisite

Nil

Course Outcomes

On the successful completion of the course, students will be able to

CO1	Solve for the solutions and describe the behavior of a damped	Apply
	harmonic oscillator and waves	
CO2	Explain the fundamentals of Laser, their unique properties, operations	Understand
	and applications	
CO3	Use the vector analytical techniques for analysis of forces and	Apply
	moments in mechanical systems	
CO4	Demonstrate ability to utilize principles of vector mechanics to analyze	Understand
	weather systems	
CO5	Explain the fundamental concepts of kinetics and kinematic of rigid	Understand
	bodies for analysis of practical problems.	
CO6	Use the principles of angular velocity to study three dimensional motion	Apply
	of rigid bodies	

Mapping with Programme Outcomes

• • •												
COs	PO1	PO2	PO3	PO4	PO5	PO6	P07	PO8	PO9	PO10	PO11	PO12
CO1	S	М	L	L					L	L		
CO2	М	L	L	-					L	L		
CO3	S	М	L	L					L	L		
CO4	М	L	L	-					L	L		
CO5	М	L	L	-					L	L		
CO6	S	М	L	L					L	L		

S- Strong; M-Medium; L-Low

Assessment Pattern

Bloom's Category	Continu	ous Assessme	Terminal Examination	
Diodin's Category	1	2	3	Terrilliai Examination
Remember	20	20	20	0
Understand	30	30	30	50
Apply	50	50	50	50
Analyse	0	0	0	0
Evaluate	0	0	0	0
Create	0	0	0	0

Course Level Assessment Questions

Course Outcome 1 (CO1):

- 1. A 5.00 x 10⁵-kg subway train is brought to a stop from a speed of 0.500 m/s in 0.400 m by a large spring bumper at the end of its track. What is the force constant k of the spring?
- 2. Show that the wave velocity of deep water waves is twice the group velocity.
- 3. Derive the law of reflection based on Fermats principle.

Course Outcome 2 (CO2):

- 1. Consider a lower energy level situated 200 cm⁻¹ from the ground state. There are no other energy levels nearby. Determine the fraction of the population found in this level compared to the ground state population at a temperature of 300 K. Boltzmann's constant is equal to 1.38 x 10⁻²³JK⁻¹. The conversion from cm⁻¹ to joules is given by: E(J) = 100hC E(cm⁻¹), where h is Planck's constant (6.62 x 10⁻³⁴Js) and c is the speed of light in a vacuum (3 x 10⁸ms⁻¹)
- 2. Explain the principle, construction and working of Mach-Zehnder interferometer.
- What is a four level solid state laser? Discuss the principle and operation of Nd:YAG Laser.

Course Outcome 3 (CO3):

- 1. A 10, 000 lb aircraft is descending on a cylindrical helix. The rate of descent is $z^{\cdot} = -10 ft/s$, the speed is v = 211 ft/s, and $\theta^{\cdot} = 3^{\circ} \approx 0.05 rad/s$. This is standard for gas turbine powered aircraft. Find out the force on the aircraft and the radius of curvature of the path
- 2. Derive Newton's second law of motion in spherical and cylindrical coordinate systems.
- 3. A particle attached to a string of length 2 m is given an initial velocity of 6 m/s. The string is attached to a peg and, as the particle rotates about the peg, the string winds around the peg. By conservation of angular momentum, find the length of string wound around the peg when the velocity of the particle is 20 m/s?

Course Outcome 4 (CO4):

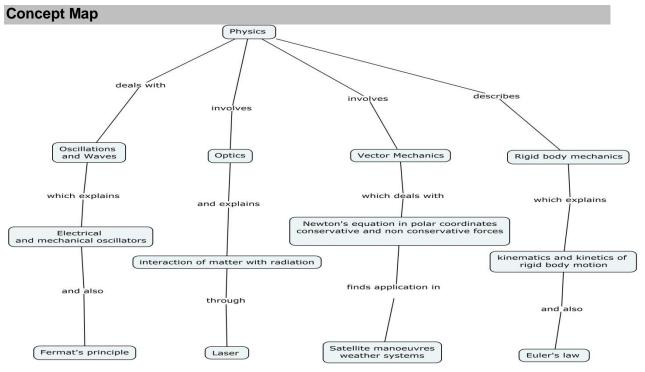
- Consider a situation where a cricket player (fielder) slides to a stop on level ground.
 Using energy considerations (in non conservative forces), calculate the distance the
 60 kg cricket player slides, given that his initial speed is 7 m/s and the force of friction
 against him is a constant 430 N.
- Compute the Coriolis and centripetal force per unit mass on a spacecraft in an 820 km circular polar orbit as it flies over the equator and the South pole.
- 3. Derive the equation of damped simple harmonic motion and hence deduce the variation of amplitude with time

Course Outcome 5 (CO5):

- A motor shaft attains a velocity of 1500 RPM in 3 seconds starting from rest.
 Assuming constant angular acceleration, find out the number of full revolution of the shaft during this period.
- 2. Derive Euler's equations of motion of a rigid body.
- 3. A cylinder of diameter 500 mm rolls down an inclined plane with uniform acceleration (of the center-of-mass) a = 0.1 m/s 2 . At an instant t_0 , the mass-center has speed v_0 = 0.5 m/s. (i) Find the angular speed ω and the angular acceleration ω at t_0 . (ii) How many revolutions does the cylinder make in the next 2 seconds?

Course Outcome 6 (CO6):

- 1. A solid right circular cone of base radius *r* and height *h* rolls on a flat surface without slipping. The centre of the circular base moves in a circular path around the z- axis (vertical axis passing through the tip of the cone) with a constant speed *v*. Determine the angular velocity and angular acceleration of the solid cone.
- 2. Derive an expression for angular velocity and its rate of change for three dimensional motion of a rigid body.
- 3. Discuss the conical motion of a rod with center of mass fixed.



Syllabus

Oscillations and Waves

Simple harmonic motion - Mechanical and Electrical simple harmonic oscillators - energy decay in a damped harmonic oscillator - Non-dispersive transverse and longitudinal waves in one dimension - Waves with dispersion - water waves - superposition of waves - wave groups and group velocity - Rayleigh criteria for limit of resolution and its applications to vision

Optics

Fermat's principle of stationary time - reflectance and transmittance - evanescent wave. Mach-Zehnder interferometer - Farunhofer diffraction from a single slit and a circular aperture - Einstein's theory of matter radiation interaction and A and B coefficients $-CO_2-Nd-YAG$ lasers - applications of lasers.

Vector Mechanics of Particles

Transformation of scalars and vectors under Rotation transformation - Forces in Nature - Newton's laws and its completeness in describing particle motion - Solving Newton's equations of motion in polar coordinates -Conservative and non-conservative forces - curl of a force field -Conservation of Angular Momentum - Energy equation and energy diagrams – Applications to Satellite manoeuvres - Non-inertial frames of reference - Centripetal and Coriolis accelerations – Applications to Weather systems and Foucault pendulum - Damped harmonic motion - Forced oscillations and resonance.

Planar Rigid Body Mechanics

Motion of a rigid body in the plane - Rotation in the plane - Kinematics in a coordinate system rotating and translating in the plane - Angular momentum about a point of a rigid body in planar motion - Euler's laws of motion - their independence from Newton's laws - Two-dimensional motion in terms of (a) angular velocity vector, and its rate of change - Three-dimensional motion of a rigid body wherein all points move in a coplanar manner: e.g. Rod executing conical motion with center of mass fixed -only need to show that this motion looks two-dimensional but is three-dimensional, and two dimensional formulation fails.

Text Book

- 1. Ian G.Main, Vibrations and waves in Physics -3rd edition, Cambridge University Press,1994.
- 2. M.K. Verma, Introduction to Mechanics, CRC Press, 2009.
- 3. JL Meriam and L.G. Kraige, Engineering Mechanics Dynamics 7th edition, Wiley, 2015.

Reference Books

- 1. M.K.Harbola, Engineering Mechanics-2nd edition, Cengage Learning,2012.
- 2. JL Synge & BA Griffiths, Principles of Mechanics, McGraw-Hill Book company Inc, 1949.
- 3. WT Thomson, Theory of Vibrations with Applications, -3rd edition, CBS Publishers, 2002.

Course Contents and Lecture Schedule

S No.	Topic	No. of Hours
1.	Oscillations & Waves	
1.1	Simple harmonic motion – Mechanical and Electrical simple harmonic oscillators.	2
1.2	Energy decay in a damped harmonic oscillator – Non-dispersive transverse and longitudinal waves in one dimension.	2
1.3	Waves with dispersion – water waves – superposition of waves – wave groups and group velocity.	1
1.4	Rayleigh criteria for limit of resolution and its applications to vision	1
2	Optics	
2.1	Fermat's principle of stationary time - reflectance and transmittance - evanescent wave. Mach-Zehnder interferometer.	2
2.2	Farunhofer diffraction from a single slit and a circular aperture.	1
2.3	Einstein's theory of matter radiation interaction and A and B coefficients .	1
2.4	CO ₂ Laser.	1
2.5	Nd-YAG lasers Applications of lasers.	1
3.	Vector Mechanics of Particles	
3.1	Transformation of scalars and vectors under Rotation transformation, Forces in Nature, Newton's laws and its completeness in describing particle motion	3
3.2	Solving Newton's equations of motion in polar coordinates, Conservative and non-conservative forces, curl of a force field, Conservation of Angular Momentum	3
3.3	Energy equation and energy diagrams, Applications to Satellite manoeuvres, Non-inertial frames of reference	2
3.4	Centripetal and Coriolis accelerations, Applications to Weather systems and Foucault pendulum	2
3.5	Damped harmonic motion, Forced oscillations and resonance	2
4	Planar Rigid Body Mechanics	

S No.	Topic	No. of Hours
4.1	Motion of a rigid body in the plane, Rotation in the plane, Kinematics in a coordinate system rotating and translating in the plane	3
4.2	Angular momentum about a point of a rigid body in planar motion, Euler's laws of motion, their independence from Newton's laws	3
4.3	Two-dimensional motion in terms of (a) angular velocity vector, and its rate of change	2
4.4	Three-dimensional motion of a rigid body wherein all points move in a coplanar manner	2
4.5	Rod executing conical motion with center of mass fixed -only need to show that this motion looks two-dimensional but is three-dimensional, and two dimensional formulation fails	2
	Total	36

Course Designers

Dr. M.Mahendran mmphy@tce.edu
 Dr. N. Sankara Subramanian nssphy@tce.edu
 Dr. R. Kodipandyan rkp@tce.edu
 Dr. A. Karuppasamy akphy@tce.edu

18PHB20	PHYSICS	Category	L	T	Р	Credit
TOFTIBZU	(Common to EEE and ECE)	BS	3	0	0	3

Preamble

The course work aims in imparting fundamental knowledge of oscillations and waves and electromagnetic theory which are essential in understanding and explaining engineering devices.

Prerequisite

Basic course (No prerequisite)

Course Outcomes

On the successful completion of the course, students will be able to

CO1	Solve for the solutions and describe the behavior of a damped	Apply
	harmonic oscillator and waves	
CO2	Explain the fundamentals of Laser, their unique properties, operations	Understand
	and applications	
CO3	Understand the fundamentals of electrostatics and Calculation of	Apply
	electric field and electrostatic potential for a charge distribution and to	
	deduce Laplace's and Poisson's equations	
CO4	Explain bound charges due to electric polarisation and estimation of	Understand
	vector potential through concepts of magneto statics.	
CO5	Describe and make calculations of plane electromagnetic waves in	Understand
	homogeneous media and derive Poynting theorem	
CO6	Learn the propagation of EM waves and its applications by solving	Apply
	physical problems and Energy and Momentum carried by	
	electromagnetic waves through linear media.	

Mapping with Programme Outcomes

COs	PO1	PO2	PO3	PO4	PO5	PO6	P07	PO8	PO9	PO10	PO11	PO12
CO1	S	М	L	L					L	L		
CO2	М	L	L	-					L	L		
CO3	S	М	L	L					L	L		
CO4	М	L	L	-					L	L		
CO5	М	L	L	-					L	L		
CO6	S	М	L	L					L	L		
a												

S- Strong; M-Medium; L-Low

Assessment Pattern

Bloom's Category	Contin Asses	nuous sment	Terminal Examination		
Category	1	2	3	Lxammation	
Remember	20	20	20	20	
Understand	30	30	30	30	
Apply	50	50	50	50	
Analyse	0	0	0	0	
Evaluate	0	0	0	0	
Create	0	0	0	0	

Course Level Assessment Questions

Course Outcome 1 (CO1):

- 1. Assuming a car is 900 kg and has a suspension system that has a force constant 6.5x10⁴ N/m. The car hits a bump and bounces with an amplitude of 0.100 m. What is its maximum vertical velocity if no damping occurs?
- 2. Establish the connection between quality factor, width of response and energy dissipation.
- 3. State the Rayleigh's criteria for limit of resolution.

Course Outcome 2 (CO2):

- 1. Differentiate between laser light and ordinary light.
- 2. Predict the working of the CO2 laser without Helium gas in the mixture.
- 3. Explain the construction and working of Nd-YAG Laser

Course Outcome 3 (CO3):

- 1. Discuss the Continuous charge distribution and the electric field produced by it.
- 2. Derive Laplace's and Poisson's equation
- 3. Deduce Gauss' law.

Course Outcome 4 (CO4):

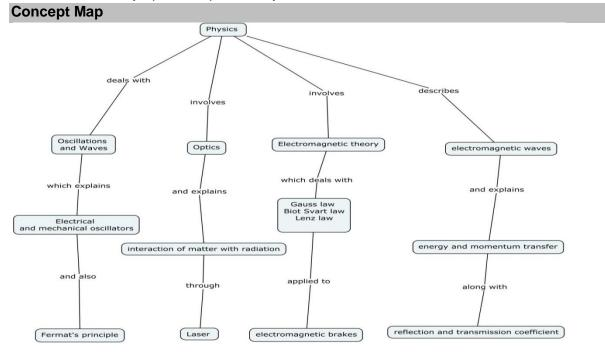
- 1. Summarize physical interpretation of bound charges
- 2. Define vector potential and give its significance.
- 3. Explain the magnetic field of a steady current and hence obtain Bio-Savart law.

Course Outcome 5 (CO5):

- 1. Derive and interpret Continuity equation for current densities.
- 2. Write and explain the importance of Poynting vector
- 3. Deduce Faraday's law of electromagnetic from the Maxwell's equation

Course Outcome 6 (CO6):

- 1. Discuss the propagation of EM waves through vacuum.
- 2. Define and obtain expressions for transmission and reflection coefficients
- 3. Find the reflection and transmission coefficients of an electric field wave travelling
- in wave and incident normally on a boundary between air and a dielectric having Permeability $\mu 0$ and permittivity 4.74.



Syllabus

Oscillations and Waves

(6 hours)

Simple harmonic motion - Mechanical and Electrical simple harmonic oscillators - energy decay in a damped harmonic oscillator - Non-dispersive transverse and longitudinal waves in one dimension - Waves with dispersion - water waves - superposition of waves - wave groups and group velocity - Rayleigh criteria for limit of resolution and its applications to vision

Optics (6 hours)

Fermat's principle of stationary time - reflectance and transmittance - evanescent wave. Mach-Zehnder interferometer - Fraunhofer diffraction from a single slit and a circular aperture - Einstein's theory of matter radiation interaction and A and B coefficients $-CO_2 - Nd-YAG$ lasers - applications of lasers.

Electromagnetic Theory

(12 hours)

Electrostatics: Introduction, Calculation of electric field and electrostatic potential for a charge distribution - Gauss' law, Divergence and curl of electrostatic field-; Laplace's and Poisson's equations for electrostatic potential. Faraday's cage and coffee-ring effect. Electrostatic field and potential of a dipole. Bound charges due to electric polarization; Electric displacement; Solving simple electrostatics problems in presence of dielectrics.

Magnetostatics: Bio-Savart law, Divergence and curl of static magnetic field; vector potential and calculating it for a given magnetic field using Stokes' theorem - Lenz's law; Electromagnetic breaking (qualitative only)

Electromagnetic waves

(12 hours)

Continuity equation for current densities- Modifying equation for the curl of magnetic field – Energy in an electromagnetic field - Flow of energy and Poynting vector - Maxwell's equations- The wave equation- Plane electromagnetic waves in Vacuum – their transverse nature and Polarization- Relation between electric and magnetic fields of an electromagnetic wave - Energy and Momentum carried by electromagnetic waves, Propagation through linear media- Reflection and Transmission coefficients, problems

Text Book

- 1. David J. Griffiths, Introduction to Electrodynamics, Prentice Hall, Second Indian edition,1981.
- 2. Paul Lorrain, Dale R. Corson, Francois Lorrain, Electromagnetic Fields and Waves, 3rd Edition, W.H. Freeman, 1990.

Reference

- 1. Halliday Resnick Krane, Physics Volume 2, Fifth edition, Wiley Publications, 2002.
- 2. W. Saslow, Electricity, Magnetism and light, Academic press 2005.

Course Contents and Lecture Schedule

S No.	Topic	No. of Hours
1.	Oscillations & Waves	
1.1	Simple harmonic motion – Mechanical and Electrical simple harmonic oscillators.	2
1.2	Energy decay in a damped harmonic oscillator – Non-dispersive transverse and longitudinal waves in one dimension.	2
1.3	Waves with dispersion – water waves – superposition of waves – wave groups and group velocity.	1

S No.	Торіс	No. of Hours
1.4	Rayleigh criteria for limit of resolution and its applications to vision	1
2	Optics	
2.1	Fermat's principle of stationary time - reflectance and transmittance - evanescent wave. Mach-Zehnder interferometer.	2
2.2	Fraunhofer diffraction from a single slit and a circular aperture.	1
2.3	Einstein's theory of matter radiation interaction and A and B coefficients	1
2.4	CO ₂ Laser	1
2.5	Nd-YAG lasers Applications of lasers.	1
3	Electromagnetic Theory	
3.1	Electrostatics: Introduction, Calculation of electric field and electrostatic potential for a charge distribution - Gauss' law,	2
3.2	Divergence and curl of electrostatic field-; Laplace's and Poisson's equations for electrostatic potential.	2
3.3	Faraday's cage and coffee-ring effect. Electrostatic field and potential of a dipole.	2
3.4	Bound charges due to electric polarization; Electric displacement; Solving simple electrostatics problems in presence of dielectrics. Magnetostatics: Bio-Savart law,	3
3.5	Divergence and curl of static magnetic field; vector potential and calculating it for a given magnetic field using Stokes' theorem. Lenz's law; Electromagnetic breaking (qualitative only)	3
4	Electromagnetic waves	
4.1	Continuity equation for current densities- Modifying equation for the curl of magnetic field –	2
4.2	Energy in an electromagnetic field - Flow of energy and Poynting vector - Maxwell's equations- The wave equation-	3
4.3	Plane electromagnetic waves in Vacuum– their transverse nature and Polarization	2
4.4	Relation between electric and magnetic fields of an electromagnetic wave	2
4.5	Energy and Momentum carried by electromagnetic waves, Propagation through linear media- Reflection and Transmission coefficients, problems.	3
	Total	36

Course Designers

Dr.S.Rajathi srphy@tce.edu
 Dr. V.Gayathri vgphy@tce.edu
 Dr.M.Senthamizh selvi mssphy@tce.edu
 Dr. A.L.Subramaniyan alsphy@tce.edu

18PHC20	PHYSICS	Category	L	T	Р	Credit
	(Common to CSE and IT)	BS	3	0	0	3

Preamble

The course work aims in imparting fundamental knowledge of oscillations and waves and optics and quantum mechanics which are essential in understanding and explaining engineering devices.

Prerequisite

Basic course (No prerequisite)

Course Outcomes

On the successful completion of the course, students will be able to

CO1	Solve for the solutions and describe the behavior of a damped harmonic oscillator and waves	Apply
CO2	Explain the the fundamentals of Laser, their unique properties, operations and applications	Understand
CO3	Explain the basic principles of Quantum mechanic	Understand
CO4	Use the principles of quantum mechanics to calculate observables on known wave functions	Apply
CO5	Solve Schrodinger equation for simple potentials ,scattering and related phenomena	Understand
CO6	identify and relate the eigenvalue problems for energy, momentum, angular momentum and explain the idea of spin	Apply

Mapping with Programme Outcomes

COs	PO1	PO2	PO3	PO4	PO5	PO6	P07	PO8	PO9	PO10	PO11	PO12
CO1	S	М	L	L					L	L		
CO2	М	L	L	-					L	L		
CO3	М	L	L	-					L	L		
CO4	S	М	L	L					L	L		
CO5	М	L	L	-					L	L		
CO6	S	М	Ĺ	Ĺ					Ĺ	Ĺ		

S- Strong; M-Medium; L-Low

Assessment Pattern

Bloom's Category	Continuous	Assessment	Terminal Examination			
Bloom's Category	1	2 3		Terminal Examination		
Remember	20	20	20	20		
Understand	30	30	30	30		
Apply	50	50	50	50		
Analyse	0	0	0	0		
Evaluate	0	0	0	0		
Create	0	0	0	0		

Course Level Assessment Questions

Course Outcome 1 (CO1)

- 1. Assuming a car is 900 kg and has a suspension system that has a force constant 6.5x10⁴ N/m. The car hits a bump and bounces with an amplitude of 0.100 m. What is its maximum vertical velocity if no damping occurs.
- 2. Establish the connection between quality factor ,width of response and energy dissipation .
- 3. State the rayleighs criteria for limit of resolution.

Course Outcome 2 (CO2)

- 1. Find the ratio of population of two energy states in a Laser the transition between which is responsible for the emission of photons of wavelength6893A at a temperature of 300K.Comment on the type of emission based on the ration of population.
- 2. Analyse the role of mixture of gases for a CO₂ laser and predict the working of the laser without Helium gas in the mixture.
- 3. Differentiate between CO₂ laser and NdYAG Laser with respect to their construction and energy level diagram.

Course Outcome 3 (CO3)

- 1. List the properties of wave function.
- 2. Set up the time independent Schrodinger wave equation and explain the eigen functions and eigen values.
- 3. Describe an experiment to verify the uncertainity principle.

Course Outcome 4 (CO4)

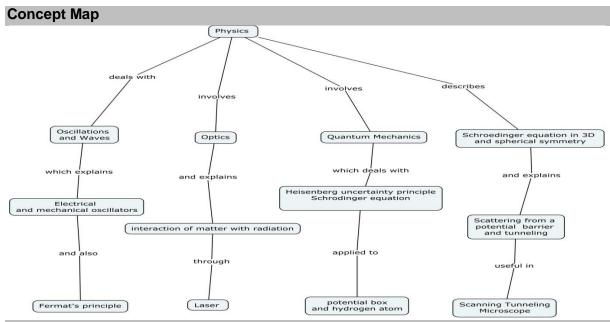
- 1. Calculate the expectation value of the position of a particle trapped in a box of length 10A° wide.
- 2 Compute the smallest possible uncertainity in position of an electron moving with a velocity of 3x10⁷ m.
- 3 An electron is constrained to a one dimensional box of side 1nm.Calculate the first four eigen values in electron volt.

Course Outcome 5 (CO5)

- 1. Assuming the time independent Scrodinger wave equation ,discuss the solution for a particle in a three dimensional potential well of infinite height.
- 2. Discuss the barier tunnelling phenomenon for a rectangular finite potential barrier of height V_{\circ}
- 3. State the principle of STM and describe its working.

Course Outcome 6 (CO6)

- 1. Identify the degeneracies in hydrogen atom energy level based on the principle of quantum numbers.
- 2. Ilustrate the vector model of orbital angular momentum
- 3. Given $\psi(x) = A\sin(kx)$. Find the eigenvalues of the operator $O = \frac{\partial^2}{\partial x^2}$. Identify whether $\frac{\partial}{\partial x}$ is an eigen operator



Syllabus

Oscillations and Waves: Simple harmonic motion - Mechanical and Electrical simple harmonic oscillators - energy decay in a damped harmonic oscillator - Non-dispersive transverse and longitudinal waves in one dimension - Waves with dispersion - water waves - superposition of waves - wave groups and group velocity - Rayleigh criteria for limit of resolution and its applications to vision

Optics: Fermat's principle of stationary time - reflectance and transmittance - evanescent wave. Mach-Zehnder interferometer - Farunhofer diffraction from a single slit and a circular aperture - Einstein's theory of matter radiation interaction and A and B coefficients $-CO_2 - Nd-YAG$ lasers - applications of lasers.

Introduction to Quantum mechanics

Wave nature of Particles, Time-dependent and time independent Schrodinger equation for wavefunction, Born interpretation, probability current, Expectation values, Free-particle wavefunction and wave-packets, Uncertainty principle – Derivation & Experiment. Solution of stationary-state Schrodinger equation for one dimensional problems– particle in a box, square-well potential, linear harmonic oscillator.

Applying the Schrodinger equation

Numerical solution of stationary-state - Schrodinger equation for three dimensional problems for different potentials and related examples - Angular momentum operator - Hydrogen atom ground-state, orbitals - interaction with magnetic field, spin. Scattering from a potential barrier and tunneling; related examples like alpha-decay, field ionization Schrodinger equation for spherically symmetric potentials and scanning tunneling microscope.

Text Book

- 1. Ian G. Main, Vibrations and waves in Physics -3rd edition, Cambridge University press, ,1994.
- 2. David .J. Griifiths, Introduction to quantum mechanics -2 nd edition , Cambridge University press.,2017.

Reference

 http://nptel.ac.in/courses/115106066/Quantum mechanics Prof. S. LakshmiBala,IIT Madras.

- 2. http://nptel.ac.in/courses/115101010/ Quantum mechanics Prof. S. H.Patil ,IIT Bombay.
- 3. .http://nptel.ac.in/courses/115104096/ Introduction to quantum mechanics,Prof Manoj K.Harbola,IIT Kanpur

Course Contents and Lecture Schedule

Course Contents and Lecture Schedule							
S No.	Торіс	No. of Hours					
1.	Oscillations & Waves	nours					
1.1	Simple harmonic motion – Mechanical and Electrical simple harmonic	2					
1.1	oscillators.						
1.2	Energy decay in a damped harmonic oscillator – Non-dispersive transverse	2					
1.2	and longitudinal waves in one dimension.	_					
1.3	Waves with dispersion – water waves – superposition of waves – wave	1					
1.0	groups and group velocity.	'					
1.4	Rayleigh criteria for limit of resolution and its applications to vision	1					
2	Optics						
2.1	Fermat's principle of stationary time - reflectance and transmittance -	2					
	evanescent wave. Mach-Zehnder interferometer.	_					
2.2	Farunhofer diffraction from a single slit and a circular aperture .	1					
2.3	Einstein's theory of matter radiation interaction and A and B coefficients .	1					
2.4	CO ₂ Laser.	1					
2.5	Nd-YAG lasers -Applications of lasers.	1					
3	Introduction to Quantum mechanics						
3.1	Wave nature of Particles, Time-dependent and time independent	3					
	Schrodinger equation for wavefunction.						
3.2	Born interpretation, probability current, Expectation values.	3					
3.3	Free-particle wavefunction and wave-packets, Uncertainty principle -	3					
	Derivation & Experiment.						
3.4	Schrodinger equation for one dimensional problems- particle in a box,	3					
	square-well potential, linear harmonic oscillator.						
4	Applying the Schrodinger equation						
4.1	Numerical solution of stationary-state	1					
4.2	Schrodinger equation for one dimensional problems for different potentials	3					
	and related examples.						
4.3	Angular momentum operator, Hydrogen atom ground-state,	3					
	orbitals.inetraction with magnetic field ,spin						
4.4	Scattering from a potential barrier and 22unnelling; related examples like	3					
	alpha-decay, field ionization						
4.5	Schrodinger equation for spherically symmetric potentials	1					
4.6	scanning tunneling microscope.	1					
	Total	36					

Course Designers

Dr. M.Mahendran
 Prof. V.Veeraganesh
 Dr. A.L.Subramaniyan

mmphy@tce.edu
vvgphy@tce.edu
alsphy@tce.edu

4. Dr.T.Manichandran stmanichandran@tce.edu

18CHA30

CHEMISTRY (COMMON TO CIVIL, MECHANICAL AND MECHATRONICS)

Category	L	T	P	Credit
BS	3	0	0	3

Preamble

The objective of this course is to bestow a better understanding of basic concepts of chemistry and its applications on Civil, Mechanical and Mechatronics domain. It also imparts knowledge on properties of water and its treatment methods, spectroscopic techniques for material characterization, corrosion and protection of metals. This course also highlights preparation, properties and applications of polymer and composite materials. It also gives basic idea about adhesives and lubricants and their mechanisms.

Prerequisite

Nil

Course Outcomes

On the successful completion of the course, students will be able to

CO1	Identify the properties of water and its treatment methods	Understand
CO2	Summarize the Principles and Instrumentations of Spectroscopic	Understand
	techniques	
CO3	Select the appropriate spectroscopic techniques for characterization of	Apply
	materials	
CO4	Adapt the customized corrosion control methods	Apply
CO5	Dramatize the preparation, properties and applications of Engineering	Understand
	materials	
CO6	Describe the mechanism of adhesion and lubrication	Understand

Mapping with Programme Outcomes

COs	PO1	PO2	PO3	PO4	PO5	P06	P07	PO8	PO9	PO10	PO11	PO12
1.	М	-	-	-	-	-	-	-	-	-	М	-
2.	М	L	L	-	-	-	-	-	-	-	-	-
CO3.	S	S	М	М	-	-	-	-	-	-	-	-
CO4.	S	S	М	М	-	-	L	-	-	-	L	-
CO5.	М	М	М	-	-	-	L	-	-	-	-	-
CO6.	М	-	L	-	-	-	-	-	-	-	-	-
S- Stron	S- Strong; M-Medium; L-Low											

Assessment Pattern

Bloom's Category		ontinuo ssment	Terminal Examination	
Category	1	2	3	Examination
Remember	20	20	20	20
Understand	40	40	40	40
Apply	40	40	40	40
Analyze	ı	ı	-	-
Evaluate	ı	ı	-	-
Create	-	-	-	-

Course Level Assessment Questions

Course Outcome 1 (CO1):

- 1. Distinguish between scale and sludge.
- 2. 100 ml of given water sample consumed 48 ml of EDTA during titration using EBT indicator. 35 ml of same EDTA consumed by 100 ml of standard hard water containing 1 mg of pure CaCO₃ per ml. Calculate the permanent, temporary and total hardness of given water sample in CaCO₃ equivalents.
- 3. Outline the steps involved in the waste water treatment process.

Course Outcome 2 (CO2):

- 1. State Beer-Lambert law.
- 2. Write the selection rule in absorption spectroscopy.
- 3. Explain the procedure involved in finding the metals present in an alloy sample using ICP-OES.

Course Outcome 3 (CO3):

 Compare the stretching frequencies of carbonyl functional groups in the following compounds

2. Following Woodward-Fiesher- scott rules, it has been observed that the following compounds have absorption maximum at (i) 225 nm, (ii) 220 (iii) 230. Explain which is which.

3. Describe the function of different magnets available to generate magnetic field in MRI scanner.

Course Outcome 4 (CO4)

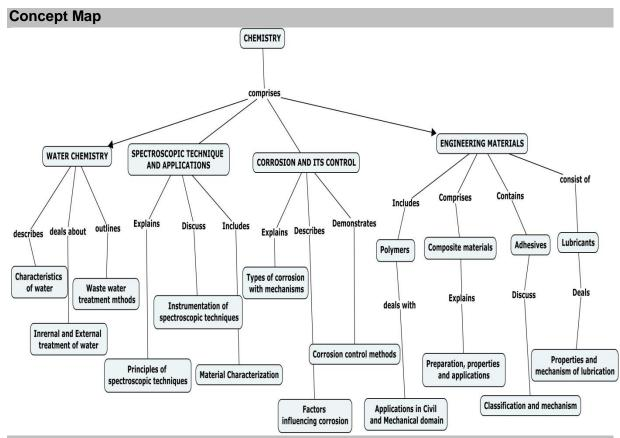
- 4. Illustrate the different forms of corrosion with appropriate mechanism
- 5. Dramatize suitable methods to prevent corrosion of iron bar used in construction.
- 6. Discuss in detail about the constituents and functions of paint.

Course Outcome 5 (CO5)

- 1. Explain the application of composite materials in automobile engineering.
- 2. Demonstrate the applications of polymer in the enhancement of concrete properties.
- 3. Summarize the properties and application of reinforced composite materials.

Course Outcome 6 (CO6)

- 1. List the types of lubricant materials.
- 2. Identify the factors which influence the action of adhesive.
- 3. Discuss the mechanism of lubrication.



Syllabus

Water Chemistry: Water- sources-Hardness of water-types-Estimation of hardness of water by EDTA method. Disadvantages of hardwater -Boiler troubles- scale & sludge. Internal treatment methods. External treatment methods- zeolite, ion exchange. Desalination process- reverse osmosis, electrodialysis, multi stage flash distillation. Waste water treatment processes.

Spectroscopic technique and applications-Principles of spectroscopy and selection rules-Electronic spectroscopy, Fluorescence- applications in medicine. Vibrational and rotational spectroscopy of diatomic molecules- Applications. Nuclear magnetic resonance and magnetic resonance imaging. Atomic Absorption Spectroscopy and Inductively Coupled Plasma-Optical Emission Spectroscopy- Principle, instrumentation and applications.

Corrosion and its prevention-Corrosion- causes- factors- types- chemical, electrochemical corrosion (galvanic, differential aeration), Corrosion of concrete in various environments. Corrosion of reinforcing steel. Rate of corrosion. Corrosion control - material selection and design aspects - electrochemical protection – sacrificial anode method and impressed current cathodic method. Coatings – Metallic – Chromate conversion coating, electroplating – precious metal coating. Paints- constituents and function.

Engineering materials – Polymers - Introduction-classification-properties –applications in construction and manufacturing processes. Composite Materials: Introduction-Classification – Preparation, properties and applications. Fiber-Reinforced Composites-preparation, properties and applications..Adhesives- Introduction-classification-fundamental aspects – mechanism of adhesion- factors influencing adhesive action. Lubricants-introduction-classification-properties-functions-mechanism of lubrication.

Text Book

1. P.C. Jain and Monica Jain, A Textbook of Engineering Chemistry, DhanpatRai publications, New Delhi, 16th edition, 2015.

2. C. N. Banwelland E.M. McCash, "Fundamentals of Molecular Spectroscopy", Tata McGraw-Hill (India), 5th Edition, 2013.

Reference Books

- 1. S.S. Dara and S.S.Umare, "A Textbook of Engineering Chemistry", S.Chand & Company, 12th Edition, Reprint, 2013.
- 2. Shashi Chawla, " A text book of Engineering Chemistry", Dhanpat Rai & Co.(pvt) ltd, 3rd edition, reprint 2011.

Course Contents and Lecture Schedule

S. No.	Topic	No. of hours
1.0	Water Chemistry	
1.1	Introduction -Water- sources-Hardness of water-types	1
1.2	Estimation of hardness of water by EDTA method	2
1.3	Disadvantages of hard water -Boiler troubles- scale & sludge.	1
1.4	Internal treatment methods	1
1.5	External treatment methods- zeolite, ion exchange	1
1.6	Desalination process- reverse osmosis, electrodialysis, multi stage flash distillation	1
1.7	Waste water treatment processes	2
2.0	Spectroscopic technique and applications	
2.1	Introduction	1
2.2	Principles of spectroscopy and selection rules	1
2.3	Electronic spectroscopy, Fluorescence- applications in medicine.	1
2.4	Vibrational and rotational spectroscopy of diatomic molecules- Applications	2
2.5	Nuclear magnetic resonance and magnetic resonance imaging	2
	Atomic Absorption Spectroscopy and Inductively Coupled Plasma-	_
2.6	Optical Emission Spectroscopy- Principle, instrumentation and applications.	2
3.0	Corrosion and its prevention	
3.1	Corrosion- causes- factors-	1
3.2	types- chemical, electrochemical corrosion (galvanic, differential	2
	aeration), Corrosion of concrete in various environments	
3.3	Corrosion of reinforcing steel. Rate of corrosion	1
3.4	Corrosion control - material selection and design aspects	1
3.5	electrochemical protection – sacrificial anode method and impressed current cathodic method	1
3.6	Coatings – Metallic - Chromate conversion coating, electroplating – precious metal coating.	2
3.7	Paints- constituents and function.	1
4.0	Engineering materials	
4.1	Polymers - Introduction-classification-properties	1
4.2	Applications in construction and mechanical domains	1
4.3	Composite Materials: Introduction-Classification – Preparation,	1
	properties and applications of Polymer Matrix Composites,	
4.4	Metal Matrix Composites, Ceramic Matrix Composites Carbon-Carbon	2

S. No.	Торіс						
	Composites						
	Fiber-Reinforced Composites- Glass, Silica, Kevlar, carbon, boron,	2					
4.5	silicon carbide, and boron carbide fibers and nature-made composites,						
	and applications.						
4.6	Adhesives- Introduction-classification-fundamental aspects –	1					
4.0	mechanism of adhesion- factors influencing adhesive action						
4.7	Lubricants-introduction-classification-properties-functions-mechanism of	1					
4.7	lubrication.						
	Total	36					

Course Designers:

1.	Dr. M.Kottaisamy	hodchem@tce.edu
2	Dr.(Mrs).K.Radha	krchem@tce.edu
2.	Dr.S.Rajkumar	rajkumarsubramanium@tce.edu
3.	Dr.M.Velayudham	mvchem@tce.edu

	CHEMISTRY	Category	L	T	Р	Credit
18CHB30	(Common to EEE and ECE)	BS	3	0	0	3

Preamble

This course work aims in imparting fundamental knowledge of materials and their applications in electrical, electronics and communication engineering. This course provides exposure to the students regarding the characterization of materials by spectroscopic methods. This course also deals with the selection of materials based on their properties for application in energy storage, energy conversion and electronic devices. It also extends the importance of water and gives better understanding of Water treatment processes.

Prerequisite

NIL

Course Outcomes

On the successful completion of the course, students will be able to

CO1.	Identify the properties of water and its treatment methods	Understand
CO2.	Summarize the Principles and Instrumentations of Spectroscopic	Understand
	Techniques	
CO3.	Select the appropriate spectroscopic techniques for characteristics of	Apply
	materials	
CO4.	Outline the importance of industrial electrochemical processes and	Understand
	protective coating	
CO5.	Indicate the materials best suited for the construction of energy	Apply
	storage devices for different applications	
CO6.	Identify the implications of material properties in the performance of	Apply
	electronic devices.	

Mapping with Programme Outcomes

COs	PO1	PO2	PO3	PO4	PO5	P06	P07	PO8	PO9	PO10	PO11	PO12
CO1	М	М	L	-	-	-	-	-	-	-	-	L
CO2	M	М	L	-	-	-	-	-	-	-	-	-
CO3	S	S	L	-	-	-	-	-	-	-	-	-
CO4	M	М	М	М	-	-	L	-	-	-	-	L
CO5.	S	S	М	М	-	-	M	-	-	-	-	L
CO6	S	S	М	М	-	-	М	-	-	-	-	L
S- Stron	S- Strong; M-Medium; L-Low											

Assessment Pattern

Bloom's Category		ontinuo ssment	Terminal Examination	
Category	1	2	3	
Remember	20	20	20	20
Understand	30	30	30	30
Apply	50	50	50	50
Analyze	_	_	_	_
Evaluate	_	_	_	_
Create	_	_	_	_

Course Level Assessment Questions

Course Outcome 1 (CO1):

- 1. Distinguish between scale and sludge.
- 2. 100 ml of given water sample consumed 48 ml of EDTA during titration using EBT indicator. 35 ml of same EDTA consumed by 100 ml of standard hard water containing 1 mg of pure CaCO₃ per ml. Calculate the permanent, temporary and total hardness of given water samples in CaCO₃ equivalents.
- 3. Outline the steps involved in the waste water treatment process.

Course Outcome 2 (CO2):

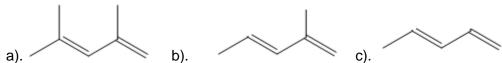
- 4. State Beer-Lambert law.
- 5. Write the selection rule in absorption spectroscopy.
- 6. Explain the procedure involved in finding the metals present in an alloy sample using ICP-OES.

Course Outcome 3 (CO3):

 Compare the stretching frequencies of carbonyl functional groups in the following compounds



2. Following Woodward-Fiesher- scott rules, it has been observed that the following compounds have absorption maximum at (i) 225 nm, (ii) 220 (iii) 230. Explain which is which.



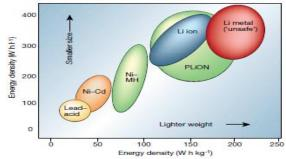
3. Describe the function of different magnets available to generate magnetic field in MRI scanner.

Course Outcome 4 (CO4)

- 1. Explain the drawbacks of gold electroplating.
- 2. Name the different types of electrolyte used in platinum electroplating.
- **3.** Write the equations for hydrogen generation by electrolysis process under acidic and alkaline conditions.

Course Outcome 5 (CO5)

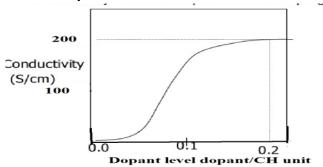
- **1.** Illustrate the working principle, charging and discharging reactions in Lead acid battery.
- 2. With the help of comparative chart of different battery types, justify the reason for considering Lithium ion batteries as future power source.



3. Illustrate H₂-O₂ fuel cell construction and explain associated electrochemical reactions.

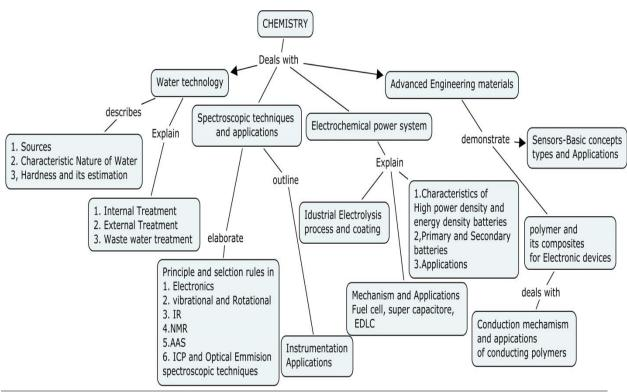
Course Outcome 6 (CO6)

- 1. Explain the conduction mechanism of polyaniline as a host for enzyme in biosensor.
- 2. In the following profile, identify the reason why the conductivity of polymer has been increased with dopant level.



3. Identify the suitable bio sensing materials for the detection of glucose in human blood serum.

Concept Map



Syllabus

Water Chemistry: Water- sources-Hardness of water-types-Estimation of hardness of water by EDTA method. Disadvantages of hardwater -Boiler troubles- scale & sludge.Internal treatment methods. External treatment methods- zeolite, ion exchange. Desalination process- reverse osmosis, electrodialysis, multi stage flash distillation. Waste water treatment processes.

Spectroscopic technique and applications -Principles of spectroscopy and selection rules- Electronic spectroscopy, Fluorescence- applications in medicine. Vibrational and

rotational spectroscopy of diatomic molecules- Applications. Nuclear magnetic resonance and magnetic resonance imaging. Atomic Absorption Spectroscopy and Inductively Coupled Plasma-Optical Emission Spectroscopy- Principle, instrumentation and applications.

Electrochemical power system-Electrochemistry-Basics - Industrial electrolytic process - Water electrolysis - Hydrogen generator-Decorative and functional coating- Value added coatings and Electroless process of making printed circuit board- Materials for Energy storage: Batteries - High energy density and Power density batteries - Operational characteristics - Primary and Secondary batteries- Fuel cells - Basic concept and types - Advantages and Disadvantages of fuel cell-Hydrogen Economy-Hydrogen storage- Super capacitors.

Advanced Engineering materials: Polymers and its composites for Electronic devices

- Dielectric, mechanical and electrical properties-chemical methods for tailoring the properties- -Conducting polymers – principle and preparation method-conduction mechanism—application of polymer and its composites in communication and electronic devices Frequency selective surfaces-Sensing properties of materials-concept-Applications

Text Book

- 1. P.C. Jain and Monica Jain, A Textbook of Engineering Chemistry, DhanpatRai publications, New Delhi, 16th edition, 2015.
- 2. C. N. Banwell and E.M. McCash, Fundamentals of Molecular Spectroscopy, TataMcGraw-Hill (India), 5th Edition, 2013.

Reference Books

- 1. A.J. Bard and L.R. Faulkner, Electrochemical Methods, Fundamentals and Application. Wiley,2001
- 2. 2.Y.R.Sharma, Elementary Organic Spectroscopy, S. Chand, 2007.
- 3. 3.ShashiChawla, A text book of Engineering Chemistry, Dhanpat Rai& Co.(pvt) Ltd, 3rd Edition, reprint 2013

Course Contents and Lecture Schedule

S.No	Торіс	No. of Hours
1.0	Water Chemistry	<u> </u>
1.1	Introduction -Water- sources-Hardness of water-types	1
1.2	Estimation of hardness of water by EDTA method	2
1.3	Disadvantages of hard water -Boiler troubles- scale & sludge.	1
1.4	Internal treatment methods	1
1.5	External treatment methods- zeolite, ion exchange	1
1.6	Desalination process- reverse osmosis, electrodialysis, multi stage flash distillation	1
1.7	Waste water treatment processes	2
2.0	Spectroscopic technique and applications	· I
2.1	Introduction	1
2.2	Principles of spectroscopy and selection rules	1
2.3	Electronic spectroscopy, Fluorescence- applications in medicine.	1
2.4	Vibrational and rotational spectroscopy of diatomic molecules- Applications	2
2.5	Nuclear magnetic resonance and magnetic resonance imaging	2
2.6	Atomic Absorption Spectroscopy and Inductively Coupled Plasma-Optical Emission Spectroscopy- Principle, instrumentation and applications.	2
3.0	Electrochemical power system	

S.No	Торіс	No. of Hours
3.1	Industrial electrolytic process – Water electrolysis – Hydrogen generator- Decorative and functional coating-Electroplating Protective coating (Zn and Ni);	2
3.2	Value added coatings (Au, Pt).and Electroless process of making printed circuit board	1
3.3	High energy density and Power density batteries-Operational characteristics – Primary (Zn/MnO ₂ or Zn/Ag ₂ O) and Secondary batteries (Pb- acid and Lithium ion/polymer batteries)	2
3.4	Fuel cells – Basic concept and types Proton exchange membrane FC-Methanol FC-solid oxide FC- (principle only)	2
3.5	Advantages and Disadvantages of fuel cell-Hydrogen Economy-Hydrogen storage- Super capacitors – EDLC and Hybrid type (principle only)	2
4.0	Advanced Engineering materials	
4.1	Dielectric, mechanical and electrical properties-chemical methods for tailoring the properties-Doping-Functionalization-core/shell nanostructure	2
4.2	Conducting polymers – principle and preparation method-conduction mechanism-(conjugated polymers- conjugated doped polymers)	2
4.3	application of polymer and its composites in sensors, light emitting diodes. telecommunications, power transmissions	2
4.4	antistatic coatings, conducting adhesives, artificial nerves - EMI shielding, Frequency selective surfaces	1
4.5	Sensing properties of materials-concept-Applications- Electronic sensors in Environmental monitoring process	2
	Total	36

Course Designers:

Dr.M.Kottaisamy hodchem@tce.edu 1. shanmugapriya@tce.edu 2. Dr..J.Shanmugapriya

Dr.S.Balaji Sbalaji@tce.edu 3.

CHEMISTRY (Common to CSE and IT)

Category	L	T	Р	Credit
BS	3	0	0	3

Preamble

The objective of this course is to bestow the better understanding of basic concepts of chemistry and its applications in Computer Science and Engineering and Information Technology. This course provides exposure on corrosion and its protection in computer components. It also imparts knowledge on properties and application of nano-materials in data storage devices. Besides, it highlights properties of water and its treatment methods, spectroscopic techniques for material characterization, properties and applications of polymers.

Prerequisite

NIL

Course Outcomes

On the successful completion of the course, students will be able to

CO 1.	Identify the properties of water and its treatment methods	Understand
CO 2.	Summarize the principles and instrumentations of spectroscopic	Understand
	techniques	
CO 3.	Select the appropriate spectroscopic techniques for characteristics of	Apply
	materials	
CO 4.	Adapt the suitable corrosion control methods	Apply
CO 5.	Describe the preparation, properties and applications of polymers	Understand
	and nanomaterials.	
CO 6.	Discuss the significance of nanomaterials in computer peripherals	Understand
	and data storage devices	

Mapping with Programme Outcomes

		_										
COs	PO1	PO2	PO3	PO4	PO5	P06	P07	PO8	PO9	PO10	PO11	PO12
CO1	М	-	-	-	-	-	-	-	-	-	L	-
CO2	М	L	L	-	-	-	-	-	-	-	-	-
CO3.	S	S	М	М	-	-	-	-	-	-	-	-
CO4.	S	S	М	М	-	-	L	-	-	-	L	-
CO5.	М	М	М	М	-	-	L	-	-	-	-	-
CO6.	М	М	М	М	L	-	М	-	-	-	-	-
C C+===	O. Otraca and M. Marakharan, I. Lange											

S- Strong; M-Medium; L-Low

Assessment Pattern

Bloom's Category		ontinuo ssment	Terminal Examination		
Category	1	2	3	Lxammation	
Remember	20	20	20	20	
Understand	40	40	40	40	
Apply	40	40	40	40	
Analyze	-	-	-	-	
Evaluate	-	-	-	-	
Create	-	-	-	-	

Course Level Assessment Questions

Course Outcome 1 (CO1):

- 7. Distinguish between scale and sludge.
- 8. 100 ml of given water sample consumed 48 ml of EDTA during titration using EBT indicator. 35 ml of same EDTA consumed by 100 ml of standard hard water containing 1 mg of pure CaCO₃ per ml. Calculate the permanent, temporary and total hardness of given water samples in CaCO₃ equivalents.
- 9. Outline the steps involved in the waste water treatment process.

Course Outcome 2 (CO2):

- 10. State Beer-Lambert law.
- 11. Write the selection rule in absorption spectroscopy.
- 12. Explain the procedure involved in finding the metals present in an alloy sample using ICP-OES.

Course Outcome 3 (CO3):

4. Compare the stretching frequencies of carbonyl functional groups in the following compounds

5. Following Woodward-Fiesher- scott rules, it has been observed that the following compounds have absorption maximum at (i) 225 nm, (ii) 220 (iii) 230. Explain which is which.

6. Describe the function of different magnets available to generate magnetic field in MRI scanner.

Course Outcome 4 (CO4):

- 13. Linear polarisation of steel specimen (0.1 x 0.1 cm²) kept in 4% aqueous NaCl solution is studied. It gives corrosion current $I_{corr} = 50 \,\mu\text{A/cm}^2$. Equivalent weight and density of steel are 55.85 g/mol and 8.05 g/ cm³ respectively. Calculate the rate of corrosion of steel in mm/year.
- 14. Demonstrate causes and control measures of corrosion in computer peripherals and electronic devices.
- 15. Explain the factors influencing rate of corrosion.

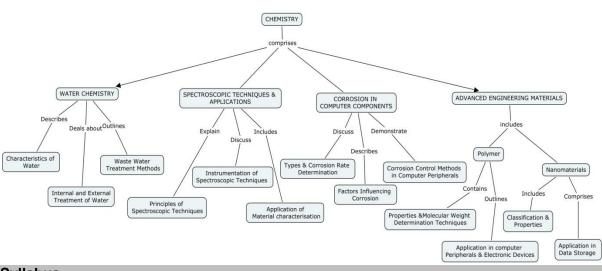
Course Outcome 5 (CO5):

- 1. Demonstrate the mechanism of conducting polymer of poly acetylene.
- 2. Explain the application of polymer material application in display devices.
- 3. Compare OLED vs LCD in display properties.

. Course Outcome 6 (CO6):

- 1. Recall the classification of nanomaterials
- 2. Explain size dependent properties on nanomaterials
- 3. Describe the role of nanomaterials in data storage devices.

Concept Map



Syllabus

Water Chemistry:

Water- sources-Hardness of water-types-Estimation of hardness of water by EDTA method. Disadvantages of hardwater -Boiler troubles- scale & sludge. Internal treatment methods. External treatment methods- zeolite, ion exchange. Desalination process- reverses osmosis, electrodialysis, multi stage flash distillation. Waste water treatment processes.

Spectroscopic technique and applications:

Principles of spectroscopy and selection rules- Electronic spectroscopy, Fluorescence-applications in medicine. Vibrational and rotational spectroscopy of diatomic molecules-Applications. Nuclear magnetic resonance and magnetic resonance imaging. Atomic Absorption Spectroscopy and Inductively Coupled Plasma-Optical Emission Spectroscopy-Principle, instrumentation and applications.

Corrosion in computer components:

Introduction -types of corrosion-electrochemical analysis- Polarization and Impedance - Rate of corrosion determination- influencing factors in corrosion- corrosion in computer peripherals, electronic devices -control measures- self protecting corrosion products –Pilling Bed worth rule- precious metal coating and impact-salt spray- electroless plating-Printed Circuit Board (PCB) manufacturing.

Advanced Engineering Materials:

Polymers – introduction – structure- property relationship of polymer -conducting polymers – properties and applications in biosensors, organic light emitting diodes. Polymers in telecommunications, power transmission and liquid crystalline display devices. Polymer composite – classification and applications in computer components.

Nanomaterials: Difference between nano and bulk materials- classifications-size dependent properties. Data storage materials – properties and applications.

Text Book

- 1. P.C. Jain and Monica Jain, A Textbook of Engineering Chemistry, DhanpatRai publications, New Delhi, 16th edition, 2015.
- 2. C. N. Banwelland E.M. McCash, "Fundamentals of Molecular Spectroscopy", Tata McGraw-Hill (India), 5th Edition, 2013.

Reference Books

1. Shashi Chawla, "A text book of Engineering Chemistry", Dhanpat Rai & Co.(pvt) ltd 3rd edition, reprint 2011.

2. Mars Fontana, "Corrosion Engineering, Mc Graw Hill Education 3rd edition reprint, 2017.R.V.Gadag, A. Nityananda Shetty "Engineering Chemistry"I.K. international Publishing Pvt Ltd. 3rd edition 2014.

Course Contents and Lecture Schedule

S. No.	Topic	No. of hour
1.0	Water Technology	
1.1	Introduction -Water- sources-Hardness of water-types	1
1.2	Estimation of hardness of water by EDTA method	2
1.3	Disadvantages of hardwater -Boiler troubles- scale & sludge.	1
1.4	Internal treatment methods	1
1.5	External treatment methods- zeolite, ion exchange	1
1.6	Desalination process- reverse osmosis, electrodialysis, multi stage flash distillation	1
1.7	Waste water treatment processes	2
2.0	Spectroscopic techniques and applications	
2.1	Introduction	1
2.2	Principles of spectroscopy and selection rules	1
2.3	Electronic spectroscopy, Fluorescence- applications in medicine.	1
2.4	Vibrational and rotational spectroscopy of diatomic molecules- Applications	2
2.5	Nuclear magnetic resonance and magnetic resonance imaging	2
2.6	Atomic Absorption Spectroscopy and Inductively Coupled Plasma- Optical Emission Spectroscopy- Principle, instrumentation and applications.	2
3.0	Corrosion in computer components	I.
3.1	Types of corrosion, Electrochemical analysis – polarisation and impedance	2
3.2	Rate of corrosion determination	1
3.3	Factors influencing corrosion	2
3.4	Corrosion in computer peripherals and electronic devices	1
3.5	Corrosion control methods and precious metal coating	2
3.6	Printed Circuit Board Manufacturing	1
4.0	Advanced Engineering Materials	•
4.1	Polymers - Structure property relationship of polymer	2
4.2	Conducting polymers – synthesis, properties and applications in biosensors and OLED	3
4.3	Polymer composites – classification and applications in computer components.	1
4.4	Nanomaterials – classification and size dependent properties	1
4.5	Properties of Data storage nanomaterials	2
	Total	36

Course Designers:

1.	Dr. M. Kottaisamy	hodchem@tce.edu
2.	Dr. V. Velkannan	velkannan@tce.edu
3.	Dr. S. Sivailango	drssilango@tce.edu

18EG140	ENGLISH	Category	L	Т	Р	Credit
		HSS	2	0	0	2

Preamble

The coursework aims at developing communication skills in English essential for understanding and expressing the ideas in different academic, social, and professional contexts. The students acquire the skills of listening, speaking, reading, and writing competencies in English language, making them employable in the globalised scenario.

Prerequisite

NIL

Course Outcomes

On the successful completion of the course, students will be able to

CO1	Recall the basics of language in terms of vocabulary, grammar, pronunciation, syntax and semantics.	Remember
CO2	Understand the subtlety of grammatical nuances and use them accordingly in the respective contexts.	Understand
CO3	Read and comprehend the content in English in general and technical contexts as well.	Understand
CO4	Write with coherence and cohesion using appropriate discourse markers lucidly.	Apply
CO5	Apply the language in established structure with precision in social and professional contexts.	Apply

Mapping with Programme Outcomes

COs	_		P06	PO7	PO8	PO9	PO10	PO11	PO12
CO1.							S		S
CO2.							S		M
CO3.							S		S
CO4.							S		S
CO5.							S		S

S- Strong; M-Medium; L-Low

Assessment Pattern

Bloom's Category	Continu	Terminal		
Bloom's Category	1	2	3	Examination
Remember	-	-	-	-
Understand	15	15	30	30
Apply	35	35	70	70
Analyse	-	-	-	-
Evaluate	-	-	-	-
Create	-	-	-	-

Course Level Assessment Questions

Course Outcome 1, 2 and 3 marks)

(30

A1. Rewrite as directed. (10X2=20)

(Any TEN exercises to be given from Module-1-Basics of Language and Module 2 – Basics of Grammar and Notions for Technical English)

- a) Write a basic definition of a "mobile".
- b)Combine the following sentences to bring out the "Purpose and Function".

The coal gas is compressed. Condensation in the gas mains can be avoided.

- c) Expand the following nominal compounds: i) car race ii) race car
- d) Combine the following sentences using a relative clause.

Smart meters are small computers. They provide real-time information on how

much electricity is being used by each customer.

- e) Combine the following sentences to bring out the "Cause and Effect"
 Sand is mixed with the cement. It prevents the excessive shrinkage during drying.
- f) Give the words for the following transcriptions
 - i) /tekˈnɒl.ə.dʒi/ ii) /prəˌnʌnt.siˈeɪ.ʃən/
- g) Write down the phonetic symbols of the letters underlined. i). **Th**ick ii) Plea**s**ure
- h) Syllabify the word and underline the stressed syllable: Communication
- i) Frame question tags for the following sentence: Don't open your books
- j) Fill in the blank with the correct form of the verb given in brackets.

Tamil Nadu's share of students in the IITs and NITs _____ (register) a considerable drop in the recent years.

A2. Read the following passage and answer the following (different types of) questions.(10 marks)

- Descriptive questions for eliciting short answers
- True or false
- Sentence Completion
- Synonyms/meaning of the words in the text

Course Outcome 4 & 5

(Questions to be given from MODULE III & IV) (70 marks)

C1. Write a paragraph in about 100-150 words on E-learning (10 marks)

OR

- C2. Write a paragraph in about 100-150 words on Plastics (10 marks)
- C3. Write an e-mail to a company requesting permission to attend in-plant training for a fortnight. (15 marks)

OR

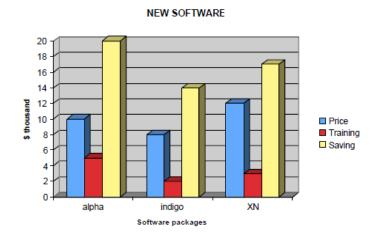
- C4. Pen a letter to a company requesting you to undergo inplant training there, inventing necessary details, in proper format. (15 marks)
- C5. Prepare a set of 10 instructions on how to draw money from an ATM. (15 marks)

OF

- C6. Prepare a set of 12 recommendations to keep our environment clean. (15 marks)
- C7. Make notes of the passage given in appropriate format with a title and summarize in about 100 words. (15 marks)

OR
C8. Interpret the following graphic data in about 150 words

(15 marks)



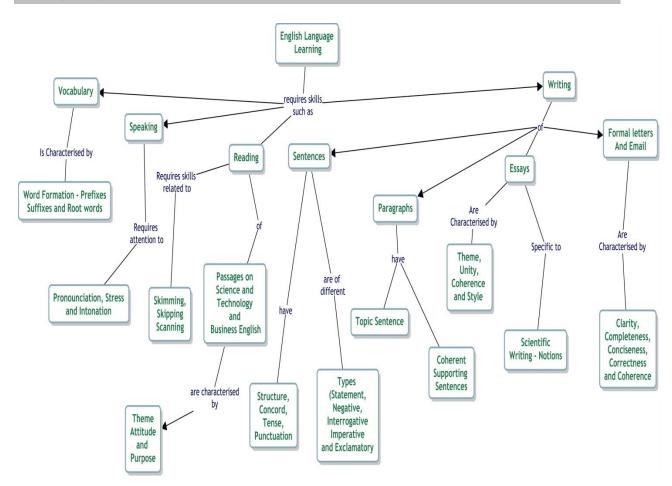
C9. Write an essay in about 250 words on 'The Impact of Technology on Nature' (15 marks)

OR

C10. Write an essay in about 250 words on 'Green Engineering'

(15 marks)

Concept Map:



Syllabus:

MODULE- I

Basics of language – Phonetics - Phonemes, Syllables and Stress, Vocabulary – Word Analysis, Prefix, Suffix, Roots, Parts of Speech, Sentence Patterns.

MODULE- II

Basics of grammar – Tenses, Subject-Verb Agreement, Impersonal Passive Voice, Notions for Technical English –Noun Compounds, Classifications and Definitions, Cause and Effect, Purpose and Function, Numerical Adjectives, Relative Clauses, Reading Comprehension – Skimming, Scanning, Skipping (as tested in BEC Vantage Level)

MODULE-III

Writing with coherence and flow, Summarizing, Note-Making, Interpretation of Graphics, Writing Instructions and Recommendations, Paragraph and Essay Writing.

MODULE-IV

Writing with correct spelling, punctuation and grammar, E-mail Writing (BEC Vantage Writing-Unit I)— Formal Letters by students for Bonafide Certificate/Permission.

Text Books:

3. Department of English, Anna University. Mindscapes: English for Technologists and Engineers. Orient Blackswan, Chennai. 2012

References:

- 1. Swan, Michael. Practical English Usage.4th Edn. OUP. 2016.
- 4. Murphy, Raymond, English Grammar in Use with Answers; Reference and Practice for Intermediate Students, Cambridge: CUP, 2004
- 5. Jones, Daniel. An English Pronouncing Dictionary, Cambridge: CUP, 2006
- 6. Brook-Hart, Guy. Cambridge English- Business Benchmark-Upper Intermediate, CUP, 2014.

Websites:

- 1. http://www.englishclub.com
- 2. http://owl.english.purdue.edu
- 3. https://www.oxfordonlineenglish.com
- 4. www.bbclearningenglish.com

Course	Course Contents and Lecture Schedule								
S.No	Торіс	No. of Hours							
1.	Introduction	1							
2.	Sentence Patterns	1							
3.	Tenses	2							
4.	Subject-Verb Agreement	1							
5.	Phonetics – Consonants, Vowels, Dipthongs	1							
6.	Phonetics – Syllable and Stress	1							
7.	Word Formation – Prefixes, Suffixes and Root Words	1							
8.	Reading Comprehension - I (Skipping, Skimming, and Scanning)	1							
9.	Note-Making and Summarizing	1							
10.	Writing Instructions and Recommendations	1							
11.	Tutorials	1							
12.	Defining and Non-Defining Relative Clauses	1							
13.	Impersonal Passive Voice	2							

14.	Notions of Technical English – Noun Compounds, Definitions, Cause & Effect, Purpose and Function, Numerical Adjectives	1
15.	Paragraph / Essay Writing- Topic and Supporting Sentences, Coherence	2
16.	E-Mail Writing – (BEC Vantage Writing Task I)	1
17.	Formal Letters by students for Bonafide Certificate/Permission	1
18.	Interpretation of Graphics	1
19.	Reading Comprehension – II (As tested in BEC Writing Task III)	2
20.	Tutorials	1
	Total	24

Course Designers:

1 Dr. S. Rajaram

2 Dr.A.Tamilselvi

3 Mr. R. Vinoth

4 Dr. R. K. Jaishree Karthiga

sreng@tce.edu

tamilselvi@tce.edu vino@tce.edu

jai@tce.edu

18ES150	ENGINEERING FUNDAMENTALS	Category	L	Т	Р	Credit
		ES	1	2	ı	3

Preamble

The course Engineering Fundamentals provides an introduction to the engineering field. It is designed to help the student to learn about engineering and how it affects our everyday lives. On the successful completion of the course, students will be to explain how engineering is different from science and technology and how science, mathematics and technology are an integral part of engineering design.

Prerequisite

NIL

Course Outcomes

On the successful completion of the course, students will be able to

en are edecederal completion of the educe, etadente will be able to	
CO1. Explain technological & engineering development, change and impacts of engineering	Understand
CO2. Draw a product in enough detail that others can accurately build it and write specification sheet for a given product	Apply
CO3. Complete initial steps (Define a problem, list criteria and constraints, brainstorm potential solutions and document the ideas) in engineering design process	Apply
CO4. Draw sketches to a design problem and provide a trade-off matrix	Apply
CO5. Communicate possible solutions through drawings and prepare project report	Apply
CO6. Use reverse engineering to suggest improvements in a tool design	Apply
CO7. Apply the concept of engineering fundamentals in Civil, Mechanical, Electrical and Computer Engineering	Apply

Mapping with Programme Outcomes

COs	PO1	PO2	PO3	PO4	PO5	PO6	P07	PO8	PO9	PO10	PO11	PO12
	. • .		. ••	. • .	. ••	. ••	. • .	. ••	. ••		. •	
C01	M	L	-	-	-	-	-	-	-	-	-	-
C02	S	М	L	•	-	-	-	-	1	•	-	•
C03	S	М	L	•	-	-	-	-	1	•	-	•
C04	S	М	L	ı	-	-	-	-	1	ı	-	ı
C05	S	М	L	•	-	-	-	-	-	-	-	-
C06	S	М	L	-	-	-	-	-	-	-	-	-
C07	S	М	L	-	-	-	-	-	-	-	-	-

S- Strong; M-Medium; L-Low

Assessment Pattern

S.No	Bloom's category	Continu	End Semester Examinations		
0.110	Bloom's category	1	2	3	
1	Remember	20	20	20	20
2	Understand	20	20	20	20
3	Apply	60	60	60	60
4	Analyze	0	0	0	0
5	Evaluate	0	0	0	0
6	Create	0	0	0	0

Course Level Assessment Questions

Course Outcome 1 (CO1):

- 1. What is the role of Engineer?
- 2. How do you believe the growth of engineering has impacted the product that we have today?
- 3. Select an engineering product, list the specifications and constraints that must be considered when designing the product. Make a list of tradeoff.

Course Outcome 2 (CO2):

- 1. List the steps of a design problem.
- 2. Identify the problem you see in the product you used in your daily life.
- 3. Determine the design constraint and criteria for a problem.
- 4. Create an isometric drawing of a design.

Course Outcome 3 (CO3):

- 1. List the five factors when considering development problem.
- 2. Imagine you have noticed the car you are riding is making a squeaking noise from the engine compartment. Define the problem with your vehicle. Classify the potential problem.
- 3. Imagine you are hired by your local city to develop a new public transportation.
 - a. Define the problem.
 - b. List the criteria and constraint.
 - c. List the potential solution.

Course Outcome 4 (CO4):

- 1. Imagine you are an engineer who is designing a portable sitting device; you need to design a chair that will be portable that will fit in the trunk of the car which hold 100 kg individual and will be easily produced. Create sketches using a four step process to this design problem.
- 2. Imagine you are an engineer who develops method to automatically sort books at college library. Develop possible sketches and list potential solution and give the tradeoff matrix.
- 3. How can your research improve the design?

Course Outcome 5 (CO5):

- 1. What details are able to show with the perspective drawing?
- 2. What is the difference between mockup and prototype?
- 3. List five different question engineers must ask about function of the design.

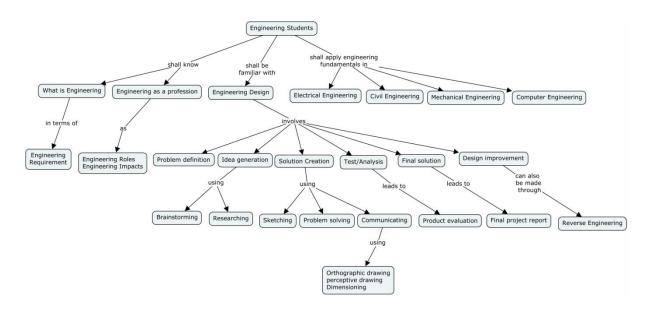
Course Outcome 6 (CO6):

- 1. Select a product to analyze with respect to function, fit, aesthetics, safety and environment impact. Write a summary on evaluation of the product. If you would like make changes to the design list the changes.
- 2. What design components should be reconsidered in reverse engineering processes? Why?
- 3. What are the benefits of reverse engineering?

Course Outcome 7 (CO7):

- 1. Explain ohms law and list the related formulas.
- 2. What role do you think the range selection plays in the accuracy of the measurements?
- 3. Why it is important for a civil engineer to study structural forces?
- 4. Describe the differences between fluids used in hydraulics and pneumatics.

Concept Map



Syllabus

What is Engineering: Engineering Requirement, Knowledge within Engineering disciplines, Engineering advancements Engineering Design: Problem definition, idea generation through brainstorming and researching, solution creation through evaluating and communicating, text/analysis, final solution and design improvement. Defining problems and Brainstorming: Researching design, sketching problem solving Communicating solution: Dimensioning orthographic drawing, perspective drawing Modeling and Testing final output: Product evaluation, reverse engineering, final project report. Civil Engineering: Structural forces structural analysis, bridge design components, structural design Mechanical Engineering: Types of motion, mechanical power system, mechanical power formula, mechanical design. Electrical Engineering: Reading analog multimeter, measuring current, voltage and resistance, electricity from chemicals, solar cells, magnets, Ohms law and watts law, circuit identification and circuit calculation, resistor color code, continuity Computer Engineering: Logic gates, algorithms, computer architecture, binary code

Reference Books

1. Ryan A.Brown, Joshua W.Brown and Michael Berkihiser: "Engineering Fundamentals: Design, Principles, and Careers", Goodheart-Willcox Publisher, Second Edition, 2014.

2.

3. Saeed Moaveni, "Engineering Fundamentals: An Introduction to Engineering", Cengage learning, Fourth Edition, 2011.

Course Contents and Lecture Schedule

No.	Торіс	No. of Lectures
1.	What is Engineering	
1.1	Engineering Requirement	1
1.2	Knowledge within Engineering disciplines,	1
1.3	Engineering advancements	1
2	Engineering Design	
2.1	Problem definition,	1
2.2	idea generation through brainstorming and researching	1
2.3	solution creation through evaluating and communicating,	1

No.	Topic	No. of Lectures
2.4	text/analysis	1
2.5	final solution and design improvement	1
3	Defining problems and Brainstorming:	
3.1	Researching design	1
3.2	sketching problem solving	2
4	Communicating solution	
4.1	Dimensioning orthographic drawing	1
4.2	perspective drawing	1
5	Modeling and Testing final output	·
5.1	Product evaluation	1
5.2	reverse engineering	1
5.3	final project report	1
6	Civil Engineering	
6.1	Structural forces structural analysis	2
6.2	bridge design components	2
6.3	structural design	1
7	Mechanical Engineering	
7.1	Types of motion	2
7.2	mechanical power system	1
7.3	mechanical power formula	1
7.4	mechanical design	1
8	Electrical Engineering:	
8.1	Reading analog multimeter, measuring current, voltage and resistance	1
8.2	electricity from chemicals, solar cells, magnets,	1
8.3	Ohms law and watts law, circuit identification and circuit calculation	1
8.4	resistor color code, continuity	2
9	Computer Engineering	
9.1	Logic gates, algorithms,	1
9.2	computer architecture,	2
9.3	binary code	2
	Total	36

Course Designers:

Dr.S.J. Thiruvengadam
 Dr. S.Baskar
 <u>sjtece@tce.edu</u>
 <u>sbeee@tce.edu</u>

		Category	L	Т	Р	Credit
18ME160	ENGINEERING GRAPHICS	ES	3	0	2	4

Preamble

Engineering Graphics is referred as language of engineers. An engineer needs to understand the physical geometry of any object through its orthographic or pictorial projections. The knowledge on engineering graphics is essential in proposing new product designs through drawings and in reading or understanding existing drawings. This course covers orthographic and pictorial projections, sectional views, development of surfaces and use of computer aided drafting tools.

Prerequisite

NIL

Course Outcomes

On successful completion of the course, students will be able to

CO1	Draw conic Sections such as ellipse, parabola, hyperbola and rectangular hyperbola.	Apply
CO2	Draw the orthographic projections (Elevation and Plan) of straight lines inclined to both reference planes.	Apply
CO3	Draw the orthographic projections (Elevation, Plan and End view) of plane surfaces inclined to both reference planes	Apply
CO4	Draw the orthographic projections (Elevation and Plan) of regular solids (Prisms, Pyramids, Cylinder and Cone) with axis inclined to any one reference plane.	Apply
CO5	Draw the orthographic projections (Elevation and Plan) of sectioned solids (Prisms, Pyramids, Cylinder and Cone) with axis perpendicular to horizontal plane and true shape of the sections.	Apply
CO6	Draw the development of surfaces (base and lateral) of sectioned regular solids (Prisms, Pyramids, Cylinder and Cone).	Apply
CO7	Draw the isometric projections of regular solids and combined solids (Prisms, Pyramids, Cylinder, Cone and sphere) and of solid parts from the orthographic views.	Apply
CO8	Develop computer-aided 3D models for the given part drawing (2D/3D) and draw orthographic views f r the 3D model with appropriate dimensioning using CAD package. (Continuous Assessment only)	Apply

Mapping with Programme Outcomes

mapp.	mapping with Frogramme Outcomes											
COs	PO1	PO2	PO3	PO4	PO5	PO6	PO7	PO8	PO9	РО	PO11	PO12
										10		
CO1.	S	М	S	М	М	_	_	_	М	М	_	_
CO2.	S	М	S	М	М	_	_	_	М	М	_	_
CO3.	S	М	S	М	М	_	_	_	М	М	_	_
CO4.	S	М	S	М	М	_	_	_	М	М	_	_
CO5.	S	М	S	М	М	_	_	_	М	М	_	_
CO6.	S	М	S	М	М	_	_	_	М	М	_	_
CO7.	S	М	S	М	М	_	_	_	М	М	_	_
CO8.	S	М	S	М	S	_	_	_	М	М	_	_

Assessment Pattern

Bloom's Category	Continuous Assessment Test	Terminal Examination
Remember	0	0
Understand	0	0
Apply	100	100
Analyse	0	0
Evaluate	0	0
Create	0	0

Course Level Assessment Questions

Course Outcome 1 (CO1)

- 1. Draw an ellipse if the distance of focus from the directrix is 70 mm and the eccentricity is 3/4.
- 2. Draw a parabola if the distance of focus from the directrix is 60 mm.

Course Outcome 2 (CO2)

- 2. One end "A" of a straight line AB 85 mm long is 10 mm above HP and 15 mm in front of VP. The line is inclined to HP at 40° and inclined to VP at 30°. Draw the projections.
- 3. A line CD has its end "C" 20 mm above HP and 25 mm in front of VP. The other end "D" is 45 mm above HP and 40 mm in front of VP. The distance between the end projectors is 60 mm. Draw its projections and find its true length.

Course Outcome 3 (CO3)

- 1. A semi circular plate of 80 mm diameter has its straight edge on V.P and inclined at 30° to H.P. The surface of the plate is inclined at 45° to V.P. Draw the projections of the plate.
- 2. A thin rectangular plate of 60 x 40 mm size has its shorter edge on H.P and inclined 30° to V.P. Draw the projections of the plate when its top view is a square of 40 mm side.

Course Outcome 4 (CO4)

- 1. A hexagonal prism of side of base 35 mm and axis length 80 mm rests on HP on one of its rectangular faces such that its axis is inclined to VP by 45°. Draw its elevation and plan.
- A square pyramid of base side 40 mm and axis 75 mm long is resting on one of its base edges in such a way that one of its triangular faces is perpendicular to both HP and VP. Draw its front view and top view.

Course Outcome 5 (CO5)

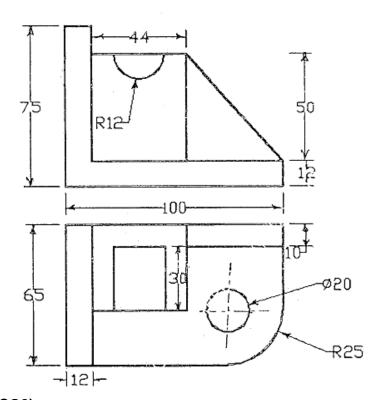
- 1. A cone of base 75 mm diameter and axis 80 mm long is resting on its base on H.P. It is cut by a section plane perpendicular to VP, inclined at 45° to H.P and cutting the axis at a point 35 mm from the apex. Draw the front view, sectional top view and true shape of the section.
- 2. A hexagonal pyramid, base 30 mm side and axis 65 mm long is resting on its base on HP with two edges of the base parallel to V.P. It is cut by a section plane perpendicular to V.P and inclined 45° to H.P, intersecting the axis at a point 25 mm above the base. Draw the front view, sectional top view and true shape of the section.

Course Outcome 6 (CO6)

- 1. A cone of base diameter 60 mm and axis 70 mm long is resting on its base on H.P. A section plane perpendicular to H.P and V.P cuts the cone at a distance of 10 mm from the axis. Draw the development of the cut solid.
- 2. A pentagonal prism of base side 30 mm and axis height 75 mm is resting on its base on HP such that rectangular face is parallel to V.P. It is cut by a cutting plane perpendicular to V.P and 30° inclined to H.P. It meets the axis 15 mm below the top base. Draw the development of the cut prism.

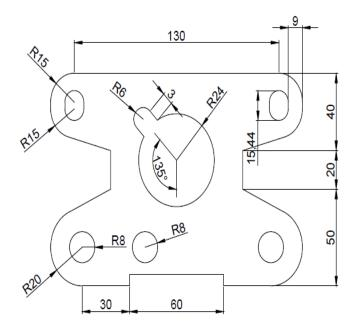
Course Outcome 7 CO7)

- 1. Draw the isometric projection of hexagonal prism of base side 40 mm and height 60 mm with a right circular cone of base diameter 50 mm and altitude 50 mm resting on its top such that the axes of both solids are collinear and vertical.
- 2. Draw the isometric view of the part with the following orthographic views.

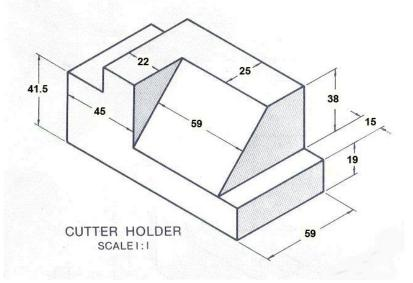


Course Outcome 8 (CO8)

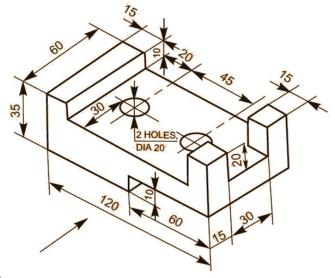
1. Develop a 2D model using CAD package for the given figure.



2. Develop a 3D model using CAD package for the given part drawing.



3. Draw the orthographic views for the given 3D model with appropriate dimensioning using



CAD package.

Concept Map Engineering Graphics involves Manual Drawing Computer Aided Drafting (CAD) comprises of Conic sections comprises of Isometric Projections Team design project Orthographic projections of Different menus points, lines, planes, solids Development of surfaces Annotations, layering Sections of solids and true shape of the section Customization

Syllabus

Introduction- Significance of engineering graphics, Use of drawing instruments –Standards, Lettering, numbering and dimensioning, Principles of orthographic projections, First angle projection, Scales.

Conic Sections - Construction of Ellipse, Parabola, hyperbola (Eccentricity Method only) and rectangular hyperbola.

Projection (Elevation and Plan) of points located in all quadrants.

Projection (Elevation and Plan) of straight lines inclined to both reference planes - Determination of true lengths and true inclinations by rotating line method.

Projection (Elevation, Plan and End view) of planes inclined to both reference planes by rotating object method.

Projection (Elevation and Plan) of regular solids (Prisms, Pyramids, Cylinder and cone) by rotating object method when the axis is inclined to one of the reference planes.

Projection (Elevation and Plan) of sectioned solids (Prisms, Pyramids, Cylinder and cone) and true shape of the sections, when the axis of the solid is perpendicular to horizontal plane.

Development of surfaces (base and lateral) **of sectioned regular solids** (Prisms, Pyramids, Cylinder and Cone).

Isometric projection – Principle, isometric scale, Isometric views and Isometric projections of single solid and combined solids (Prisms, Pyramids, Cylinder, Cone and sphere) when the axis is vertical. **Conversion of orthographic projections** (Elevation, Plan and End view) of solid parts / engineering components into isometric view.

Computer Aided Drafting (For Continuous Assessment only):

Overview of Computer Graphics, list of computer technologies, impact on graphical communication. Demonstrating knowledge of the theory of CAD software such as: The Menu System, Toolbars (Standard, Object Properties, Draw, Modify and Dimension), Drawing Area (Background, Crosshairs, Coordinate System), Dialog boxes and windows, Shortcut menus (Button Bars), The Command Line (where applicable), The Status Bar, Different methods of zoom as used in CAD, Select and erase objects. Setting up of units and drawing limits.

Drawing geometric entities such as lines, arcs and circles in isometric views. Development of 3D wire-frame and shaded models. Dimensioning – Guidelines – ISO and ANSI standards for coordinate dimensioning - Defining local coordinate systems – Dimensioning in iso-metric and orthographic views.

Text Book

1. Bhatt N.D., Panchal V.M. and Ingle P.R., (2014) "Engineering Drawing", Charotar Publishing House.

Reference Books

- 1. Natarajan K.V., "A text book of Engineering Graphics", Dhanalakshmi Publishers, Chennai, 2009.
- 2. Basant Agarwal and Agarwal C.M., "Engineering Drawing", Tata McGraw Hill Publishing Company Limited, New Delhi, 2008
- 3. Venugopal K. and Prabhu Raja V., "Engineering Graphics", New Age International (P) Limited, 2008.
- 4. Gopalakrishna K.R., "Engineering Drawing" (Vol. I&II combined), Subhas Stores, Bangalore, 2007.
- 5. Shah M.B, and Rana B.C (2008) "Engineering Drawing and Computer Graphics", Pearson Education.
- 6. (Corresponding set of) CAD Software Theory and User Manuals.

Course Contents and Lecture Schedule

SI.No	lo Topic		Practice
01.140	Τορίο	Hours	Hours
1	Introduction - Significance of engineering graphics, Use of drawing instruments –Standards, Lettering, numbering and dimensioning, Principles of orthographic projections, First angle projection, Scales.	1	1
2	Conic Sections - Construction of Ellipse, Parabola, hyperbola and rectangular hyperbola (Eccentricity Method only).	2	4
3	Projection (Elevation and Plan) of points located in all quadrants.	1	1
4	Projection (Elevation and Plan) of straight lines inclined to both reference planes - Determination of true lengths and true inclinations by rotating line method.	3	4
5	Projection (Elevation, Plan and End view) of planes inclined to both reference planes by rotating object method.	3	4
6	Projection (Elevation and Plan) of regular solids (Prisms, Pyramids, Cylinder and cone) by rotating object method when the axis is inclined to one of the reference planes.	3	4
7	Projection (Elevation and Plan) of sectioned solids (Prisms, Pyramids, Cylinder and cone) and true shape of the sections, when the axis of the solid is perpendicular to horizontal plane.	3	4
8	Development of surfaces (base and lateral) of sectioned regular solids (Prisms, Pyramids, Cylinder and Cone).	2	4
9	Isometric projection – Principle, isometric scale, Isometric views and Isometric projections of single solid and combined	2	4

TOTAL		24	36
	10.2 Drawing geometric entities such as lines, arcs and circles in isometric views. Development of 3D wire-frame and shaded models. Dimensioning – Guidelines – ISO and ANSI standards for coordinate dimensioning - Defining local coordinate systems – Dimensioning in iso-metric and orthographic views.	3	5
10	(Elevation, Plan and End view) of solid parts / engineering components into isometric view. Computer Aided Drafting (For Continuous Assessment only): 10.1 Overview of Computer Graphics, list of computer technologies, impact on graphical communication. Demonstrating knowledge of the theory of CAD software such as: The Menu System, Toolbars (Standard, Object Properties, Draw, Modify and Dimension), Drawing Area (Background, Crosshairs, Coordinate System), Dialog boxes and windows, Shortcut menus (Button Bars), The Command Line (where applicable), The Status Bar, Different methods of zoom as used in CAD, Select and erase objects. Setting up of units and drawing limits.	1	1
	solids (Prisms, Pyramids, Cylinder, Cone and sphere) when the axis is vertical. Conversion of orthographic projections		

Note: If needed, theory lectures can be delivered concurrently in the practice hours too.

Question Pattern for Terminal Examination						
Question Number	Description	Туре	Marks			
1	Conic sections	Either or type	10			
2	Projection of lines	Either or type	15			
3	Projection of planes	Either or type	15			
4	Projection of solids	Either or type	15			
5	Section of solids	Either or type	15			
6	Development of surfaces	Either or type	15			
7	Isometric projections of combined solids Or Orthographic views to isometric view	Either or type	15			
	Total		100			

Marks Allocation for Continuous Assessment:

SI. No	Description	Marks
1	Plates (Drawing sheets) submission	20
2	Computer Aided Drafting (CAD) Exercises	15
3	Continuous Assessment Test (CAT)	15
	Total	50

Note:

1. One test or two tests will be conducted locally by respective faculty-incharge during regular class hours to account for continuous assessment test (CAT) marks. 2. Terminal examination (3 hrs) will be conducted centrally by the office of controller of examinations.

Course Designers

Dr. A.Samuel Raja samuel1973@tce.edu
 Prof. M.Kannan mknmech@tce.edu

18EG170	ENGLISH LABORATORY	Category	L	Т	Р	Credit
		HSS	0	0	2	1

This practical course enables the students to develop and evaluate their basic English language skills in Language Lab, equipped with English Software, through individualized learning process and immediate feedback, and facilitates students with the need-based student-centric presentation sessions in a multi-media driven classroom environment.

Prerequisite

NIL

Course Outcomes

On the successful completion of the course, students will be able to

CO1	Cognise diction through listening and watching contents on social, technical and day-to-day conversations and respond to questions related to them	Apply
CO2	Apply appropriate lexicon in various contexts, by differentiating variations pertaining to spelling, pronunciation, meaning and grammar	Apply
CO3	Comprehend passages on various topics like general, business and science at various levels	apply
CO4	Read texts in newspapers, magazines, and articles on a variety of issues with clarity to understand and to be understood	Apply
CO5	Prepare and present on a topic to a group of audience with ICT and other educational aids	Apply

Mapping with Programme Outcomes

COs	PO1	PO2	PO3	PO4	PO5	PO6	PO7	PO8	PO9	PO10	PO11	PO12
CO6.										S		S
CO7.										S		M
CO8.										S		S
CO9.										S		M
CO10										S		S

Assessment Pattern

Internal: No Continuous Assessment Test will be conducted

Students' performance will be assessed in the classroom as given below

• Spoken Task - General / Technical Presentation / BEC Speaking Tests II: 25 Marks

Listening Task - Answering questions

: 25 Marks

External: Tested on Phonetics, Grammar, and Vocabulary in the lab for 1 hour

: 80 Marks

Submission of Students Record on Practical Tasks in the Class and Lab: 20 Marks

List of Experiments

S.No	Topic		Hours
	LAB ACTIVITES		
1	Listening		2
2	Vocabulary		2
3	Grammar		2
4	Phonetics		2
5	Reading Comprehension – I (General)		2
6	Reading Comprehension – II (BEC Vantage Level)		2
	CLASSROOM ACTIVITIES		
7	Reading Practice (Extensive Reading)		2
8	English through Audios & Videos (Note-Taking & answering questions)		2
9	Presentation - I		2
10	Presentation - II		2
11	Revision		2
12	Model Test		2
		Total	24

Software Used:

- 1. Globarena English Lab,
- 2. Business English Certificate-Vantage- Practice Software

Extensive Reading: (Not for Terminal Exam, Prescribed only for Spoken Tasks)

1. Khera, Shiv, You Can Win, Macmillan Books, New York, 2003.

Teaching Resources and Websites:

- 1. Oxford / Cambridge Online English Videos
- 2. Free Video Downloads from Youtube
- 3. https://learningenglish.voanews.com/
- 4. https://www.ted.com/talkshttp://
- 5. www.esl-galaxy.com/video.htm

Course Designers:

1 Dr. S. Rajaram sreng@tce.edu
2 Dr.A.Tamilselvi tamilselvi@tce.edu
3 Mr. R. Vinoth vino@tce.edu
4 Dr. R. K. Jaishree Karthiga jai@tce.edu

		Category	L	T	Р	Credit
18PH180	PHYSICS LABORATORY	BS	0	0	2	1

This course ensures that students learn to apply the basic physics concepts and carry out the experiments to determine the various physical parameters related to the material

- Learn the necessary theory to understand the concept involved in the experiment.
- Acquire the skills to carry out the experiment.
- Tabulate the observed data and use the formula to evaluate the required quantities.
- Plot the data in a graph and use it for calculation.

Course Outcomes

On the successful completion of the course, students will be able to

CO1	Analyze mechanical ,electrical oscillations and determine their	Apply								
	resonance frequency									
CO2	Analyze the diffraction and interference patterns for characterization	Apply								
CO3	Determine the numerical aperture and bending loss in optical fiber	Apply								
CO4	Determine the Planck's constant by using LEDs	Apply								
CO5	Plot the VI characteristics of solar cell	Apply								
CO6	Determine the time constant of an RC circuit									
CO7	Determine the reversibility of classical and quantum logic gates									

Mapping with Programme Outcomes

COs	PO1	PO2	PO3	PO4	PO5	P06	P07	PO8	PO9	PO10	PO11	PO12
CO1	S	S	S	S	-	-	-	-	-	-	-	-
CO2	S	S	S	S	-	-	-	-	-	-	-	-
CO3	S	S	S	S	-	-	-	-	-	-	-	-
CO4	S	S	S	S	-	-	-	-	-	-	-	-
CO5	S	S	S	S	-	-	-	-	-	-	-	-
CO6	S	S	S	S	-	-	-	-	-	-	-	-
CO7	S	S	S	S	-	-	-	-	-	-	-	-

S- Strong; M-Medium; L-Low

List of Experiments

OSCILLATIONS AND WAVES

- 1. Torsion pendulum- Determination of Moment of inertia of a disc
- Compound pendulum –Determination of acceleration due to gravity

OPTICS

- 3. Spectrometer-Determination of Refractive index of the material of the prism.
- 4. Laser Diffraction Determination of wavelength of Laser and particle size in a thin film
- 5. Air wedge Determination of diameter of wire by interference principle.
- 6. Fiber optics-Determination of numerical aperture and bending losses.

QUANTUM MECHANICS

- 7. Photoelectric effect-Determination of Planck's constant
- 8. Solar cell-Plotting and studying of V-I characteristic
- 9. Study of Classical and quantum Logic gates.

ELECTROMAGNETIC THEORY

- 10. RC circuit –Determination of time constant
- 11. LCR Circuit- Determination of resonant frequency

Course Designers:

Dr. R. Vasuki rvphy@tce.edu
 Dr. M.Mahendran mmphy@tce.edu
 Mr. V.Veeraganesh vvgphy@tce.edu
 Dr. A.L.Subramaniyan alsphy@tce.edu

4001400	CHEMISTRY LABORATORY	Category	L	Т	Р	Credit
18CH190	CHEWISTRY LABORATORY	BS	0	0	2	1

This course aims to provide the students, a basic practical knowledge in chemistry. The objective of this course is to develop intellectual and psychomotor skills of the students by providing hands on experience in quantitative, electrochemical and photo-chemical analysis.

Course Outcomes

On the successful completion of the course, students will be able to

	·	
CO1	Estimate the chemical water quality parameters of sample water	Apply
CO2	Demonstrate the rate of corrosion of steel by weight loss method	Apply
CO3	Estimate the strength of acidic solution and pH of soil by conductometric and pH metric titrations	Apply
CO4	Illustrate the strength of oxidisable materials present in given sample by potentiometric method	Apply
CO5	Adapt colorimetric method for determination of iron in water	Apply

Mapping with Programme Outcomes

COs	P01	PO2	PO3	PO4	PO5	P06	PO7	PO8	PO9	PO10	PO11	PO12
CO1	S	S	М	-	-	-	L	-	L	-	-	-
CO2	S	S	M	-	-	-	L	-	L	-	-	-
CO3	S	S	M	-	-	-	L	-	M	-	-	-
CO4	S	M	-	-	-	-	-	-	-	-	-	-
CO5	S	S	M	-	-	-	L	-	-	-	-	-
		٠								l .	l .	

S- Strong; M-Medium; L-Low

List of Experiments

A. Quantitative analysis

- 1. Estimation of Total hardness of water
- 2. Estimation of Ca2+ and Mg2+ individual hardness of water samples
- 3. Estimation of alkalinity of water sample
- 4. Estimation of COD of industrial effluent
- 5. Estimation of Chloride in a water sample
- 6. Estimation of rate of corrosion of steel by weight loss method

B. Electrochemical and photochemical analysis

- 1. Conductometry Titration (Strong acid vs Strong base)
- 2. Potentiometric redox Titration (K₂Cr₂O₇ vs FAS, KMnO₄ vs FAS)
- 3. Determination of pH of soil by pH metric titration
- 4. Estimation of iron content of water sample using colorimeter

Course Designers:

Dr. M. Kottaisamy
Dr. K. Radha

hodchem@tce.edu
krchem@tce.edu

Dr. J. Shanmugapriya <u>shanamugapriya@tce.edu</u>
Dr. S. Rajkumar <u>rajkumarsubramanian@tce.edu</u>

Dr. S. Balaji

Dr. V. Velkannan

Dr. S. Sivailango

Dr. M. Velayudham

sbalaji@tce.edu
velkannan@tce.edu
drssilango@tce.edu
mvchem@tce.edu

CURRICULUM AND DETAILED SYLLABI FOR

B.TECH. INFORMATION TECHNOLOGY DEGREE PROGRAMME

SECOND SEMESTER

FOR THE STUDENTS ADMITTED IN THE **ACADEMIC YEAR 2018-19 ONWARDS**

THIAGARAJAR COLLEGE OF ENGINEERING

(A GOVERNMENT AIDED ISO 9001:2008 CERTIFIED AUTONOMOUS INSTITUTION AFFILIATED TO ANNA UNIVERSITY) MADURAI – 625 015, TAMILNADU

> PHONE: 0452 - 2482240, 41 FAX: 0452 2483427 WEB: WWW.TCE.EDU

THIAGARAJAR COLLEGE OF ENGINEERING: MADURAI – 625 015 B.Tech. Information Technology Degree Programme

COURSES OF STUDY

(For the candidates admitted from 2018-19 onwards)

SECOND SEMESTER

Course	Name of the Course	Category	No.	of	Hours	credits
Code			/ We	eek		
			L	T	Р	
THEORY						
18MA210	Matrices and Ordinary Differential Equations.	BS	3	-	-	3
18IT220	Problem Solving Using Computers	ES	3	-	-	3
18IT230	Operating Systems	PC	3	-	-	3
18IT240	Computer Organization and Design	PC	3	-	-	3
THEORY C	CUM PRACTICAL					
18IT260	Essentials of Information	PC	2	-	2	3
	Technology					
PRACTICA	AL					
18IT270	Python programming lab	PC	-	-	2	1
18IT280	Workshop	ES	-	-	2	1
18IT290	Lateral Thinking	ES	-	-	2	1
AUDIT CO	URSES					
18CHAA0	Environmental Sciences	AC	1	-	1	1
Total			15	-	9	18

BS: Basic Science

HSS: Humanities and Social Science

ES : Engineering Science

PC : Program Core
PE : Program Elective
GE : General Elective
AC :Audit Course

L : Lecture
T : Tutorial
P : Practical

Note:

- 1 Hour Lecture is equivalent to 1 credit
- 2 Hours Tutorial is equivalent to 1 credit
- 2 Hours Practical is equivalent to 1 credit

THIAGARAJAR COLLEGE OF ENGINEERING: MADURAI – 625 015 B.Tech. Information Technology Degree Programme

Scheme of Examinations

(For the candidates admitted from 2018-19 onwards)

SECOND SEMESTER

S.No.	Course Code	Name of the Course	Durati on of		Marks		Minimum for Pa	
	Code		Termi	Contin	Tormin	Max.		
			nal		Termin		Terminal	Total
				uous	al	Mark	Exam	
			Exam.	Asses	Exam **	S		
			in Hrs.	sment *	^^			
THEOR	Y							
1	18MA210	Matrices and Ordinary Differential Equations.	3	50	50	100	25	50
2	18IT220	Problem Solving Using Computers	3	50	50	100	25	50
3	18IT230	Operating Systems	3	50	50	100	25	50
4	18IT240	Computer Organization and Design	3	50	50	100	25	50
THEOR	Y CUM PRA	CTICAL	l .	l .				
5	18IT260	Essentials of Information Technology	3	50	50	100	25	50
PRACT	ICAL							
7	18IT270	Python programming lab	3	50	50	100	25	50
8	18IT280	Workshop	3	100	0	100	0	50
9	18IT290	Lateral Thinking	-	50	50	100	25	50
	COURSES							
10	18CHAA0	Environmental Science	-	50	50	100	25	50

^{*} CA evaluation pattern will differ from course to course and for different tests. This will have to be declared in advance to students. The department will put a process in place to ensure that the actual test paper follow the declared pattern.

^{**} Terminal Examination will be conducted for maximum marks of 100 and subsequently be reduced to 50 marks for the award of terminal examination marks

18MA210	MATRICES AND ORDINARY	Category	L	Т	Р	Credit
TOMINETO	DIFFERENTIAL EQUATIONS	BS	თ	0	0	3

In engineering, particularly Solid Mechanics, Aerodynamics, Fluid Flow, Heat Flow and Robotics have application that requires an understanding of Vector Calculus and Differential Equations. Also Mathematical tool Laplace Transforms is very much essential to solve ordinary differential equations that occur in the above areas. Eigen values and Eigenvectors are extremely important while creating engineering models in control systems, designing bridges, communication systems and searching algorithms. The course is designed to impart the knowledge and understanding of the above concepts to all Engineers and apply them in their areas of specialization.

Prerequisite

18MA110 Engineering Calculus

Course Outcomes

On the successful completion of the course, students will be able to

CO	Course Outcome Statement	Weightage				
Number		in %				
CO1	Compute the Laplace transform and inverse Laplace transform of different functions	10%				
CO2	Solve the given initial value problem using Laplace transform	15%				
CO3	Apply matrix algebra techniques for transformations of conic sections into principle axes					
CO4	Solve the model developed for the given system using 25% ordinary differential equation					
CO5	Compute divergence and curl of vector functions	10%				
CO6	Apply the concepts of vector differentiation and vector integration to fluid flow and heat transfer problems					

CO Mapping with CDIO Curriculum Framework

oo ivia	pping with ob	or Garrica	iaiii i raiiic	WOIK	
CO	TCE	Lea	rning Doma	ain Level	CDIO Curricular Components
	Proficiency	Cognitive	Affective	Psychomotor	
	Scale				
CO1	TPS2	K2	A2	-	1.1
CO2	TPS3	K3	A3	-	1.1
CO3	TPS3	K3	A3	-	1.1
CO4	TPS3	K3	A3	-	1.1
CO5	TPS2	K2	A2	-	1.1
CO6	TPS3	K3	A3	-	1.1

Mappir	Mapping with Programme Outcomes and Programme Specific Outcomes											
COs	PO1	PO2	PO3	PO4	PO5	PO6	P07	PO8	PO9	PO10	PO11	PO12
CO1.	S	М			-	-	-	-		-	-	
CO2.	S	S	S		-	-	-	-	М	-	-	М
CO3.	S	S		S	-	-	-	-		-	-	S
CO4.	S	S	S	S	-	-	-	-	М	-	-	М
CO5.	S	М										
CO6.	S	S	S									

S- Strong; M-Medium; L-Low

Assessment	Assessment Pattern: Cognitive Domain								
Cognitive Levels						Terminal Examination			
	1	2	3	1	2	3			
Remember	10	10	10				10		
Understand	30	30	30				20		
Apply	60	60	60	100	100	100	70		
Analyse	00	00	00				00		
Evaluate	00	00	00				00		
Create	00	00	00				00		

Sample Questions for Course Outcome Assessment**

Course Outcome 1

- **1.** Show that Laplace transform of $\frac{1}{\sqrt{t}}$ is $\frac{\sqrt{\pi}}{s}$.
- **2.** Identify the inverse Laplace transform of $\log \left(\frac{s^2 + 1}{(s-1)^2} \right)$.
- 3. Discuss any three properties of Laplace transforms.

Course Outcome 2

- **1.** Apply Laplace transform solve $y''+9y=\delta\left(t-\frac{\pi}{2}\right)$, y(0)=2, y'(0)=0.
- **2.** By using Laplace transform, solve $x''(t) + 3x'(t) + 2x(t) = 2(t^2 + t + 1)$; with x(0) = 2, x'(0) = 0.
- 3. Apply convolution theorem, Solve the Voltera integral equation of the second kind $y(t) \int\limits_0^t y(\tau) \sin(t-\tau) d\tau = t \ .$

Course Outcome 3

1. An elastic membrane in the x_1 x_2 plane with boundary circle $x_1^2 + x_2^2 = 1$ is stretched so that a point P; (x_1, x_2) goes over into the point Q; (y_1, y_2) given by $y_1 = 5x_1 + 3x_2$ $y_2 = 3x_1 + 5x_2$

Find the principal directions that is the directions of the position vector X of P for which the direction of the position vector Y of Q is the same or exactly opposite.

Predict the boundary circle take under this deformation?

- **2.** Discover the type of conic section the following quadratic form represents and transform it to principal axes: $Q = 17x_1^2 30x_1x_2 + 17x_2^2 = 128$.
- 3. Diagonalize the matrix $\begin{bmatrix} 6 & 0 & 0 \\ 12 & 2 & 0 \\ 21 & -6 & 9 \end{bmatrix}$

Course Outcome 4

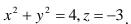
- **1.** Reduce to first order and solve y''-y'=0
- **2.** Compute the general solution for $y''+y'+(\pi^2+1/4)y=e^{-x/2}\sin \pi x$
- **3.** Solve $(x^2D^2 4xD 6)y = c$

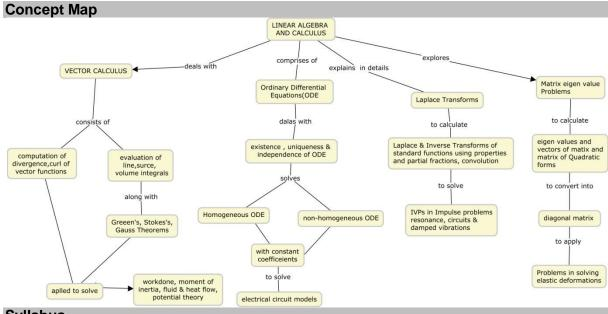
Course Outcome 5

- **1.** Predict the value of $div(curl\vec{F})$
- **2.** If ϕ_1 and ϕ_2 are scalar point functions and \overrightarrow{F} is a vector point function such that $\phi_1 \overrightarrow{F} = \nabla \phi_2$ then identify $\overrightarrow{F}.curl \overrightarrow{F}$.
- **3.** Estimate $curl \vec{v}$, where $\vec{v} = [e^{-z^2}, e^{-x^2}, e^{-y^2}]$.

Course Outcome 6

- **1.** Predict the work done by the force $\vec{F} = [y^2, -x^2]$ acting on a particle in $y = 4x^2$ from (0.0) to (1.4).
- **2.** Compute the amount of fluid that crosses the surface in a flow per unit time at any one instant, if the velocity field is $\vec{v} = y\vec{\iota} + x\vec{j} + z\vec{k}$ over the boundary of the region enclosed by the paraboloid $z = 1 x^2 y^2$ and the plane z = 0.
- **3.** Apply Stokes theorem to compute $\int_{C} \vec{F} \cdot \vec{r'} ds_{\text{Where}} \vec{F} = [y, xz^3, -zy^3]_{\text{and}} C_{\text{is circle}}$





Syllabus

LAPLACE TRANSFROMS: Laplace transform, Linearity, First Shifting theorem – Transforms of derivatives and integrals, ODEs – Unit step function, Second shifting theorem – Short Impulses, Dirac's delta function, partial fractions – Convolution, Integral Equations – Differentiation and integration of transforms. MATRIX EIGEN VALUE PROBLEM: The Matrix Eigen value Problem, Determining Eigenvalues and Eigenvectors – Some Applications of Eigen value Problems – Symmetric, Skew symmetric and orthogonal matrices – Eigen bases, Diagonalization, Quadratic forms. ORDINARY DIFFERENTIAL EQUATION: Homogeneous Linear ODEs of second order – Homogeneous Linear ODEs with constant coefficients – Euler Cauchy Equation – Existence and uniqueness of solutions, Wronskian - Nonhomogeneous ODE – Modelling: Electric Circuits- Solution by Variation of Parameters. VECTOR CALCULUS: Divergence of a Vector Field- Curl of a Vector Field-Line Integrals- Path independence of line integrals- Green's Theorem in the plane- Surface Integrals- Triple Integrals, Divergence Theorem of Gauss- Applications of the Divergence Theorem- Stoke's Theorem.

Learning Resources

- 1. Erwin Kreszig, "Advanced Engineering Mathematics", 10th edition, Wiley, 2017.
 - a. Laplace transforms : [sections 6.1,6.2,6.3,6.4,6.5,6.6]
 - b. Matrix eigen value problem : [sections 8.1,8.2,8.3,8.4]
 - c. Ordinary differential equations: [sections 2.1,2.2,2.5,2.6,2.7,2.9,2.10]
 - d. Vector calculus : [sections 9.8.9.9,10.1,10.2,10.4,10.6, 10.7,10.8,10.9]
- 2. Peter V.O'Neil, "Advanced Engineering Mathematics", 7th edition, Cengage Learning, 2017.
- 3. Glyn James, "Advanced Modern Engineering Mathematics", Pearson Education, New Delhi, 2016.
- 4. Jain R.K. and Iyengar S.R.K., "Advanced Engineering Mathematics", Narosa Publications, New Delhi, 3rd Edition, 2007.
- 5. Made Easy Team, Engineering Mathematics, Made Easy Publications, 2018.

Course Contents and Lecture Schedule

Module	Topic	No. of	Course
No.		Hours	Outcome
1.	LAPLACE TRANSFORMS		
1.1	Laplace Transform. Linearity. First Shifting Theorem (s-Shifting)	2	CO1
1.2	Transforms of Derivatives and Integrals. ODEs	2	CO2
1.3	Unit Step Function (Heaviside Function). Second Shifting Theorem (<i>t</i> -Shifting)	1	CO1
1.4	Short Impulses. Dirac's Delta Function. Partial Fractions	1	CO1
1.5	Convolution. Integral Equations	2	CO2
1.6	Differentiation and integration of transforms	1	CO1
2	MATRICES EIGEN VALUE PROBLEMS		
2.1	Determining Eigenvalues and Eigenvectors	2	CO3
2.2	Some Applications of Eigenvalue Problems	1	CO3
2.3	Symmetric, Skew-Symmetric, and Orthogonal Matrices	2	CO3
2.4	Eigenbases. Diagonalization.	2	CO3
2.5	Quadratic Forms	2	CO3
3	ORDINARY DIFFERENTIAL EQUATION		
3.1	Homogeneous Linear ODEs of Second Order	2	CO4
3.2	Homogeneous Linear ODEs with Constant Coefficients	1	CO4
3.3	Euler–Cauchy Equations	1	CO4
3.4	Existence and Uniqueness of Solutions. Wronskian	1	CO4
3.5	Nonhomogeneous ODEs	2	CO4
3.6	Solution by Variation of Parameters	2	CO4
4	VECTOR CALCULUS		
4.1	Divergence and Curl of a Vector Field	2	CO5
4.2	Line Integrals	2	CO6
4.3	Green's Theorem in the Plane	1	CO6
4.4	Surface Integrals	1	CO6
4.5	Triple Integrals. Divergence Theorem of Gauss	1	CO6
4.6	Applications of the Divergence Theorem	1	CO6
4.7	Stoke's Theorem	1	CO6
0	TOTAL No. of Hours	36	

Course Designers

Dr.V.Gnanaraj - <u>vgmat@tce.edu</u>
 Dr.S.Jeyabharathi - <u>sjbmat@tce.edu</u>
 Dr.G.Jothilakshmi - <u>gjlmat@tce.edu</u>
 Dr.C.S.Senthil kumar - <u>kumarstays@tce.edu</u>
 Dr.R.Suresh - <u>suresh080183@tce.edu</u>

18IT220	PROBLEM SOLVING USING	Category	L	Т	Р	Credit
1011 ==0	COMPUTERS	ES	3	0	0	3

The course on problem solving using computers is intended to introduce the students about computational thinking, the methodology of programming with emphasis on modularity and the coding of computer programs. Upon completion of the course, the students would be able to master the principles of interpreted high-level programming and demonstrate significant experience in problem solving

Prerequisite

NIL

Course Outcomes

On the successful completion of the course students will be able to

СО	Course Outcome Statement	Weightage
Number		in %
CO1	Practice the following terms in the context of problem solving by a computer: Problem specification, input-output analysis, algorithm, flowchart, pseudo-code, High level language, assembly language, machine language, and compilation and execution.	10
CO2	Solve the given problem statement using programming concepts such as objects, data types, expression statements, looping and string evaluation	19
CO3	Apply problem solving strategies such as divide and conquer, merging, solving by analogy etc in design of simple applications	19
CO4	Make use of functions, scoping and abstraction in development of simple applications.	11
CO5	Demonstrate mutability and higher order functions using file I/O and exception handling in python.	19
CO6	Take part in software engineering principles like analysis, design, coding, testing and maintenance for the development of engineering applications using python programming.	22

CO Mapping with CDIO Curriculum Framework

СО	TCE	Lea	rning Doma	in Level	CDIO Curricular Components
#	Proficiency Scale	Cognitive	Affective	Psychomotor	(X.Y.Z)
CO1	TPS3	Apply	Value	Mechanism	1.2, 2.4.5, 2.4.6, 2.5.1, 3.1.1, 3.2.1 - 3.2.6, 4.5.3, 4.5.5
CO2	TPS3	Apply	Value	Mechanism	1.2, 2.4.5, 2.4.6, 2.5.1, 3.1.1, 3.2.1 - 3.2.6, 4.5.3, 4.5.5
CO3	TPS3	Apply	Value	Mechanism	1.2, 2.4.5, 2.4.6, 2.5.1, 3.1.1, 3.2.1 - 3.2.6, 4.5.3, 4.5.5
CO4	TPS3	Apply	Value	Mechanism	1.2, 2.4.5, 2.4.6, 2.5.1, 3.1.1, 3.2.1 - 3.2.6, 4.5.3, 4.5.5
CO5	TPS3	Apply	Value	Mechanism	1.2, 2.4.5, 2.4.6, 2.5.1, 3.1.1, 3.2.1 - 3.2.6, 4.5.3, 4.5.5
CO6	TPS4	Analyse	Organise	Complex Overt Responses	1.2, 2.4.5, 2.4.6, 2.5.1, 3.1.1, 3.2.1 - 3.2.6, 4.4.1, 4.5.1, 4.5.3, 4.5.5

Mapping with Programme Outcomes and Programme Specific Outcomes

Cos	PO1	PO2	PO3	PO4	PO5	PO6	PO7	PO8	PO9	PO10	PO11	PO12	PSO1	PSO2	PSO3
CO1	S	М	L									М	М		L
CO2	S	М	L									М	М		L
CO3	S	М	L									М	М		L
CO4	S	М	L									М	М		L
CO5	S	М	L									М	М		L
CO6	S	S	М	L	L			S	S	S	L	М	S	Ĺ	М

S- Strong; M-Medium; L-Low

Assessment Pattern: Cognitive Domain

Cognitive	As	Continu ssessmen		A	ssignmen	it	Terminal Examination	
Levels	1	2	3	1 2 3			Examination	
Remember	20	20	10	-	-	-	10	
Understand	40	30	30	-	-	-	30	
Apply	40	50	60	80	60	30	60	
Analyse	0	0	0	20	40	70	0	
Evaluate	0	0	0	0	0	0	0	
Create	0	0	0	0	0	0	0	

Assessment Pattern: Psychomotor

Psychomotor Skill	Miniproject /Assignment/Practical Component
Perception	-
Set	20
Guided Response	20
Mechanism	40
Complex Overt Responses	20
Adaptation	-
Origination	-

Sample Questions for Course Outcome Assessment

Course Outcome 1 (CO1):

- 1. Differentiate a compiler and interpreter.
- 2. Draw the flowchart for generation of Fibonacci sequence.
- 3. Develop the algorithm for exchange of two variables.

Course Outcome 2 (CO2):

- 1. Show the memory model of variables in python.
- 2. Write a python program to check whether a given number is prime or not using for-else statement.
- 3. Write a python program to read the string with punctuations and print the same string without punctuations.
- 4. Illustrate the steps that python follows in creating a object.

Course Outcome 3 (CO3):

- 1. A company needs a program to figure its weekly payroll. The input data, consisting of each employee's identification number, pay rate, and hours worked, is in the file datafile.dat in secondary storage. The program should input the data for each employee, calculate the weekly wages, save the input information for each employee along with the weekly wages in a file, and display the total wages for the week on the screen, so that the payroll clerk can transfer the appropriate amount into the payroll account. Discuss the problem solving approach you would follow to develop the program.
- 2. Design an algorithm using factoring technique to establish all the primes in first n positive integers.
- 3. In the Company Payroll Program, use means-ends analysis to develop the algorithm for calculating pay. What are the ends in the analysis? What information did we start with and what information did we want to end up with?

Course Outcome 4 (CO4):

- 1. Write a python program to multiply all the numbers in a list.
- 2. Write a python program to calculate the factorial of a number (a non-negative integer). The function accepts the number as an argument.
- 3. Write a python program that Accepts a string and calculate the number of upper case letters and lower case letters.

Course Outcome 5 (CO5):

- 1. Write a python program to read the contents of a text file and to write into another file.
- 2. Show the difference between lists and string in python programming with an example.
- 3. Write a python program to read a word and print the number of letters, vowels, and percentage of vowels in the word using dictionary.
- 4. Store the following data in a list, in a set and in a dictionary

India	USA	UK	Japan
99	1	5	60

Course Outcome 6 (CO6):

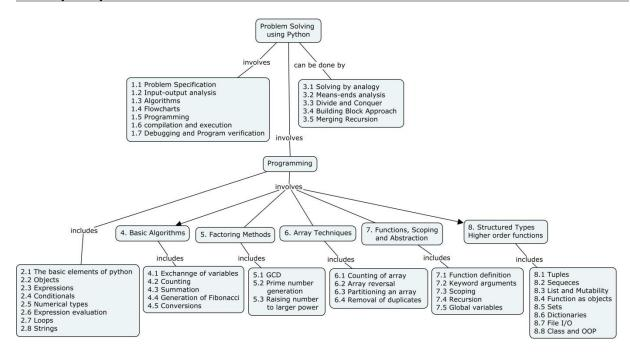
Design and Development of applications like

- a. Encryptor/ Decryptor
- b. Physics problem solver
- c. Sudoku solver
- d. Hospital management system
- e. Random number generator
- f. Electric circuit solver etc.
- g. Scientific Calculator

Mini Project Details: (Team size: 3)

- Problem identification.
- Problem Analysis and Modular design.
- Develop algorithm/pseudo code and draw the flowchart module wise individually.
- Develop programs module level, test and debug individually.
- Integrate the modular programs and present the results in a team.
- Document the above process as a report.

Concept Map



Syllabus

Introduction to Problem Solving – Problem Specification, input-output analysis, Algorithms – Design and Analysis, Implementation of Algorithms, Flowcharts, Programming – High level languages, language translators, syntax, semantics, compilation and execution, Debugging and Program verification.

Fundamentals of Python – The basic elements of python – objects – expressions – assignment statement – arithmetic operators – operator precedence – boolean expression – conditionals – numerical types – expression evaluation – float representation – loops – for loop – nested loops – break and continue – strings – indexing and slicing strings

Problem Solving Techniques – Solving by analogy, Means-ends analysis, Divide and Conquer, Building Block Approach – Merging Recursion

Basic Algorithms – Exchange of variables, Counting, Summation of set of numbers, Generation of Fibonacci sequence, Number to character conversion.

Factoring Methods – Greatest Common Divisor of two integers, Generation of Prime numbers, raising number to larger power

Array Techniques – Counting of array elements, array reversal, partitioning an array, removal of duplicates in an array

Functions, scoping and Abstraction – Function definition – keyword arguments and default values – scoping – specifications – recursion – Fibonacci numbers – palindromes – global variables.

Structured types, Mutability and Higher order functions – tuples – sequences and multiple assignments – list and mutability – mutable sequence – list comprehension – functions as objects – sets – dictionaries – file I/O – exceptions – Classes and Object Oriented Programming

Learning Resources

- 1. John V.Guttag, "Introduction to Computation and Programming Using Python: With Application to Understanding Data", Prentice-Hall International publishers, Second Edition, 2017.
- 2. R.G.Dromey, "How to solve it by Computers", Pearson Education India , First Edition, 2008
- 3. ReemaThareja, "Python Programming using problem solving Approach", Oxford University, Higher Education Oxford University Press, First edition, 2017.
- 4. E. Bala gurusamy, "Introduction to Computing and Problem Solving using Python", Mcgraw Higher Ed, First Edition, 2016.
- 5. Allen B. Downey, "Think Python: How to Think Like a Computer Scientist", Updated for Python 3, Shroff/O'Reilly Publishers, Second Edition, 2016.
- 6. Robert Sedgewick, Kevin Wayne, Robert Dondero, "Introduction to Programming in Python: An Inter-disciplinary Approach", Pearson India Education Services Pvt. Ltd., First Edition, 2016.
- 7. Mark Lutz, "Learning Python: Powerful Object-Oriented Programming", O'Reilly, Shroff Publishers and Distributors, Fifth Edition, 2013.
- 8. Mark Pilgrim, "Dive into Python 3", Apress, 2009

Course Contents and Lecture Schedule

Module No.	Торіс	No. of Hours	Course Outcome
1.	Introduction to Problem Solving		
1.1	Problem Specification	4	
1.2	Input-output analysis	1	
1.3	Algorithms - Design and Analysis, Implementation of		
1.3	Algorithms	1	CO1
1.4	Flowcharts		COT
1.5	Programming – High level languages, language	1	
1.5	translators, syntax, semantics	ı	
1.6	Compilation and execution	1	
1.7	Debugging and Program verification	1	
2.	Fundamentals of Python		
2.1	The basic elements of python	1	
2.2	Objects	ı	
2.3	Expressions – assignment statement – arithmetic	2	CO2
2.3	operators – operator precedence – Boolean expression		
2.4	Conditionals	1	002
2.5	Numerical types – expression evaluation – float	1	
2.5	representation	ı	
2.6	Loops – for loop – nested loops – break and continue	2	
2.7	Strings – indexing and slicing strings	1	
3.	Problem Solving Techniques		
3.1	Solving by analogy	1	
3.2	Means-ends analysis	1	CO3
3.3	Divide and Conquer	1	003
3.4	Building Block Approach	<u>'</u>	
3.5	Merging Recursion	1	

Module No.	Topic	No. of Hours	Course Outcome
4.	Basic Algorithms	Tiours	Outcome
4.1	Exchange of variables		
4.2	Counting	1	
4.3	Summation of set of numbers		
4.4	Generation of Fibonacci sequence	1	
4.5	Number to character conversion		
5.	Factoring Methods		
5.1	Greatest Common Divisor of two integers	1	
5.2	Generation of Prime numbers	1	
5.3	Raising number to larger power	1	
6.	Array Techniques		
6.1	Counting of array elements		
6.2	Array reversal		
6.3	Partitioning an array	3	
6.4	Removal of duplicates in an array		
7.	Functions, scoping and Abstraction		
7.1	Function definition		
7.2	Keyword arguments and default values	2	
7.3	Scoping – specifications	1	CO4
7.4	Recursion – Fibonacci numbers – palindromes	-	
7.5	Global variables	1	
8	Structured types, Mutability and Higher order functions		
8.1	Tuples	1	
8.2	Sequences and multiple assignments	1	
8.3	List and mutability – mutable sequence – list comprehension	2	CO5
8.4	Functions as objects	4	
8.5	Sets	1	
8.6	Dictionaries	1	
8.7	File I/O – exceptions	1	
8.8	Classes and Object Oriented Programming	1	
Total Lec	ture Hours	36	

Course Designers:

A.Sheik Abdullah asait@tce.edu
 M.Thangavel mtit@tce.edu

18IT230	Operating Systems	Category	L	Т	Р	Credit
	. 5 ,	PC	3	0	0	3

The major objective of this course is to introduce basic concepts and principles of Windows, Linux, and Unix operating systems which include memory management, device management, process management, and file management. The students will able to understand the insights about the security issues and advancements.

Prerequisite

• NIL

Course Outcomes

On the successful completion of the course students will be able to

CO	Course Outcome Statement	Weightage*** in %
Number		7 7
CO1	Describe the Structure, Process creation, Thread management,	22
	Security measures and advancements in OS.	
CO2	Experiment the multiprogramming and time sharing behaviour	14
	with various scheduling strategies.	
CO3	Identify the various classical synchronization problems with its	19
	implementation.	
CO4	Illustrate the deadlock mechanism in resource sharing and infer	31
	memory management using paging algorithms.	
CO5	Interpret the mechanisms adopted for I/O and file systems in	14
	distributed applications.	

CO Mapping with CDIO Curriculum Framework

CO	TCE	Learning Domain	n Level		CDIO Curricular
#	Proficiency	Cognitive	Affective	Psychomotor	Components
	Scale				(X.Y.Z)
CO1	TPS2	Understand	Respond	-	1.2,2.3.1,2.3.2
CO2	TPS3	Apply	Value	Guided	1.2,2.3.1,2.3.2,2.3.3
				Response	,2.3.4,4.3.2
					4.3.3
CO3	TPS3	Apply	Value	Guided	1.2,2.3.1,2.3.2,2.3.3
				Response	,2.3.4,3.2.4,4.3.2
					4.3.3
CO4	TPS3	Apply	Value	Guided	1.2,2.3.1,2.3.2,2.3.3
				Response	,2.3.4,3.2.4,4.3.2
					4.3.3
CO5	TPS2	Understand	Respond	-	1.2,2.3.1,2.3.2

Mapping with Programme Outcomes and Programme Specific Outcomes

Mapping with Programme Outcomes and Programme Specific Outcomes															
Cos	PO1	PO2	PO3	PO4	PO5	PO6	PO7	PO8	PO9	PO10	PO11	PO12	PSO1	PSO2	PSO3
CO1	М	L											L		
CO2	S	М	L		М				S	S		M	M	L	М
CO3	S	М	L		M				S	S		M	M	L	М
CO4	S	М	L		М				S	S		M	M	L	М
CO5	М	L										M	L		L

S- Strong; M-Medium; L-Low

Assessment Pattern: Cognitive Domain								
Cognitive	Continuous Assessme Tests			•	Terminal			
Levels	1	2	3	Examinati on				
Remember	-	ı	-	-	1	-	10	
Understand	50	40	30	20	20	20	30	
Apply	50	60	70	80	80	80	60	
Analyse	0	0	0	-	1	-	0	
Evaluate	0	0	0	-		-	0	
Create	0	0	0		-	-	0	

Assessment Pattern: Psychomotor

7.00000mont i duorini i oyonomoto.						
Psychomotor Skill	Miniproject/Assignment/Practical Component					
Perception	-					
Set	30					
Guided Response	70					
Mechanism	-					
Complex Overt Responses	-					
Adaptation	-					
Origination	-					

Sample Questions for Course Outcome Assessment**

Course Outcome1 (CO1):

- 1. List out three main purposes of an operating system?
- 2. State the purpose of system calls.
- 3. Illustrate the working principles of OS System calls with an example.

Course Outcome2 (CO2):

1. Consider the following set of process, with the length of the CPU-burst time given in milliseconds:

Process	Burst time	Arrival time	Priority
P1	5	3	3
P2	7	1	2
P3	3	2	0
P4	4	4	1

Sketch Gantt charts for the above processes using FCFS, SJF, shortest-remaining-time-first and RR (quantum=1) scheduling and choose the optimized scheduling algorithms.

2. Consider the following set of process, with the length of the CPU-burst time given in milliseconds:

Process	Burst Time
P1	5
P2	7
P3	3
P4	4

^{** (2} to 3 at the cognitive level of course outcome)

- Sketch the Gantt charts for the above processes using FCFS, SJF, shortest-remaining-time-first and RR (quantum=1) scheduling. Judge the effects of average waiting time of all algorithms.
- 3. Show which scheduling algorithm is best for the following input, P1 (BT 3), P2 (BT 6), P3 (BT 7) arrival Time same for all the above.

Course Outcome3 (CO3):

- 1. Construct a monitor that implements semaphore for Dining Philosopher problem.
- 2. Consider a system with three chef processes and one agent process. Each chef continuously prepares a dish. But to prepare a dish, the chef needs three ingredients: SPICE(S), WATER (W), and VEGETABLES (V). One of the chef processes has S, another has W, and the third has V. The agent has an infinite supply of all three ingredients. The agent places two of the ingredients on the table. The chef who has the remaining ingredient then makes the dish, signalling the agent on completion. The agent then puts out another two of the three ingredients, and the cycle repeats. Develop a pseudo code to synchronize the agent and the chef.
- 3. Develop the algorithm for any classical Synchronization Problem with semaphore.

Course Outcome4 (CO4):

1. Assume the snapshot, Find the need and safe state if process requests P1(0,1,0) P2(1,0,0) P3(0,0,0) and estimate whether the requests are granted/denied.

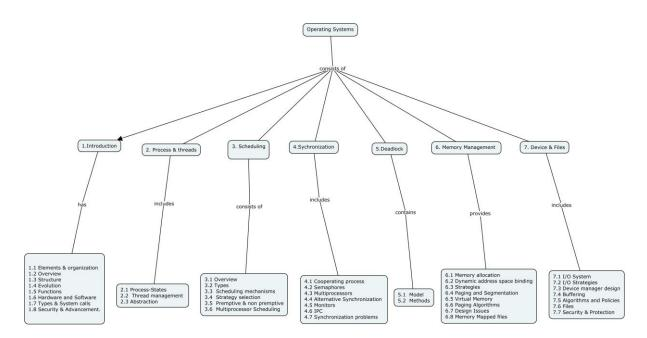
Р	Max	Current	Availability
P1	5,3,2	2,3,0	3,2,2
P 2	1,4,3	1,2,1	
P 3	6,1,2	3,0,1	

- 2. Suppose the head of moving-head disk with 250 tracks, numbered 0 to 249 is currently serving a request at track 50. If the queue of requests is kept in the order 190, 240,43, 110, 15, 132, 72, 68,210. Identify the total head movement to satisfy these requests for FCFS,SSTF,C-SCAN disk scheduling algorithms?
- 3. Consider the following page reference string 1,2,3,4,2,1,5,6,1,2,3,7,6,3,1,4,2,3. Identify the page faults which occur for the following page replacement algorithms assuming three and four frames? (Hint: all frames are initially empty).
 - (i) FIFO
 - (ii) LRU
 - (iii) OPTIMAL.

Course Outcome 5 (CO5):

- 1. Illustrate the I/O mechanism involved (polling & Interrupt) in the device driver when invoking the statement fp = fopen("c:\test.txt","r/w") where fp is the FILE pointer.
- 2. Illustrate Hardware Buffering need in Device Management.
- 3. Explain the implications of virtualization for disaster recovery.

Concept Map



Syllabus

Introduction: Computer System – Elements and Organization, Operating System Overview- Structure, Evolution, Functions, Hardware and Software Support for OS, kernel Types, System Calls, Security measures and Advancements in OS.

Process and Threads: Process - States, Thread management - Unix & Windows, Process and Thread abstraction.

Scheduling: Overview, Multiprogramming and Time Sharing, Scheduling mechanisms, Strategy selection, Non-pre-emptive and Pre-emptive strategies, Multiprocessor Scheduling. Case Study: Implementing the scheduler in UNIX and Windows using scripting, Thread Scheduling (example using POSIX threads).

Synchronization: Cooperating process, Semaphores, Shared memory multiprocessors, Alternative Synchronization primitives, Monitors, Inter-process Communication, Classical Synchronization problems, Case Study: Implementation - Bounded Buffer Problem, Reader's Writer's Problem, Dining Philosopher's Problem.

Deadlock: System Deadlock Model, Prevention, Avoidance, Detection and Recovery.

Memory Management: Memory allocation, Dynamic address space binding ,memory management strategies-Paging and Segmentation, Virtual Memory, Static and dynamic paging algorithms, Design Issues of Paging Systems, Memory Mapped files.

Device and File Management: - I/O System, I/O Strategies, Device manager design, Buffering, Disk Scheduling Algorithms and Policies, File – Files Overview, Directories, Implementing Directories, Security and Protection mechanism.

Learning Resources

- Silberschatz, Greg Gagne, Peter B. Galvin, "Operating System Concepts", 8th Edition, Wiley, 2014.
- Garry Nutt, Nabenduchaki, SarmistaNeogy, "Operating Systems", 3rd Edition, Pearson Education, 2009.
- William Stallings, "Operating systems Internal and Design Principles", 6th Edition, Pearson Education, 2009.

- Randal Bryant, "Computer Systems: A Programmer's Perspective", 3rd Edition, David O'Halloran, Prentice Hall, 2016.
- Andrew Tanenbaum, "Modern Operating Systems", 4th Edition, Addison Wesley, 2015.
- H M Deitel, P J Deitel and D R Choffnes, "Operating Systems", 3rd Edition, Pearson Education, 2004.

	ucation, 2004.		
	Contents and Lecture Schedule		
Mod	Topic	No. of	Course
ule		Hours	Outcome
No.			
1	Introduction		1
1.1	Computer System – Elements and Organization		
1.2	Operating System Overview	11	
1.3	Structure		
1.4	Evolution	1	CO1
1.5	Functions	'	
1.6	Hardware and Software Support for OS		
1.7	kernel Types, System calls	1	
1.8	Security measures and Advancements in OS	1	
2	Process and Threads		•
2.1	Process-States	1	
2.2	Thread management - Unix & Windows	1	CO1
2.3	Process and Thread abstraction	2	
3	Scheduling		
3.1	Overview		
3.2	Multiprogramming and Time Sharing	1	
3.3	Scheduling mechanisms	. 1	
3.4	Strategy selection	1	CO2
3.5	Non-pre-emptive and Pre-emptive strategies	<u>'</u>	
3.6	Multiprocessor Scheduling	1	
3.0	Case Study: Implementing the scheduler in Unix and	I	
	Windows using scripting, Thread Scheduling (example		
	using POSIX threads).	1	
4	Synchronization	<u>'</u>	
4.1	Cooperating process	1	
4.2	Semaphores	ı	_
4.3	Shared memory multiprocessors		
4.4	Alternative Synchronization primitives	2	CO3
	Monitors	2	003
4.5			
4.6	Inter-process Communication	1	
4.7	Classical Synchronization problems	l	
	Case Study: Implementation - Bounded Buffer Problem,	2	
-	Reader's Writer's Problem, Dining Philosopher's Problem	3	
5 5.1	Deadlock System Deadlock Model	2	
	System Deadlock Model	2	CO4
5.2	Prevention, Avoidance, Detection and Recovery.	3	CO4
6	Memory Management		
6.1	Memory allocation		
6.2	Dynamic address space binding		
6.3	Memory management strategies	_	
6.4	Paging and Segmentation	2	1
6.5	Virtual Memory	1	- 004
6.6	Static and dynamic paging algorithms	1	CO4

6.7	Design Issues of Paging Systems	1	
6.8	Memory Mapped files.	1	
7	Device and File Management		
7.1	I/O System	1	CO5
7.2	I/O Strategies		
7.3	Device manager design		
7.4	Buffering	1	
7.5	Disk Scheduling Algorithms and Policies	2	
7.6	File – Files Overview, Directories, Implementation		
7.7	Security and Protection mechanism	1	
	Total Lectures	36	

Course Designers:

C.Santhiya <u>csit@tce.edu</u>
 K.Indira <u>kiit@tce.edu</u>

18IT240	COMPUTER ORGANIZATION AND	Category	L	Т	Р	Credit
1011210	DESIGN	PC	3	0	0	3

The main objective of this course is to make the students understand the basic building blocks of computers, logic gates, combinational and sequential circuits and to conceptualize the basics of computer organizational and architectural issues.

Prerequisite

NIL

Course Outcomes

On the successful completion of the course students will be able to

CO	Course Outcome Statement	Weightage***
Number		in %
CO1	Describe representation of numbers and characters in a computer.	8
CO2	Apply Combinational and Sequential circuit design procedure for a given scenario with the knowledge of Boolean expression and Logic gates.	34
CO3	Explain the basic structure of a computer, instruction types and addressing modes.	17
CO4	Apply MIPS instruction set to write an Assembly level language program for simple applications	11
CO5	Identify the type of hazard in a given sequence of instructions and the methods to overcome it.	16
CO6	Describe storage and retrieval of information from memory and hard drives.	14

CO Mapping with CDIO Curriculum Framework

5	apping with c	Dio Garricaia	···· · · · · · · · · · · · · · · · · ·	V	
CO	TCE	Learn	ing Domain	Level	CDIO Curricular Components
#	Proficiency	Cognitive	Affective	Psychomotor	(X.Y.Z)
	Scale)		,	
CO1	TPS2	Understand	Respond	Guided	1.2,2.3.2
				Response	
CO2	TPS3	Apply	Value	Mechanism	1.2,2.3.1,3.1.1,3.2.4
CO3	TPS2	Understand	Respond	Guided	1.2,2.3.1,
				Response	
CO4	TPS3	Apply	Value	Mechanism	1.2, 3.1.1,3.2.4,4.5.3
CO5	TPS3	Apply	Value	Mechanism	1.2,2.3.4
CO6	TPS2	Understand	Respond	Guided	1.2
				Response	

Mapping with Programme Outcomes and Programme Specific Outcomes

	<u> </u>							- <u>J</u>							
Cos	PO	PO	PO	PO	PO	PO	PO	PO	PO	PO1	PO1	PO1	PSO	PSO	PSO
	1	2	3	4	5	6	7	8	9	0	1	2	1	2	3
CO1	M	L											L		
CO2	S	М	L					М	М	М			M		L
CO3	M	L											L		
CO4	S	М	L		L			М	М	М			M	L	L
CO5	S	М	L										M		
CO6	M	L											Ĺ		

S- Strong; M-Medium; L-Low

AssessmentF	Pattern: C	ognitive	Domain				
	Cor	ntinuous <i>i</i>	Assessment	Α	ssignme		
Cognitive	ve Tests		sts			Terminal	
Levels	1	2	3	1	2	3	Examination
Remember	20	20	20	ı	-	-	10
Understand	30	30	30	ı	-	-	40
Apply	50	50	50	100	100	100	50
Analyse	0	0	0	-	-	-	0
Evaluate	0	0	0	-	-	-	0
Create	0	0	0	-	-	-	0

AssessmentPattern: Psychomot	or
Psychomotor Skill	Miniproject/Assignment/Practical Component
Perception	20
Set	20
Guided Response	60
Mechanism	-
Complex Overt Responses	-
Adaptation	-
Origination	-

Sample Questions for Course Outcome Assessment**

Course Outcome1 (CO1):

1. Do the following conversions

(934.89)₁₀ to Binary

(101.111)₂ to decimal

(939AB)₁₆ to decimal

(86.37)₁₀ into octal

- 2. Describe Binary codes
- 3. Show that Excess-3 code and 2421 code are self-complementing

Course Outcome2 (CO2):

- 1. Simplify the following Boolean Expression using K Map $F(a,b,c,d) = \sum_{i=1}^{n} (1,2,4,5,6,7,8,11,12,14) + \sum_{i=1}^{n} (3,10,14)$
- $F(a,b,c,d) = \sum (1, 2, 4, 5, 6, 7,8, 11, 12, 14) + \sum (3, 10, 13)$
- 2. Simplify the following Boolean Expression using Boolean theorems and postulates and construct the logical circuit.

F(p,q,r,s) = pqrs + p"qrs + pq"rs" + pq"rs" + pqrs" + pqrs"

3. Simplify the following using QuineMc-Cluskymethod.. Construct the logic circuit for the expression

 $F(w, x, y, z) = \sum_{x \in \mathbb{Z}} 0,1,2,4,5,7,9,12,14,15.$

Course Outcome3 (CO3):

1. Describe the different addressing modes.

^{** (2} to 3 at the cognitive level of course outcome)

- 2. Explain the steps involved in the execution of a complete instruction.
- 3. Distinguish between different Instruction formats.

Course Outcome 4 (CO4):

- 1. Apply MIPS instruction set and write a simple Assembly level language program for finding the factorial of a number.
- 2. write a MIPS program for doing addition of n floating point numbers.
- 3. Convert the following code to assembly language program.

```
For (i = 1; i <= n; ++i)
{ printf("%d, ", t1);
nextTerm = t1 + t2;
t1 = t2;
t2 = nextTerm; }
```

Course Outcome 5 (CO5):

- 1. Illustrate how the pipelining improves the performance of computers.
- 2. Identify the type of hazard in executing the following sequence of instructions and determine the ways to overcome that.

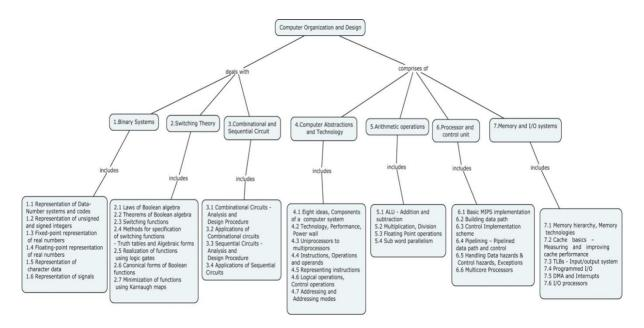
```
DIV R1, R2, R6
ADD R1, R2, R3
SUB R3, R4, R5
```

3. Demonstrate Instruction Hazard with an example.

Course Outcome6 (CO6):

- 1. A byte addressable computer has a small data cache capable of holding 8 32-bitwords. Eaach cache block consists of one 32-bit word. When a given program is executed the processor reads data from the following sequence of hex addresses: 200,204,208,2FO,200,204,218,21C,24C
 - a. Show the contents of the cache at the end of each pass through this loop if a directly mapped cache is used. Compute the hit ratio.
 - b. Repeat the problem for an associative-mapped cache that uses the LRU replacement algorithm.
 - c. Repeat the problem for a four-way-set-associative cache.
- 2. A block-set-associative cache consists of a total of 64 blocks divided into 4-block sets. The main memory contains 4096 blocks, each consisting of 128 words.
 - a. How many bits are there in the main memory address?
 - b. How many bits are there in each of the TAG, SET and WORD fields?
- 3. Explain data transfer using DMA.

Concept Map



Syllabus

Binary Systems: Representation of Data- Number systems and codes, Representation of unsigned and signed integers, Fixed-point representation of real numbers, Floating-point representation of real numbers, Representation of character data, Representation of signals.

Switching Theory: Laws of Boolean algebra, Theorems of Boolean algebra, Switching functions, Methods for specification of switching functions – Truth tables and Algebraic forms, Realization of functions using logic gates. Simplification of Boolean Expressions and Functions: Algebraic methods, Canonical forms of Boolean functions, Minimization of functions using Karnaugh maps.

Combinational and Sequential Circuits: Analysis and Design procedure of Combinational and Sequential Circuits, Applications of Combinational and Sequential Circuits.

Computer Abstractions and Technology: Eight ideas, Components of a computer system, Technology, Performance, Power wall, Uniprocessors to multiprocessors, Instructions, Operations and operands, Representing instructions, Logical operations, Control operations, Addressing and Addressing modes.

Arithmetic operations: ALU – Addition and subtraction, Multiplication, Division, Floating Point operations, Sub word parallelism.

Processor and Control Unit: Basic MIPS implementation, Building data path, Control Implementation scheme. **Pipelining** – Pipelined data path and control, Handling Data hazards & Control hazards, Exceptions. Multicore processors.

Memory and I/O Systems: Memory hierarchy, Memory technologies, Cache basics – Measuring and improving cache performance. Input/output system, Programmed I/O,DMA and Interrupts, I/O processors

Case Study on Recent Processors

Learning Resources

1. Morris Mano M. "Digital Design:with an Introduction to Verilog HDL:", Pearson Education, Fifth Edition, 2013

- 2. David A. Patterson and John L. Hennessey, "Computer Organization and Design", Morgan Kaufmann, Elsevier, Fifth edition, 2014.
- 3. https://www.coursera.org/learn/digital-systems
- 4. http://nptel.ac.in/courses/106103068/ Course Name: Computer Organization and Architecture

Module No. Binary Systems No. of Hours Course Outcome 1 Binary Systems 1 Course Outcome 1.1 Representation of Data-Number systems and codes 1 1 1.2 Representation of unsigned and signed integers 1 1 1.3 Fixed-point representation of real numbers 1 1 1.4 Floating-point representation of real numbers 1 1 1.5 Representation of signals 1 1 2. Switching Theory 1 1 2.1 Laws of Boolean algebra 1 1 2.5 Realization of Incridice wising pressions and Functions 1 1	Course Contents and Lecture Schedule						
1.1 Representation of Data- Number systems and codes 1 1.2 Representation of unsigned and signed integers 1 1.3 Fixed-point representation of real numbers 1 1.4 Floating-point representation of real numbers 1 1.5 Representation of character data 1 1.6 Representation of signals 2 2 Switching Theory 1 2.1 Laws of Boolean algebra 1 2.2 Theorems of Boolean algebra 1 2.3 Switching functions 1 1 Methods for specification of switching functions – Truth tables and Algebraic Forms 1 2.5 Realization of functions using logic gates 1 2.6 Simplification of Boolean Expressions and Functions 2 2.6 Simplification of Boolean Expressions and Functions 3 2.7 Canonical forms of Boolean functions 1 2.8 Minimization of functions using Karnaugh maps 1 2.9 Combinational and Sequential Logic 3 3.1 Combinational Circuits – Analysis and Design Procedure 2 3.2 Applications of Combinational circuits 1 3.3 Sequential Circuits – Analysis and Design Procedure 2 3.4 Applications of Sequential circuits 1 4 Computer Abstractions and Technology 1 4.1 Eight ideas, Components of a computer system 1 4.2 Technology, Performance, Power wall 1 4.3 Uniprocessors to multiprocessors 1 4.4 Instructions, Operations and operands 1 4.5 Representing instructions 1 4.6 Logical operations, Control operations 1 4.7 Addressing and Addressing modes 1 5 Arithmetic operations 1 5 Arithmetic operations 1 5 Arithmetic operations 1 6 Processor and control unit 1 6.1 Basic MIPS implementation 1 6.2 Building data path 1 6.3 Control Implementation scheme 1 6.4 Pipelining – Pipelined data path and control 1 6.5 Handling Data hazards & Control hazards, Exceptions 2 6.6 Multicore Processors 1 7 Memory and I/O systems 1	Module	Topic	No. of	Course			
1.1 Representation of Data- Number systems and codes 1.2 Representation of unsigned and signed integers 1.3 Fixed-point representation of real numbers 1.4 Floating-point representation of real numbers 1.5 Representation of character data 1.6 Representation of character data 2. Switching Theory 2.1 Laws of Boolean algebra 2.2 Theorems of Boolean algebra 2.3 Switching functions 1 Methods for specification of switching functions — Truth tables and Algebraic Forms 2.5 Realization of functions using logic gates 3 Simplification of Boolean Expressions and Functions 2.6 Algebraic methods 2.7 Canonical forms of Boolean functions 3 Combinational and Sequential Logic 3.1 Combinational and Sequential Logic 3.2 Applications of Combinational circuits 3.2 Applications of Combinational circuits 4 Computer Abstractions and Technology 4.1 Eight ideas, Components of a computer system 4.2 Technology, Performance, Power wall 4.3 Uniprocessors to multiprocessors 4.4 Instructions, Operations and operands 4.5 Representing instructions 5.1 ALU – Addition and subtraction 5.2 Multiplication, Division 5.1 ALU – Addition and subtraction 5.2 Multiplication, Division 5.3 Floating Point operations 5.4 Sub word parallelism 6.6 Processor and control unit 6.7 Basic MIPS implementation scheme 6.8 Building data path 6.9 Multipore and IVO systems	No.		Hours	Outcome			
1.2 Representation of unsigned and signed integers 1.3 Fixed-point representation of real numbers 1.4 Floating-point representation of real numbers 1.5 Representation of character data 1.6 Representation of signals 2 Switching Theory 2.1 Laws of Boolean algebra 2.2 Theorems of Boolean algebra 2.3 Switching functions 1 Methods for specification of switching functions — Truth tables and Algebraic Forms 2.5 Realization of functions using logic gates 3 Simplification of Boolean Expressions and Functions 2.6 'Algebraic methods 2.7 Canonical forms of Boolean functions 2.8 Minimization of functions using Karnaugh maps 3 Combinational and Sequential Logic 3.1 Combinational Circuits — Analysis and Design Procedure 2.3 Applications of Combinational circuits 3.3 Sequential Circuits — Analysis and Design Procedure 2.3.4 Applications of Sequential circuits 3.5 Sequential Circuits — Analysis and Design Procedure 4.1 Eight ideas, Components of a computer system 4.2 Technology, Performance, Power wall 4.2 Technology, Performance, Power wall 4.3 Uniprocessors to multiprocessors 4.4 Instructions, Operations and operands 4.5 Representing instructions 4.6 Logical operations, Control operations 4.7 Addressing and Addressing modes 5.1 ALU — Addition and subtraction 5.2 Multiplication, Division 5.3 Floating Point operations 5.4 Sub word parallelism 6 Processor and control unit 6.1 Basic MIPS implementation 6.2 Building data path 6.3 Control Implementation scheme 7 Memory and I/O systems	1	Binary Systems					
1.3 Fixed-point representation of real numbers 1.4 Floating-point representation of real numbers 1.5 Representation of character data 1.6 Representation of character data 2 Switching Theory 2.1 Laws of Boolean algebra 2.2 Theorems of Boolean algebra 1.3 Switching functions 1 Methods for specification of switching functions — Truth tables and Algebraic Forms 2.5 Realization of functions using logic gates 3 Simplification of Boolean Expressions and Functions 2.6 :Algebraic methods 2.7 Canonical forms of Boolean functions 2.8 Minimization of functions using Karnaugh maps 1 Combinational and Sequential Logic 3.1 Combinational and Sequential Logic 3.2 Applications of Combinational circuits 3.3 Sequential Circuits — Analysis and Design Procedure 2 3.2 Applications of Sequential circuits 3.3 Sequential Circuits — Analysis and Design Procedure 2 3.4 Applications of Sequential circuits 4 Computer Abstractions and Technology 4.1 Eight ideas, Components of a computer system 4.2 Technology, Performance, Power wall 4.3 Uniprocessors to multiprocessors 4.4 Instructions, Operations and operands 4.5 Representing instructions 4.6 Logical operations, Control operations 5 Arithmetic operations 6 Processor and control unit 6 Processors 1 Multioper Processors 1 Memory and I/O systems	1.1	Representation of Data- Number systems and codes	1				
1.4 Floating-point representation of real numbers 1.5 Representation of character data 1.6 Representation of signals 2 Switching Theory 2.1 Laws of Boolean algebra 2.2 Theorems of Boolean algebra 3. Switching functions 4.1 Methods for specification of switching functions — Truth 4.2 tables and Algebraic Forms 2.5 Realization of functions using logic gates 3 Simplification of Boolean Expressions and Functions 2.6 Simplification of Boolean Expressions and Functions 2.7 Canonical forms of Boolean functions 2.8 Minimization of functions using Karnaugh maps 3 Combinational and Sequential Logic 3.1 Combinational Circuits — Analysis and Design Procedure 3.2 Applications of Combinational circuits 3.3 Sequential Circuits — Analysis and Design Procedure 2.3.4 Applications of Sequential circuits 4 Computer Abstractions and Technology 4.1 Eight ideas, Components of a computer system 4.2 Technology, Performance, Power wall 4.3 Uniprocessors to multiprocessors 4.4 Instructions, Operations and operands 4.5 Representing instructions 4.6 Logical operations, Control operations 5.1 ALU — Addition and subtraction 5.1 ALU — Addition and subtraction 5.2 Multiplication, Division 5.3 Floating Point operations 5.4 Sub word parallelism 6 Processor and control unit 6.1 Basic MIPS implementation 6.2 Building data path 6.3 Control Implementation scheme 7 Memory and I/O systems	1.2	Representation of unsigned and signed integers	1	CO1			
1.4 Floating-point representation of real numbers 1.5 Representation of character data 1.6 Representation of signals 2 Switching Theory 2.1 Laws of Boolean algebra 2.2 Theorems of Boolean algebra 3 Switching functions 4 tables and Algebraic Forms 4.4 tables and Algebraic Forms 5.5 Realization of functions using logic gates 8 Simplification of Boolean Expressions and Functions 2.6 :Algebraic methods 2.7 Canonical forms of Boolean functions 2.8 Minimization of functions using Karnaugh maps 3 Combinational Circuits — Analysis and Design Procedure 3.1 Combinational Circuits — Analysis and Design Procedure 2.3.4 Applications of Sequential circuits 4 Computer Abstractions and Technology 4.1 Eight ideas, Components of a computer system 4.2 Technology, Performance, Power wall 4.3 Uniprocessors to multiprocessors 4.4 Instructions, Operations and operands 4.5 Representing instructions 4.6 Logical operations, Control operations 5.1 ALU — Addition and subtraction 5.1 ALU — Addition and subtraction 5.2 Multiplication, Division 5.3 Floating Point operations 5.4 Sub word parallelism 6 Processor and control unit 6.1 Basic MIPS implementation 6.2 Building data path 6. Control Implementation scheme 7 Memory and I/O systems	1.3	Fixed-point representation of real numbers					
1.5 Representation of character data 1 1.6 Representation of signals 2 Switching Theory 2.1 Laws of Boolean algebra 1 2.2 Theorems of Boolean algebra 1 2.3 Switching functions 1 Methods for specification of switching functions — Truth tables and Algebraic Forms 1 2.4 tables and Algebraic Forms 1 2.5 Realization of functions using logic gates 1 Simplification of Soolean Expressions and Functions 1 2.6 :Algebraic methods 1 2.7 Canonical forms of Boolean functions 1 2.8 Minimization of functions using Karnaugh maps 1 3 Combinational and Sequential Logic 2 3.1 Combinational Analysis and Design Procedure 2 3.2 Applications of Combinational circuits 1 4 Applications of Sequential circuits 1 4 Computer Abstractions and Design Procedure 2 3.4 Applications of Sequential circuits 1	1.4						
2.1 Laws of Boolean algebra 1 2.2 Theorems of Boolean algebra 1 2.3 Switching functions 1 2.4 tables and Algebraic Forms 1 2.4 tables and Algebraic Forms 1 2.5 Realization of functions using logic gates 1 2.6 Simplification of Boolean Expressions and Functions 1 2.6 Agebraic methods 1 2.7 Canonical forms of Boolean functions 1 2.8 Minimization of functions using Karnaugh maps 1 3.1 Combinational Circuits – Analysis and Design Procedure 2 3.1 Combinational Circuits – Analysis and Design Procedure 2 3.2 Applications of Sequential circuits 1 4.3 Applications of Sequential circuits 1 4.1 Eight ideas, Components of a computer system 1 4.2 Technology, Performance, Power wall 1 4.3 Uniprocessors to multiprocessors 1 4.4 Instructions, Operations and operands 1	1.5		1				
2.1 Laws of Boolean algebra 1 2.2 Theorems of Boolean algebra 1 2.3 Switching functions 1 2.4 tables and Algebraic Forms 1 2.5 Realization of functions using logic gates 1 2.5 Realization of functions using logic gates 1 2.6 Simplification of Boolean Expressions and Functions 1 2.6 Canonical forms of Boolean functions 1 2.7 Canonical forms of Boolean functions 1 2.8 Minimization of functions using Karnaugh maps 1 3 Combinational Circuits – Analysis and Design Procedure 2 3.1 Combinational Circuits – Analysis and Design Procedure 2 3.2 Applications of Sequential circuits 1 4.3 Applications of Sequential circuits 1 4.1 Eight ideas, Components of a computer system 1 4.2 Technology, Performance, Power wall 1 4.3 Uniprocessors to multiprocessors 1 4.4 Instructions, Operations and operands 1 <td>1.6</td> <td>Representation of signals</td> <td></td> <td></td>	1.6	Representation of signals					
2.1 Laws of Boolean algebra 2.2 Theorems of Boolean algebra 2.3 Switching functions Methods for specification of switching functions – Truth tables and Algebraic Forms 2.5 Realization of functions using logic gates Simplification of Boolean Expressions and Functions 2.6 :Algebraic methods 2.7 Canonical forms of Boolean functions 2.8 Minimization of functions using Karnaugh maps 3 Combinational and Sequential Logic 3.1 Combinational Circuits – Analysis and Design Procedure 3.2 Applications of Combinational circuits 3.3 Sequential Circuits – Analysis and Design Procedure 2.3.4 Applications of Sequential circuits 4 Computer Abstractions and Technology 4.1 Eight ideas, Components of a computer system 4.2 Technology, Performance, Power wall 4.3 Uniprocessors to multiprocessors 4.4 Instructions, Operations and operands 4.5 Representing instructions 4.6 Logical operations, Control operations 4.7 Addressing and Addressing modes 5 Arithmetic operations 5.1 ALU – Addition and subtraction 5.2 Multiplication, Division 5.3 Floating Point operations 5.4 Sub word parallelism 6 Processor and control unit 6.5 Basic MIPS implementation 6.2 Building data path 6.3 Control Implementation scheme 6.4 Pipelining – Pipelined data path and control 6.5 Handling Data hazards & Control hazards, Exceptions 7 Memory and I/O systems	2	Switching Theory					
2.2 Theorems of Boolean algebra 2.3 Switching functions Methods for specification of switching functions – Truth tables and Algebraic Forms 2.5 Realization of functions using logic gates Simplification of Boolean Expressions and Functions 2.6 :Algebraic methods 2.7 Canonical forms of Boolean functions 2.8 Minimization of functions using Karnaugh maps 1 3 Combinational and Sequential Logic 3.1 Combinational Circuits – Analysis and Design Procedure 2 3.2 Applications of Combinational circuits 1 3.3 Sequential Circuits – Analysis and Design Procedure 2 3.4 Applications of Sequential circuits 1 4 Computer Abstractions and Technology 4.1 Eight ideas, Components of a computer system 4.2 Technology, Performance, Power wall 4.3 Uniprocessors to multiprocessors 1 4.4 Instructions, Operations and operands 1 4.5 Representing instructions 1 4.6 Logical operations, Control operations 1 4.7 Addressing and Addressing modes 5 Arithmetic operations 5.1 ALU – Addition and subtraction 5.2 Multiplication, Division 5.3 Floating Point operations 5.4 Sub word parallelism 6 Processor and control unit 6.1 Basic MIPS implementation 6.2 Building data path 6.3 Control Implementation scheme 6.4 Pipelining – Pipelined data path and control 6.5 Handling Data hazards & Control hazards, Exceptions 7 Memory and I/O systems	2.1			1			
2.3 Switching functions 1 Methods for specification of switching functions – Truth tables and Algebraic Forms 1 2.5 Realization of functions using logic gates	2.2		1				
Methods for specification of switching functions — Truth tables and Algebraic Forms 1 2.5 Realization of functions using logic gates Simplification of Boolean Expressions and Functions 2.6 :Algebraic methods 1 2.7 Canonical forms of Boolean functions 1 2.8 Minimization of functions using Karnaugh maps 1 3 Combinational and Sequential Logic 3.1 Combinational Circuits — Analysis and Design Procedure 2 3.2 Applications of Combinational circuits 1 3.3 Sequential Circuits — Analysis and Design Procedure 2 3.4 Applications of Sequential circuits 1 4 Computer Abstractions and Technology 4.1 Eight ideas, Components of a computer system 4.2 Technology, Performance, Power wall 4.3 Uniprocessors to multiprocessors 1 4 4.4 Instructions, Operations and operands 1 4.5 Representing instructions 1 4.6 Logical operations, Control operations 1 4.7 Addressing and Addressing modes 1 4.7 Addressing and Addressing modes 1 5.1 ALU — Addition and subtraction 1 5.2 Multiplication, Division 1 5.3 Floating Point operations 1 5.4 Sub word parallelism 1 6 Processor and control unit 6.1 Basic MIPS implementation 1 6.2 Building data path 6.3 Control Implementation scheme 1 6.5 Handling Data hazards & Control hazards, Exceptions 2 6.6 Multicore Processors 1 Memory and I/O systems 1 1 1 1 1 1 1 1 1	2.3		1				
2.4 tables and Algebraic Forms 1 2.5 Realization of functions using logic gates Simplification of Boolean Expressions and Functions 1 2.6 :Algebraic methods 1 2.7 Canonical forms of Boolean functions 1 2.8 Minimization of functions using Karnaugh maps 1 3 Combinational and Sequential Logic 3.1 3.1 Combinational Circuits – Analysis and Design Procedure 2 3.2 Applications of Combinational circuits 1 3.3 Sequential Circuits – Analysis and Design Procedure 2 3.4 Applications of Sequential circuits 1 4 Computer Abstractions and Technology 4.1 Eight ideas, Components of a computer system 1 4.2 Technology, Performance, Power wall 4.3 Uniprocessors to multiprocessors 1 4.4 Instructions, Operations and operands 1 4.5 Representing instructions 1 4.6 Logical operations, Control operations 1 5.1 ALU – Addition and							
2.5 Realization of functions using logic gates Simplification of Boolean Expressions and Functions 2.6 :Algebraic methods 2.7 Canonical forms of Boolean functions 1 2.8 Minimization of functions using Karnaugh maps 1 3 Combinational and Sequential Logic 3.1 Combinational Circuits – Analysis and Design Procedure 2.3.2 Applications of Combinational circuits 1.3 Sequential Circuits – Analysis and Design Procedure 2.3.4 Applications of Sequential circuits 1.4 Computer Abstractions and Technology 4.1 Eight ideas, Components of a computer system 1.4.2 Technology, Performance, Power wall 4.3 Uniprocessors to multiprocessors 1.4 Instructions, Operations and operands 1.5 Representing instructions 1.6 Logical operations, Control operations 1.7 Addressing and Addressing modes 1.5 Arithmetic operations 1.5 Arithmetic operations 1.5 Alu – Addition and subtraction 1.5 Sub word parallelism 1.5 Basic MIPS implementation 1.5 Basic MIPS implementation 1.5 Basic MIPS implementation 1.5 Handling Data hazards & Control hazards, Exceptions 1.5 Handling Data hazards & Control hazards, Exceptions 1.5 Memory and I/O systems	2.4		1				
Simplification of Boolean Expressions and Functions 2.6 :Algebraic methods 2.7 Canonical forms of Boolean functions 2.8 Minimization of functions using Karnaugh maps 3 Combinational and Sequential Logic 3.1 Combinational Circuits – Analysis and Design Procedure 3.2 Applications of Combinational circuits 3.3 Sequential Circuits – Analysis and Design Procedure 2.3.4 Applications of Sequential circuits 4 Computer Abstractions and Technology 4.1 Eight ideas, Components of a computer system 4.2 Technology, Performance, Power wall 4.3 Uniprocessors to multiprocessors 4.4 Instructions, Operations and operands 4.5 Representing instructions 4.6 Logical operations, Control operations 4.7 Addressing and Addressing modes 5 Arithmetic operations 5.1 ALU – Addition and subtraction 5.2 Multiplication, Division 5.3 Floating Point operations 5.4 Sub word parallelism 6 Processor and control unit 6.1 Basic MIPS implementation 6.2 Building data path 6.3 Control Implementation scheme 1 CO5 6.4 Pipelining – Pipelined data path and control 6.5 Handling Data hazards & Control hazards, Exceptions 7 Memory and I/O systems	2.5						
2.6 :Algebraic methods 1 2.7 Canonical forms of Boolean functions 1 2.8 Minimization of functions using Karnaugh maps 1 3 Combinational and Sequential Logic 1 3.1 Combinational Circuits – Analysis and Design Procedure 2 3.2 Applications of Combinational circuits 1 3.3 Sequential Circuits – Analysis and Design Procedure 2 3.4 Applications of Sequential circuits 1 4 Computer Abstractions and Technology 4 4.1 Eight ideas, Components of a computer system 1 4.2 Technology, Performance, Power wall 1 4.3 Uniprocessors to multiprocessors 1 4.4 Instructions, Operations and operands 1 4.5 Representing instructions 1 4.6 Logical operations, Control operations 1 5.1 ALU – Addition and subtraction 1 5.1 ALU – Addition and subtraction 1 5.2 Multiplication, Division 1 <td< td=""><td></td><td></td><td></td><td>CO2</td></td<>				CO2			
2.7 Canonical forms of Boolean functions 1 2.8 Minimization of functions using Karnaugh maps 1 3 Combinational and Sequential Logic 2 3.1 Combinational Circuits – Analysis and Design Procedure 2 3.2 Applications of Combinational circuits 1 3.3 Sequential Circuits – Analysis and Design Procedure 2 3.4 Applications of Sequential circuits 1 4 Computer Abstractions and Design Procedure 2 3.4 Applications of Sequential circuits 1 4 Computer Abstractions and Design Procedure 2 3.4 Applications of Sequential circuits 1 4 Computer Abstractions and Design Procedure 2 4.1 Eight ideas, Components of a computer system 1 4.2 Technology, Performance, Power wall 1 4.2 Technology, Performance, Power wall 1 4.2 Technology, Performance, Power wall 1 4.5 Representing instructions 1 4.5 Representing instructions	2.6		1				
2.8 Minimization of functions using Karnaugh maps 3 Combinational and Sequential Logic 3.1 Combinational Circuits – Analysis and Design Procedure 3.2 Applications of Combinational circuits 3.3 Sequential Circuits – Analysis and Design Procedure 2.3.4 Applications of Sequential circuits 4 Computer Abstractions and Technology 4.1 Eight ideas, Components of a computer system 4.2 Technology, Performance, Power wall 4.3 Uniprocessors to multiprocessors 1 Lyiprocessors to multiprocessors 1 Lyiprocessors to multiprocessors 1 Logical operations, Operations and operands 1 Logical operations, Control operations 1 Logical operations, Control operations 1 Logical operations 5 Arithmetic operations 5 Arithmetic operations 5 Arithmetic operations 5 Arithmetic operations 5 Sub word parallelism 5 Sub word parallelism 6 Processor and control unit 6 Basic MIPS implementation 6 Processor and control unit 6.1 Basic MIPS implementation 6 Pipelining – Pipelined data path and control 6.4 Pipelining Data hazards & Control hazards, Exceptions 7 Memory and I/O systems			1	1			
3 Combinational and Sequential Logic 3.1 Combinational Circuits – Analysis and Design Procedure 3.2 Applications of Combinational circuits 3.3 Sequential Circuits – Analysis and Design Procedure 3.4 Applications of Sequential circuits 4 Applications of Sequential circuits 4 Computer Abstractions and Technology 4.1 Eight ideas, Components of a computer system 4.2 Technology, Performance, Power wall 4.2 Technology, Performance, Power wall 4.3 Uniprocessors to multiprocessors 1 4.4 Instructions, Operations and operands 1 4.5 Representing instructions 1 4.6 Logical operations, Control operations 1 5.1 ALU – Addition and subtraction 1 5.1 ALU – Addition and subtraction 1 5.2 Multiplication, Division 1 5.3 Floating Point operations 1 5.4 Sub word parallelism 1 6 Processor and control unit 1 <	2.8		1	1			
3.1 Combinational Circuits – Analysis and Design Procedure 3.2 Applications of Combinational circuits 3.3 Sequential Circuits – Analysis and Design Procedure 2. 3.4 Applications of Sequential circuits 4 Computer Abstractions and Technology 4.1 Eight ideas, Components of a computer system 4.2 Technology, Performance, Power wall 4.3 Uniprocessors to multiprocessors 1 Uniprocessors to multiprocessors 4.4 Instructions, Operations and operands 4.5 Representing instructions 4.6 Logical operations, Control operations 4.7 Addressing and Addressing modes 5 Arithmetic operations 5.1 ALU – Addition and subtraction 5.2 Multiplication, Division 5.3 Floating Point operations 5.4 Sub word parallelism 6 Processor and control unit 6.1 Basic MIPS implementation 6.2 Building data path 6.3 Control Implementation scheme 6.4 Pipelining – Pipelined data path and control 6.5 Handling Data hazards & Control hazards, Exceptions 7 Memory and I/O systems		ů i		1			
3.2 Applications of Combinational circuits 1 3.3 Sequential Circuits – Analysis and Design Procedure 2 3.4 Applications of Sequential circuits 1 4 Computer Abstractions and Technology 4.1 Eight ideas, Components of a computer system 1 4.2 Technology, Performance, Power wall 4.3 Uniprocessors to multiprocessors 1 4.4 Instructions, Operations and operands 1 4.5 Representing instructions 1 4.6 Logical operations, Control operations 1 4.7 Addressing and Addressing modes 1 5.1 ALU – Addition and subtraction 1 5.1 ALU – Addition and subtraction 1 5.2 Multiplication, Division 1 5.3 Floating Point operations 1 5.4 Sub word parallelism 1 6 Processor and control unit 1 6.1 Basic MIPS implementation 1 6.2 Building data path 1 6.			2				
3.3 Sequential Circuits – Analysis and Design Procedure 3.4 Applications of Sequential circuits 4 Computer Abstractions and Technology 4.1 Eight ideas, Components of a computer system 4.2 Technology, Performance, Power wall 4.3 Uniprocessors to multiprocessors 4.4 Instructions, Operations and operands 4.5 Representing instructions 4.6 Logical operations, Control operations 4.7 Addressing and Addressing modes 5 Arithmetic operations 5.1 ALU – Addition and subtraction 5.2 Multiplication, Division 5.3 Floating Point operations 5.4 Sub word parallelism 6 Processor and control unit 6.1 Basic MIPS implementation 6.2 Building data path 6.3 Control Implementation scheme 6.4 Pipelining – Pipelined data path and control 6.5 Handling Data hazards & Control hazards, Exceptions 7 Memory and I/O systems							
3.4 Applications of Sequential circuits 4 Computer Abstractions and Technology 4.1 Eight ideas, Components of a computer system 4.2 Technology, Performance, Power wall 4.3 Uniprocessors to multiprocessors 1 Logical operations, Operations and operands 4.5 Representing instructions 4.6 Logical operations, Control operations 4.7 Addressing and Addressing modes 5 Arithmetic operations 5.1 ALU – Addition and subtraction 5.2 Multiplication, Division 5.3 Floating Point operations 5.4 Sub word parallelism 6 Processor and control unit 6.1 Basic MIPS implementation 6.2 Building data path 6.3 Control Implementation scheme 6.4 Pipelining – Pipelined data path and control 6.5 Handling Data hazards & Control hazards, Exceptions 7 Memory and I/O systems				=			
4.1 Eight ideas, Components of a computer system 4.2 Technology, Performance, Power wall 4.3 Uniprocessors to multiprocessors 4.4 Instructions, Operations and operands 4.5 Representing instructions 4.6 Logical operations, Control operations 4.7 Addressing and Addressing modes 5 Arithmetic operations 5.1 ALU – Addition and subtraction 5.2 Multiplication, Division 5.3 Floating Point operations 5.4 Sub word parallelism 6 Processor and control unit 6.1 Basic MIPS implementation 6.2 Building data path 6.3 Control Implementation scheme 6.4 Pipelining – Pipelined data path and control 6.5 Handling Data hazards & Control hazards, Exceptions 7 Memory and I/O systems				=			
4.1 Eight ideas, Components of a computer system 4.2 Technology, Performance, Power wall 4.3 Uniprocessors to multiprocessors 4.4 Instructions, Operations and operands 4.5 Representing instructions 4.6 Logical operations, Control operations 4.7 Addressing and Addressing modes 5 Arithmetic operations 5.1 ALU – Addition and subtraction 5.2 Multiplication, Division 5.3 Floating Point operations 5.4 Sub word parallelism 6 Processor and control unit 6.1 Basic MIPS implementation 6.2 Building data path 6.3 Control Implementation scheme 6.4 Pipelining – Pipelined data path and control 6.5 Handling Data hazards & Control hazards, Exceptions 7 Memory and I/O systems							
4.2Technology, Performance, Power wall4.3Uniprocessors to multiprocessors14.4Instructions, Operations and operands14.5Representing instructions14.6Logical operations, Control operations14.7Addressing and Addressing modes15Arithmetic operations15.1ALU – Addition and subtraction15.2Multiplication, Division15.3Floating Point operations15.4Sub word parallelism16Processor and control unit6.1Basic MIPS implementation16.2Building data path16.3Control Implementation scheme16.4Pipelining – Pipelined data path and control16.5Handling Data hazards & Control hazards, Exceptions26.6Multicore Processors17Memory and I/O systems	4.1		1				
4.3Uniprocessors to multiprocessors14.4Instructions, Operations and operands14.5Representing instructions14.6Logical operations, Control operations14.7Addressing and Addressing modes15Arithmetic operations15.1ALU – Addition and subtraction15.2Multiplication, Division15.3Floating Point operations15.4Sub word parallelism16Processor and control unit16.1Basic MIPS implementation16.2Building data path16.3Control Implementation scheme16.4Pipelining – Pipelined data path and control16.5Handling Data hazards & Control hazards, Exceptions26.6Multicore Processors17Memory and I/O systems		·					
4.4Instructions, Operations and operands14.5Representing instructions14.6Logical operations, Control operations14.7Addressing and Addressing modes15Arithmetic operations15.1ALU – Addition and subtraction15.2Multiplication, Division15.3Floating Point operations15.4Sub word parallelism16Processor and control unit16.1Basic MIPS implementation16.2Building data path16.3Control Implementation scheme16.4Pipelining – Pipelined data path and control16.5Handling Data hazards & Control hazards, Exceptions26.6Multicore Processors17Memory and I/O systems	4.3		1	1			
4.5 Representing instructions 1 4.6 Logical operations, Control operations 1 4.7 Addressing and Addressing modes 1 5 Arithmetic operations 1 5.1 ALU – Addition and subtraction 1 5.2 Multiplication, Division 1 5.3 Floating Point operations 1 5.4 Sub word parallelism 1 6 Processor and control unit 1 6.1 Basic MIPS implementation 1 6.2 Building data path 1 6.3 Control Implementation scheme 1 6.4 Pipelining – Pipelined data path and control 1 6.5 Handling Data hazards & Control hazards, Exceptions 2 6.6 Multicore Processors 1 7 Memory and I/O systems			1	CO3			
4.6Logical operations, Control operations14.7Addressing and Addressing modes15Arithmetic operations15.1ALU – Addition and subtraction15.2Multiplication, Division15.3Floating Point operations15.4Sub word parallelism16Processor and control unit16.1Basic MIPS implementation16.2Building data path16.3Control Implementation scheme16.4Pipelining – Pipelined data path and control16.5Handling Data hazards & Control hazards, Exceptions26.6Multicore Processors17Memory and I/O systems			1	=			
4.7 Addressing and Addressing modes 5 Arithmetic operations 5.1 ALU – Addition and subtraction 5.2 Multiplication, Division 5.3 Floating Point operations 5.4 Sub word parallelism 6 Processor and control unit 6.1 Basic MIPS implementation 6.2 Building data path 6.3 Control Implementation scheme 6.4 Pipelining – Pipelined data path and control 6.5 Handling Data hazards & Control hazards, Exceptions 7 Memory and I/O systems		1 0	1	=			
5 Arithmetic operations 5.1 ALU – Addition and subtraction 5.2 Multiplication, Division 5.3 Floating Point operations 5.4 Sub word parallelism 6 Processor and control unit 6.1 Basic MIPS implementation 6.2 Building data path 6.3 Control Implementation scheme 6.4 Pipelining – Pipelined data path and control 6.5 Handling Data hazards & Control hazards, Exceptions 7 Memory and I/O systems			1				
5.1ALU – Addition and subtraction15.2Multiplication, Division15.3Floating Point operations15.4Sub word parallelism16Processor and control unit16.1Basic MIPS implementation16.2Building data path16.3Control Implementation scheme16.4Pipelining – Pipelined data path and control16.5Handling Data hazards & Control hazards, Exceptions26.6Multicore Processors17Memory and I/O systems							
5.2Multiplication, Division15.3Floating Point operations15.4Sub word parallelism16Processor and control unit16.1Basic MIPS implementation16.2Building data path16.3Control Implementation scheme16.4Pipelining – Pipelined data path and control16.5Handling Data hazards & Control hazards, Exceptions26.6Multicore Processors17Memory and I/O systems			1	CO4			
5.3 Floating Point operations 5.4 Sub word parallelism 6 Processor and control unit 6.1 Basic MIPS implementation 6.2 Building data path 6.3 Control Implementation scheme 6.4 Pipelining – Pipelined data path and control 6.5 Handling Data hazards & Control hazards, Exceptions 6.6 Multicore Processors 7 Memory and I/O systems			1				
5.4 Sub word parallelism 6 Processor and control unit 6.1 Basic MIPS implementation 6.2 Building data path 6.3 Control Implementation scheme 6.4 Pipelining – Pipelined data path and control 6.5 Handling Data hazards & Control hazards, Exceptions 7 Memory and I/O systems	_		1	=			
6 Processor and control unit 6.1 Basic MIPS implementation 1 6.2 Building data path 6.3 Control Implementation scheme 1 6.4 Pipelining – Pipelined data path and control 1 6.5 Handling Data hazards & Control hazards, Exceptions 2 6.6 Multicore Processors 1 7 Memory and I/O systems		<u> </u>	1	=			
6.1 Basic MIPS implementation 6.2 Building data path 6.3 Control Implementation scheme 6.4 Pipelining – Pipelined data path and control 6.5 Handling Data hazards & Control hazards, Exceptions 7 Memory and I/O systems			<u> </u>				
6.2 Building data path 6.3 Control Implementation scheme 1 6.4 Pipelining – Pipelined data path and control 1 6.5 Handling Data hazards & Control hazards, Exceptions 2 6.6 Multicore Processors 1 7 Memory and I/O systems		Basic MIPS implementation	1	=			
6.3 Control Implementation scheme 1 CO5 6.4 Pipelining – Pipelined data path and control 1 6.5 Handling Data hazards & Control hazards, Exceptions 2 6.6 Multicore Processors 1 7 Memory and I/O systems		·	•				
6.4 Pipelining – Pipelined data path and control 1 6.5 Handling Data hazards & Control hazards, Exceptions 2 6.6 Multicore Processors 1 7 Memory and I/O systems		Ŭ i	1	CO5			
6.5 Handling Data hazards & Control hazards, Exceptions 2 6.6 Multicore Processors 1 7 Memory and I/O systems			<u>·</u> 1	1			
6.6 Multicore Processors 1 7 Memory and I/O systems				1			
7 Memory and I/O systems	-			1			
			1	1			

7.0	Total Lectures	36	
7.6	I/O processors		
7.5	DMA and Interrupts	1	
7.4	Programmed I/O	1	
7.3	TLBs – Input/output system	1	CO6
7.2	performance	1	
	Cache basics – Measuring and improving cache		

Course Designers:

D.Tamilvelvi dtamilselvi@tce.edu
 K.V.Uma kvuit@tce.edu
 R.Parkavi rpit@tce.edu

18IT260	ESSENTIALS OF INFORMATION	Category	L	Т	Р	Credit
	TECHNOLOGY	PC	2	0	2	3

The course outlines the emerging computing technologies for building enterprise applications. The course introduces basic web design concepts using HTML, Javascript and PHP scripting techniques

Prerequisite

Nil

Course Outcomes

On the successful completion of the course students will be able to

CO	Course Outcome Statement	Weightage
Number		in %
CO1	Summarize the need of Computing for Business Organizations and the use of various software and hardware interfaces	8
CO2	Explain the architecture and uses of different computing technologies	13
CO3	Describe the licensing and Copyright Laws for Software Applications	4
CO4	Practice HTML and CSS for designing simple web pages	25
CO5	Develop and demonstrate simple Web Applications with client side scripting	25
CO6	Develop and execute simple Web Applications with server side scripting	25

CO Mapping with CDIO Curriculum Framework

СО	TCE	Learn	ing Domain	Level	CDIO Curricular Components
#	Proficiency Scale	Cognitive	Affective	Psychomotor	(X.Y.Z)
CO1	TPS2	Understand	Respond	Guided Response	1.2, 3.1.1, 3.2.1-3.2.6
CO2	TPS2	Understand	Respond	Guided Response	1.2, 3.1.1, 3.2.1-3.2.6
CO3	TPS2	Understand	Respond	Guided Response	1.2, 2.5.1
CO4	TPS3	Apply	Value	Mechanism	1.2, 2.4.5, 2.4.6, 2.5.1, 3.1.1, 3.2.1 – 3.2.6, 4.5.3, 4.5.5
CO5	TPS3	Apply	Value	Mechanism	1.2, 2.4.5, 2.4.6, 2.5.1, 3.1.1, 3.2.1 – 3.2.6, 4.5.3, 4.5.5
CO6	TPS3	Apply	Value	Mechanism	1.2, 2.4.5, 2.4.6, 2.5.1, 3.1.1, 3.2.1 – 3.2.6, 4.5.3, 4.5.5

Mapping with Programme Outcomesand Programme Specific Outcomes

COs	PO1	PO2	PO3	PO4	PO5	PO6	PO7	PO8	PO9	РО	PO11	PO12	PSO1	PSO2	PSO3
										10					
CO1	М	L				L			S	S			L	L	L
CO2	М	L							S	S			L		L
CO3	М	L						S					L		L
CO4	S	М	L		L	L		L	S	S		S	М	L	М
CO5	S	M	L		L	L		L	S	S		S	M	L	М
CO6	S	М	Ĺ		Ĺ	Ĺ		Ĺ	S	S		S	M	Ĺ	М

S- Strong; M-Medium; L-Low

Assessment Pattern: Cognitive Domain									
Cognitive Levels	A	Contin ssessme		Model Examination	Practical Component/	Terminal Examinatio n			
	1	2	3		Observation				
Remember	10	10	10	0	0	10			
Understand	30	30	30	0	20	30			
Apply	60	60	60	100	80	60			
Analyse	0	0	0	0	0	0			
Evaluate	0	0	0	0	0	0			
Create	0	0	0	0	0	0			

Assessment Pattern: Psychomotor					
Psychomotor Skill	Mini-project/Practical Component/Observation				
Perception	-				
Set	20				
Guided Response	30				
Mechanism	50				
Complex Overt Responses	-				
Adaptation	-				
Origination	-				

Sample Questions for Course Outcome Assessment

Course Outcome 1 (CO1):

- 1. Discuss the use of Information Systems for an Enterprise Application
- 2. Explain the Electronic Data Interchange process across systems
- 3. Describe Transaction Processing of an Enterprise Application

Course Outcome 2 (CO2):

- 1. Explain different types and topology of Networks
- 2. Discuss different wired and wireless technologies
- 3. Compare and contrast Client-Server and Distributed Computing

Course Outcome 3 (CO3):

1. Discuss Information Technology Act formed by India

- 2. Explain IT Policies and Standards required for Enterprise Applications
- 3. Differentiate Copyright and Licensing

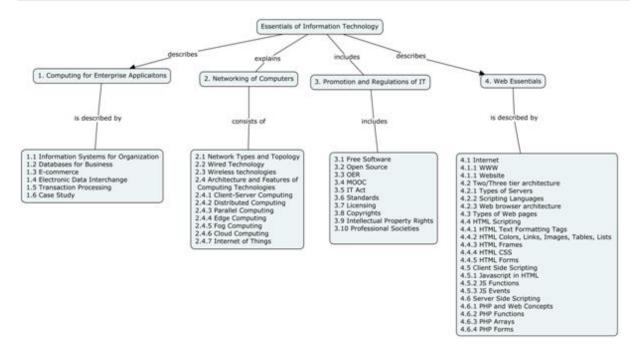
Course Outcome 4 (CO4):

- 1. Design simple web document using text formatting HTML elements and attributes
- 2. Develop simple website using HTML Tags and CSS
- 3. Design your bio-data using suitable HTML tags

Course Outcome 5 (CO5):

- 1. Write Javascript program for input form validations
- 2. Write Javascript event handling function to check whether the page is loaded or not
- 3. Write Javascript event handling function to check whether the button is clicked or not **Course Outcome 6 (CO6):**
- 1. Design simple web application using suitable HTML, Javascript and PHP scripting
- 2. Write PHP function to print the values present in the array in tabular format
- 3. Design simple information retrieval system using HTML, Javascript and PHP

Concept Map



Syllabus

Computing for Enterprise Applications: Information Systems for Organization – Databases for Business – E-commerce – Electronic Data Interchange – Transaction Processing –**Case Study**– Enterprise Applications in Healthcare, Finance, Transport, Education, Society, Agriculture, Governance

Networking of Computers: Network – Types, Topology, Wired, Wireless technologies – Bluetooth, WiFi, ZigBee, GPS, GSM **Architecture and Features of Computing Technologies** – Client-Server Computing, Distributed Computing, Parallel Computing, Edge Computing, Fog Computing, Cloud Computing, Internet of Things

Promotion and Regulations of IT: Free Software – Open Source Software – Open Educational Resources (OER) – Massive Open Online Courses (MOOC) – IT Act – Standards – Licensing – Copyrights – Intellectual Property Rights – Professional Societies

Web Essentials: Internet – WWW – Website – Two/Three tier architecture – Types of Servers – Application Server, Web Server, Database Server – Scripting Languages – Web browser architecture – Types of Web pages – static and dynamic –**HTML Scripting** – Elements, Attributes, Headings, Paragraphs, Text Formatting, Colors, Links, Images, Tables, Lists, Frames – CSS – inline, internal, external – Forms **Client Side Scripting** –Javascript in HTML – Functions, Events, Forms **Server Side Scripting** PHP and Web Concepts – Functions – Arrays – Forms

Learning Resources

- 1. V.Rajaraman, "Introduction to Information Technology", PHI Learning, 3rd edition, 2018
- 2. Robin Nixon, "Learning PHP, MySQL & Javascript with jQuery, CSS, HTML5", 4th edition, O'Reilly, 2015.
- 3. Kenneth Laudon, "Essentials of MIS: Computer Science, Information Technology", Study Guide, 10th edition, Content Technologies Inc, 2017
- 4. Timothy O'Leary, Linda O'Leary, Daniel O'Leary, "Computing Essentials", 26th Edition, McGraw Hill Education, 2017.
- 5. Online Course: Information Technology Essentials https://www.udemy.com/information-technology-essentials/
- 6. Website Reference MariaDB: https://mariadb.org/

Course C	Contents and Lecture Schedule			
Module	Tonio	No. of	Course	
No	Topic	Hours	Outcome	
1	Computing for Enterprise Applications			
1.1	Information Systems for Organization			
1.2	Databases for Business	1	CO1	
1.3	E-commerce			
1.4	Electronic Data Interchange		COT	
1.5	Transaction Processing	1		
1.6	Case Study			
2	Networking of Computers			
2.1	Network Types and Topology	1		
2.2	Wired Technology	•		
2.3	Wireless Technology (Bluetooth, WiFi, Zigbee, GPS, GSM)	1		
2.4	Architecture and Features of Computing Technologies			
2.4.1	Client Server Computing		CO2	
2.4.2	Distributed Computing	1		
2.4.3	Parallel Computing			
2.4.4	Edge Computing			
2.4.5	Fog Computing	4		
2.4.6	Cloud Computing	1		
2.4.7	Internet of Things			
3	Promotion and Regulations of IT			
3.1	Free Software	1	CO3	
3.2	Open Source Software	ı	COS	

3.3	Open Educational Resources (OER)		
3.4	Massive Open Online Courses (MOOC)		
3.5	IT Act		
3.6	Standards		
3.7	Licensing		
3.8	Copyrights	- 1	
3.9	Intellectual Property Rights		
3.10	Professional Societies		
4	Web Essentials		
4.1	Internet		
4.1.1	WWW	1	
4.1.2	Website	ı ı	
4.2	Two/Three tier Architecture		
4.2.1	Types of Servers – Application, Web, Database		
4.2.2	Scripting Languages		
4.2.3	Web Browser Architecture	1	CO4
4.3	Types of Web pages – Static, Dynamic		
4.4	HTML Scripting		
4.4.1	HTML Text Formatting tags		
4.4.2	HTML Lists, Tables, Images, Links	1	
4.4.3	HTML Forms, Frames		
4.4.4	HTML CSS	2	
4.5	Client Side Scripting		
4.5.1	Javascript in HTML	1	
4.5.2	JS Functions	2	CO5
4.5.3	JS Events	2	
4.6	Server Side Scripting		
4.6.1	PHP – Web Concepts	2	
4.6.2	PHP Functions		CO6
4.6.3	PHP Arrays	2	000
4.6.4	PHP Forms	2	
	Total No. of Lecture Hours	24	

List of Experiments for Practical Hours

S.No	Description	No. of Hours	Course Outcome
1.	(a). Study of three tier architecture applications (like Online banking, Railways, Healthcare, Facebook,) (b). Study of integrated systems (like ATM machine, Biometric Attendance Systems, Skype,) (c) Study of Web and Mobile Applications (like Mobile banking, WhatsApp,FingerPrint matching App,)	4	CO1,CO2
2.	HTML Web Document Design using Text Formatting, Tables, Lists, Links, Images elements and attributes	2	CO4
3.	(a). HTML Web Document Design using CSS and Graphics (b). HTML Web Document Design using Media and API	2	004
4.	Simple Javascript programs	2	CO5
5.	Javascript forms and Validations	2	003

6.	Javascript Event Handling functions	2	
7.	Simple PHP scripts	2	CO6
8.	Design simple PHP forms with validation	2	000
9.	Mini-Project Design simple information retrieval system using web, PHP and PostgreSQL/MariaDB	6	CO4, CO6
	Total Hours	24	

Course Designers:

P.Karthikeyan karthikit@tce.edu
 A.M.Abirami karthikit@tce.edu

18IT270	PYTHON PROGRAMMING LAB	Category	L	Т	Р	Credit
		PC	0	0	2	1

The purpose of this course is to introduce to students to the field of programming using Python language. The students will be able to enhance their analysing and problem solving skills and use the same for writing programs in Python.

Prerequisite

None

Course Outcomes

On the successful completion of the course students will be able to

CO Number	Course Outcome Statement	Weightage in %
CO1	Make use of Branching, Looping, String, and Functions concepts to develop Python programs for the given problem.	20
CO2	Apply structured types, and file handling to design a solution for a problem of moderate complexity.	18
CO3	Develop simple applications by applying problem solving strategies such as divide and conquer, merging, solving by analogy etc	18
CO4	Examine the given problem to Implement, test and debug the solution using Python programming language.	22
CO5	Interpret the usage of packages and libraries in python programming for problem solving by reducing time and space complexity	22

CO Mapping with CDIO Curriculum Framework

СО	TCE	Lear	ning Doma	in Level	CDIO Curricular
#	Proficiency	Cognitive	Affective	Psychomotor	Components
	Scale				(X.Y.Z)
CO1	TPS3	Apply	Value	Mechanism	1.2, 2.4.5, 2.4.6, 2.5.1, 3.1.1,
					3.2.1 – 3.2.6, 4.5.3, 4.5.5
CO2	TPS3	Apply	Value	Mechanism	1.2, 2.4.5, 2.4.6, 2.5.1, 3.1.1,
					3.2.1 – 3.2.6, 4.5.3, 4.5.5
CO3	TPS3	Apply	Value	Mechanism	1.2, 2.4.5, 2.4.6, 2.5.1, 3.1.1,
					3.2.1 – 3.2.6, 4.5.3, 4.5.5
CO4	TPS4	Analyse	Organise	Complex	1.2, 2.4.5, 2.4.6, 2.5.1, 3.1.1,
				Overt	3.2.1 - 3.2.6, 4.4.1, 4.5.1, 4.5.3,
				Responses	4.5.5
CO5	TPS4	Analyse	Organise	Complex	1.2, 2.4.5, 2.4.6, 2.5.1, 3.1.1,
			_	Overt	3.2.1 - 3.2.6, 4.4.1, 4.5.1, 4.5.3,
				Responses	4.5.5

Марр	Mapping with Programme Outcomes and Programme Specific Outcomes														
Cos	PO1	PO2	PO3	PO4	PO5	PO6	PO7	PO8	PO9	PO10	PO11	PO12	PSO1	PSO2	PSO3
CO1	S	М	L		L			S				М	М	L	L
CO2	S	М	L		L			S				М	М	L	L
CO3	S	М	L		L			S				М	М	L	L
CO4	S	S	М	L	L			S				М	S	L	L
CO5	S	S	М	L	L			S	S	S	L	М	S	L	М

S- Strong; M-Medium; L-Low

Assessment Pattern: Cognitive Domain								
Cognitive Levels	Model Examination	Terminal Examination						
Remember	-	-						
Understand	-	-						
Apply	60	60						
Analyse	40	40						
Evaluate	0	0						
Create	0	0						

Assessment Pattern: Psychomotor						
Psychomotor Skill	Miniproject /Practical Component/Observation					
Perception	-					
Set	10					
Guided Response	20					
Mechanism	40					
Complex Overt Responses	30					
Adaptation	-					
Origination	-					

List of Experiments/Activities with CO Mapping

Exp No.	List of Experiments	No. of Hours	Course Outcome				
1	Simple Programs	4					
2	Branching Programs	2	CO1 CO1				
3	Looping Programs	2	CO1, CO4, CO5				
4	String Programs	2	005				
5	Functions, scoping and Abstraction Programs 2						
6	Structured types and Mutability Programs	2	CO2 CO4				
7	Higher Order Functions	2	CO2, CO4, CO5				
8	File handling with exceptions	2	005				
9	Programs by applying Problem solving techniques	2	CO3, CO4,				
10	Mini-Project	4	CO5				
	Total Hours 24						

Sample Programs (not limited to)

1. Simple Programs

- a. Print the Python version using.
- b. Accepts the radius of a circle from the user and compute the area.
- c. Accepts the user's first and last name and print them in reverse order with a space between them.
- d. Display the first and last colors from the following list. color_list = ["Red","Green","White","Black"]
- e. Accepts an integer (n) and computes the value of n+nn+nnn.
- f. Print the documents (syntax, description etc.) of Python built-in function(s).

2. Branching Programs

- a. Find those numbers which are divisible by 7 and multiple of 5, between 1500 and 2700
- b. Convert temperatures to and from celsius, fahrenheit.
- c. Takes two digits m (row) and n (column) as input and generates a twodimensional array. The element value in the i-th row and j-th column of the array should be i*j.
- d. Find numbers between 100 and 400 (both included) where each digit of a number is an even number. The numbers obtained should be printed in a comma-separated sequence.

3. Looping Programs

a. Construct the following pattern, using a nested for loop.

*						
*						*
*			*			*
*		*		*		*
*	*		*		*	*
*		*		*		*
*			*			*
*						*
*						

- b. Prints each item and its corresponding type from the following list.

 Sample List: datalist = [1452, 11.23, 1+2j, True, 'w3resource', (0, -1), [5, 12],
 {"class":'V', "section":'A'}]
- c. Iterate the integers from 1 to 50. For multiples of three print "Fizz" instead of the number and for the multiples of five print "Buzz". For numbers which are multiples of both three and five print "FizzBuzz".
- d. Accept a sequence of comma separated 4 digit binary numbers as its input and print the numbers that are divisible by 5 in a comma separated sequence.

4. String Programs

- a. Create all possible strings by using 'a', 'e', 'i', 'o', 'u'. Use the characters exactly once.
- b. Get a string made of the first 2 and the last 2 chars from a given a string. If the string length is less than 2, return instead of the empty string.
- c. Get a string from a given string where all occurrences of its first char have been changed to '\$', except the first char itself.
- d. Add 'ing' at the end of a given string (length should be at least 3). If the given string already ends with 'ing' then add 'ly' instead. If the string length of the given string is less than 3, leave it unchanged.
- e. Find the first appearance of the substring 'not' and 'poor' from a given string, if 'bad' follows the 'poor', replace the whole 'not'...'poor' substring with 'good'. Return the resulting string.
- f. Accepts a comma separated sequence of words as input and prints the unique words in sorted form (alphanumerically).

5. Functions, scoping and Abstraction Programs

- a. Multiply all the numbers in a list.
- b. Calculate the factorial of a number (a non-negative integer). The function accepts the number as an argument.
- c. Accepts a string and calculate the number of upper case letters and lower case letters.
- d. Check whether a number is perfect or not.
- e. Accepts a hyphen-separated sequence of words as input and prints the words in a hyphen-separated sequence after sorting them alphabetically.

6. Structured types and Mutability Programs

- a. Count the most common words in a dictionary.
- b. Create an instance of an OrderedDict using a given dictionary. Sort the dictionary during the creation and print the members of the dictionary in reverse order.
- c. Get the array size of types unsigned integer and float.

7. Higher Order Functions

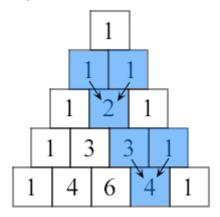
- a. Create a set.
- b. Remove an item from a set if it is present in the set.
- c. Add a key to a dictionary.
- d. Check if a given key already exists in a dictionary.

8. File handling with exceptions

- a. Read a file line by line and store it into a list.
- b. Read a file line by line store it into a variable.
- c. Find the longest words.
- d. Write a list to a file.
- e. Read an entire text file.

9. Programs by applying Problem solving techniques

- a. Calculate the sum of the positive integers of n+(n-2)+(n-4)... (until n-x=<0).
- b. Prints the first n rows of Pascal's triangle. Note: Pascal's triangle is an arithmetic and geometric figure first imagined by Blaise Pascal.
 Sample Pascal's triangle:



Each number is the two numbers above it added together

- c. Find validity of a string of parentheses, '(', ')', '{', '}', '[' and ']. These brackets must be close in the correct order, for example "()" and "()[]{}" are valid but "[)", "({[)]" and "{{{" are invalid.
- d. Construct a radius and two methods which will compute the area and the perimeter of a circle.

10. Mini-Project

Design and Development of applications like

- a. Encryptor/ Decryptor
- b. Physics problem solver
- c. Sudoku solver
- d. Hospital management system
- e. Random number generator
- f. Electric circuit solver etc.
- g. Scientific Calculator

Mini Project Details: (Team size: 3)

- Problem identification.
- Problem Analysis and Modular design.
- Develop algorithm/pseudo code and draw the flowchart module wise individually.
- Develop programs module level, test and debug individually.
- Integrate the modular programs and present the results in a team.
- Document the above process as a report.

Learning Resources

- 1. John V.Guttag, "Introduction to Computation and Programming Using Python: With Application to Understanding Data", Prentice-Hall International publishers, Second Edition, 2017.
- 2. R.G.Dromey, "How to solve it by Computers", Pearson Education India , First Edition, 2008
- 3. NPTEL Online Course on "Joy of Computing using Python" https://nptel.ac.in/courses/106106182/

Course Designers

A. Sheik Abdullah asait@tce.edu
 M. Thangavel mtit@tce.edu

18IT280	WORKSHOP	Category	L	Т	Р	Credit
	WORKSHOI	ES	0	0	2	1

This is the foundation practical course and aim of this course is to train the students in the basic of operating system and understand the working principles of digital logic gates and IOT devices.

Prerequisite

NIL

Course Outcomes

On the successful completion of the course students will be able to

CO Number	Course Outcome Statement	Weight age*** in %
CO1	Utilize the instructions to assemble/setup and upgrade Personal Computer Systems and Network Device Management.	8
CO2	Examine the given problem to implement CPU scheduling algorithms in a programming environment.	34
CO3	Apply the contiguous memory allocation techniques in a suitable simulation environment	8
CO4	Apply digital circuit design for a given scenario using logic gates.	8
CO5	Construct combinational and sequential circuits using flip flops and counters	25
CO6	Apply simple IOT application by using Arduino board.	17

CO Mapping with CDIO Curriculum Framework

CC Map	CO mapping with ODIO Curriculant Francework									
CO	TCE	Lea	rning Doma	in Level	CDIO Curricular Components					
#	Proficiency	Cognitive	Affective	Psychomotor	(X.Y.Z)					
	Scale			•						
CO1	TPS3	Apply	Value	Guided	1.2,2.3.1,2.3.2,2.3.3,2.3.4					
				Response						
CO2	TPS3	Apply	Value	Guided	1.2,2.3.1,2.3.2,2.3.3,2.3.4,3.2.4					
				Response						
CO3	TPS3	Apply	Value	Guided	1.2,2.3.1,2.3.2,2.3.3,2.3.4,3.2.4					
				Response						
CO4	TPS3	Apply	Value	Guided	1.2,2.3.1,3.1.1,3.2.4					
				Response						
CO5	TPS3	Apply	Value	Guided	1.2,2.3.1,3.1.1,3.2.4					
				Response						
CO6	TPS3	Apply	Value	Guided	1.2,2.3.1,3.1.1,3.2.4					
				Response						

Mapping with Programme Outcomes and Programme Specific Outcomes

								<u> </u>							
Cos	Р	PO	PO	PO	PO	PO	РО	PO	PO	PO1	PO1	PO1	PSO	PSO	PSO
	01	2	3	4	5	6	7	8	9	0	1	2	1	2	3
CO1	S	М	L						М				М		L
CO2	S	М	L		S	M			S			М	М	S	L
CO3	S	М	L		S				S			М	М	М	L
CO4	S	М	L		M				М			М	М	L	L
CO5	S	М	L		M				М			М	М	L	L
CO6	S	M	L		М				М			М	М	L	L

S- Strong; M-Medium; L-Low

Assessment Pattern: Cognitive Domain									
Cognitive Levels	Model Examination	Terminal Examination							
Remember	-	-							
Understand	-	-							
Apply	100	-							
Analyse	0	0							
Evaluate	0	0							
Create	0	0							

Assessment Pattern: Psychomoto	or
Psychomotor Skill	Mini project /Practical Component/Observation
Perception	-
Set	20
Guided Response	30
Mechanism	50
Complex Overt Responses	-
Adaptation	-
Origination	-

List of Experiments/Activities with CO Mapping

Exp No.	List of Experiments	No. of Hours	Course Outcome
1	Operating System Installation and Configuration of a System and Network Device Management	2	CO1
2	Program to implement process and thread management.	2	
	Program to simulate the following pre-emptive and non pre-emptive CPU scheduling algorithms.	2	CO2
4	Program to simulate the concept of classical synchronization problems.	2	002
5	Program to simulate the contiguous memory allocation techniques.	2	
6	Program to simulate disk scheduling algorithms.	2	CO3
7	Implementation of Logic gates: Inverter, AND, OR, NAND, NOR, Exclusive-OR and Exclusive-NOR.	2	CO4
8	Implementation/Simulation of 8 to 1 multiplexer circuit	2	CO5
9	Simulation of a encoder and de-multiplexer using HDL and VHDL.	2	
10	Implementation of SR, D, T, and JK flip flops and basic counters.	2	
11	Basic operation of arduino board for any IOT application	2	CO6
12	Execute a simple C program in 8051 target board.	2	
	Total Hours	24	

Learning Resources

- 1. Silberschatz, Greg Gagne, Peter B. Galvin, "Operating System Concepts", Wiley, 2014.
- 2. Garry Nutt, Nabenduchaki, SarmistaNeogy, "Operating Systems", Third Edition, Pearson Education, 2009.
- 3. Morris Mano M. "Digital Design: With an Introduction to Verilog HDL:", Pearson Education, Fifth Edition, 2013

Course Designers

1.	K.Indira	kiit@tce.edu
2.	R.Parkavi	rpit@tce.edu

18ES290	LATERAL THINKING	Category	L	Т	Р	Credit
1023230		ES	0	0	2	1

The purpose of thinking is to collect information and to make the best possible use of it. Vertical thinking is concerned with proving or developing concept patterns. Lateral thinking is concerned with restructuring such patterns (insight) and provoking new ones (creativity). Lateral and vertical thinking are complementary. Skill in both is necessary. Although the emphasis in education has always been exclusively on vertical thinking, the need for lateral thinking arises from the limitations of the behaviour of mind as a self-maximizing memory system. Lateral thinking can be learned, practised and used. It is possible to acquire skill in it just as it is possible to acquire skill in mathematics. The course provides formal opportunities to practise lateral thinking and also an explanation of the processes involved.

Prerequisite

NIL

Course Outcomes

On the successful completion of the course students will be able to

CO	Course Outcome Statement	Weightage
#		in %
CO1	Explain the concept of lateral thinking, distinguish it from vertical	10
	thinking.	
CO2	Use lateral thinking for problem solving	10
CO3	Generate Alternatives, challenge assumptions and suspend judgment	20
	and Practice lateral thinking in design process	
CO4	Apply the concept of factorization and reversal method for restructuring	20
CO5	Organize brainstorming sessions	10
CO6	Use PO for innovation	10
CO7	Aware of limitation of established patterns and practice lateral thinking in	20
	small projects	

CO Mapping with CDIO Curriculum Framework

	Co mapping with objectional framework										
CO	TCE	Le	earning Domain	CDIO Curricular							
#	Proficiency	Cognitive	Affective	Psychomotor	Components						
	Scale			•	(X.Y.Z)						
CO1	TPS2	Understand	Respond	-	2.3.1, 3.2.6						
CO2	TPS3	Apply	Value	ı	2.4.1, 2.4.2, 2.4.3						
CO3	TPS3	Apply	Value	-	2.4.1, 2.4.2, 2.4.3, 2.4.5,						
					2.4.6						
CO4	TPS3	Apply	Value	-	2.3.1, 2.4.2, 2.4.3						
CO5	TPS4	Analyse	Organize	ı	3.1.1, 3.1.2, 3.2.1, 3.2.2						
CO6	TPS3	Apply	Value	-	2.1.4, 2.3.1, 2.4.1, 2.4.2,						
					2.4.3, 2.4.6						
CO7	TPS5	Evaluate	Characterize	-	2.3.4, 4.5.1, 4.6.1						

Mapping with Programme (Outcomes and Programme S	pecific Outcomes

CO#	PO1	PO2	PO3	PO4	PO5	PO6	PO7	PO8	PO9	PO10	PO11	PO12
CO1	M	L	-	-	-	-	-	-	-	-	-	L
CO2	S	М	L	-	-	-	-	-	-	-	-	Г
CO3	S	М	L	-	-	-	-	S	L	L	-	L
CO4	S	М	L	-	-	-	-	S	L	L	-	L
CO5	S	S	М	L	-	-	-	S	S	S	-	L
CO6	S	М	L	-	-	-	-					L
CO7	S	S	S	М	-	S	-	-	S	S	-	S

S- Strong; M-Medium; L-Low

Assessment Pattern: Cognitive Domain

Continuous Assessment

Worksheets (5) : 20 Marks Case Studies (3) : 30 Marks

Terminal Examination

Ability Test : 50 Marks Case Study (Best) Presentation and Viva Voce : 50 Marks

Syllabus

The way the mind works, Difference between lateral and vertical thinking, Attitudes towards lateral thinking, Basic nature of lateral thinking, The use of lateral thinking Techniques, The generation of alternatives, Challenging assumptions, Innovation, Suspended judgment, Design, Dominant ideas and crucial factors, Fractionation, The reversal method, Brainstorming, Analogies, Choice of entry point and attention area, Random stimulation, Concepts/divisions/polarization, The new word PO, Blocked by openness, Description/problem solving/design

Learning Resources

- 1. Edward de Bono, "Lateral Thinking: Creativity Step by Step", Happer Collins Publisher, 1990.
- 2. Edward de Bono, "Six Thinking Hats", Little Brown and Company Publisher, 1985.
- 3. Edward de Bono's Thinking Course, Video Lecture, Weblink: https://www.yputube.com/watch?v=AUq_AL2LNEw

Course Contents and Lecture Schedule

Module	Topic	No. of	Course
No.	Торіс	Hours	Outcome
1.	The way the mind works	1	CO1
1.1	Difference between lateral and vertical thinking	1	CO1
1.2	Attitudes towards lateral thinking	1	CO2
2.	Basic nature of lateral thinking	1	CO2
2.1	The use of lateral thinking techniques	1	CO2
2.2	The generation of alternatives	1	CO3
2.3	Challenging assumptions	1	CO3
2.4	Innovation	1	CO3
2.5	Suspended judgment	1	CO3
3.	Design	1	CO3
3.1	Dominant ideas and crucial factors	1	CO3
3.2	Fractionation	1	CO4
4.	The reversal method	1	CO4
4.1	Brainstorming	1	CO5
4.2	Analogies	1	CO5
4.3	Choice of entry point and attention area	1	CO5
4.4	Random stimulation	1	CO5
4.5	Concepts/divisions/polarization	1	CO5
4.6	The new word PO	2	CO6
5.	Blocked by openness	2	CO7
5.1	Description/problem solving/design	2	CO7

Course Designers:

S J. Thiruvengadam sitece@tce.edu

18CHAA0	ENVIRONMENTAL SCIENCE	Category	L	Т	Р	Credit
IOCITAAU		ES	1	0	1	-

The objective of this course is intended to make the students to understand the basic concepts of environment, ecology and pollution of the current environmental issues and to participate in various activities on conserving and protecting the environment.

Prerequisite

NIL

Course Outcomes

On the successful completion of the course students will be able to

СО	Course Outcome	Weightage***
Number		in %
CO1	Describe the importance and progression of ecological system	15%
CO2	Explain the significance of natural resources	10%
CO3	Demonstrate the effects of pollution on environment and human beings	15%
CO4	Practice the suitable management method during disaster episode	10%
CO5	Explain the ethics and values related to Environment	15%
CO6	Describe the Traditional values and Impact of modernization on Environment	10%
CO7	Carry out group activities	25%

^{***} Weightage depends on Bloom's Level, number of contact hours,

CO Mapping with CDIO Curriculum Framework

CO	TCE	Learr	ning Domair	n Level	CDIO Curricular Components
#	Proficiency	Cognitive	Affective	Psychomotor	(X.Y.Z)
	Scale	_			
CO1	TPS2	Understand	Respond	Guided	1.1,2.3.1,2.3.2,2.3.4
				Response	
CO2	TPS2	Understand	Respond	Guided	1.1,2.3.1,2.3.2,2.3.4
				Response	
CO3	TPS3	Apply	Value	Mechanism	1.1,2.1.1,2.1.5,2.4.1,4.1.2
CO4	TPS3	Apply	Value	Mechanism	1.1,2.4.1,2.4.7,4.1.1,4.1.2
CO5	TPS2	Understand	Respond	Guided	1.1,2.5.1,2.5.2,
			-	Response	
CO6	TPS2	Understand	Respond	Guided	1.1,2.4.7,2.5.4,
			-	Response	
CO7	TPS4	Analyse	Organise	Complex	3.1.1,3.1.2,3.1.3,3.1.4,4.1.1,4.1.2
			_	Overt	
				Responses	

							70011000						
Mappi	Mapping with Programme Outcomes and Programme Specific Outcomes												
Cos	PO1	PO2	PO3	PO4	PO5	PO6	PO7	PO8	PO9	PO10	PO11	PO12	
CO1	М	-	-	-	-	L	S	-	-	-	-	-	
CO2	М	-	-	-	-	L	-	L	-	-	-	-	
CO3	М	М	-	-	L	М	S	-	-	-	-	-	
CO4	М	-	L	L	L	М	М	1	-	-	-	-	
CO5	L	-	-	-	-	-	-	М	-	-	-	-	
CO6	Ц	L	-	1	1	1	М	1	-	-	-	-	
CO7	S	М	М	М	M	М	-	-	S	М	М	-	

S- Strong; M-Medium; L-Low

Assessment P	Assessment Pattern: Cognitive Domain											
	Continuous Assessment			1	Assignr	nent [#]						
Cognitive		Tests	6			Terminal						
Levels	1	2	3	1	2	3	Examinati					
							on***					
Remember	0	20	0									
Understand	0	40	0				Presentation					
Apply	0	40	0	NA	NA	NA	on Case					
Analyse	0	0	0			INA	study report					
Evaluate	0	0	0									
Create	0	0	0									

[#] Assignment: Marks will be given for the review I, II & III of case study presentation.

- * Each group comprise of maximum three students
- Students will submit the case study report similar to final year project report
- Evaluation of case study presentation is based on the approved rubrics

Method of Evaluation

a)Internal assessment

S.No	Description	Max.marks	Final conversion
1	CAT -II	50	40
2	Assignment marks (from Review I,II & III)	3 X 10 =30	10
		Total	50

b) End semester examination - Case study presentation

Performance Index	Marks per Individual
Originality of the work	20
Data collected	20
Suggestion to overcome for the identified issues	20
Final Presentation	40
Total	100

Model Titles for Case Study:

- 1. Environmental impacts of quarry industries in Melur Taluk.
- 2. A study on impacts of tanneries on ground water and soil quality in Dindigul district.
- 3. Effect of pharmaceutical industry on groundwater quality in poikaraipatty village, Alagar Kovil
- 4. Solid waste and waste water management in TCE hostel.
- 5. Environmental effect of Kudankulam atomic power plant.
- 6. Case study on effect of Sterlite industry.
- 7. Effect on ground water and soil quality by dyeing industries in Tiruppur.
- 8. Effect of textile wastes in Karur District.
- 9. Segregation of waste and its recycling by Madurai Municipality at Vellakkal
- 10. Effect of fire work waste on atmosphere in Sivakasi region

Sample Questions for Course Outcome Assessment**

Course Outcome 1(CO1):

- 1. Describe the Universal Energy flow model in an Ecosystem.
- 2. Discuss the conversion of one ecosystem into another ecosystem with example.
- 3. Explain the multidisciplinary nature of the environment.

Course Outcome 2 (CO2):

^{***} Case study presentation and evaluation

- 1. Summarize the importance of Natural resources to animals and human beings.
- 2. Describe the role of an individual in the conservation of Natural resources.

Course Outcome 3(CO3):

- 1. Demonstrate the effects and control measures of air pollution
- 2. Investigate the sources and management methods of e-waste.

Course Outcome 4(CO4):

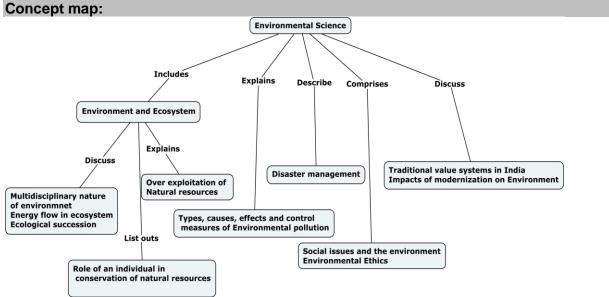
- 1. Dramatize the mitigation methods adopted in severe cyclone affected areas.
- 2. Suggest the precautionary steps to prevent life from flood.

Course Outcome 5 (CO5):

- 1. Discuss the need for public awareness on environmental protection.
- 2. Identify the requirement for the equitable utilization of natural resources.

Course Outcome 6(CO6):

- 1. Describe the traditional value systems of India.
- 2. Recall the environmental related points discussed in our Indian Vedas.
- 3. List out the impacts of modernization on environment



Svllabus

Environment and Ecosystem - Multidisciplinary nature of environment- Ecosystem- Energy flow in ecosystem-Ecological succession-Over exploitation of Natural resources-Role of an individual in conservation of natural resources. **Environmental pollution and control -** Environmental pollution — types, causes, effects and control measures - Disaster management strategies. **Environmental Ethics and Values -** Social issues and the environment -need for public awareness, Environmental Ethics- need for equitable utilization of natural resources- Traditional value systems in India, Impacts of modernization on Environment

Awareness and actual activities:

- ✓ Group meeting on water management, promotion of recycle use, reduction of waste,
- ✓ Plantation
- ✓ Cleanliness drive
- ✓ Drive on segregation of waste
- ✓ Energy saving
- ✓ Lectures by Environmentalist
- ✓ Slogan and poster making event

Learning Resources

- 1. Kaushik,A & Kaushik.C.P, Environmental Science and Engineering, 6th Edition, New Age International, 2018.
- 2. Erach Bharucha, Text book of Environmental studies for Undergraduate courses, 2nd Edtion, UGC, 2013.

- 3. Gilbert M.Masters, Introduction to Environmental Engineering and Sciences, 2nd Edition, Pearson, 2004.
- 4. Garg S.K & Garg, Ecological and Environmental studies, Khanna Publishrers, 2006.
- 5. Wright &Nebel, Environmental science towards a sustainable future, Editon, Prentice Hall of Indial Ltd, 2002.
- "HOME" 6. Documentary titled Yves Bertrand, Video by Link: https://www.youtube.com/watch?v=jqxENMKaeCU
 Course Contents and Lecture Schedule

Course	contents and Lecture Schedule		
Module	Topic	No. of	Course
No.		Hours	Outcome
1.0	Environment and Ecosystem		
1.1	Multidisciplinary nature of environment-Ecosystem	1	CO1
1.2	Energy flow in ecosystem – Universal energy flow model	1	CO1
1.3	Ecological succession	1	CO1
1.4	Over exploitation of Natural resources	1	CO2
1.5	Role of individual in conservation of natural resources	1	CO2
2.0	Environmental pollution and control		
2.1	Environmental pollution – types(Air, Water,soil,Marine),	2	CO3
2.2	causes (gaseous, liquid, solid, plastic, e-waste, biomedical waste and radiations),	2	CO3
2.3	Effects and control measures of Pollution	2	CO3
2.4	Disaster managements during cyclone, Tsunami, flood, draught and earthquake	2	CO4
3.0	Environmental Ethics and Values		
3.1	Social issues and the environment -need for public awareness	1	CO5
3.2	Environmental Ethics- need for equitable utilization of natural resources	1	CO5
3.3	Traditional value systems in India,	1	CO6
3.4	Impacts of modernization on Environment	2	CO6
4.0	Awareness and actual activities		
4.1	Group meeting on water management, promotion of recycle use, reduction of waste	2	CO7
4.2	Plantation	1	CO7
4.3	Cleanliness drive	1	CO7
4.4	Drive on segregation of waste	1	CO7
4.5	Energy saving	1	CO7
4.6	Lectures by Environmentalist	1	CO7
4.7	Slogan and poster making event	Through online	CO7

Course Designers:

1. Dr.M.Kottaisamy hodchem@tce.edu

2. Dr.S.Rajkumar rajkumarsubramanium@tce.edu

CURRICULUM AND DETAILED SYLLABI FOR

B.TECH. INFORMATION TECHNOLOGY DEGREE PROGRAMME

THIRD SEMESTER

FOR THE STUDENTS ADMITTED IN THE ACADEMIC YEAR 2018-19 ONWARDS

THIAGARAJAR COLLEGE OF ENGINEERING

(A GOVERNMENT AIDED ISO 9001:2008 CERTIFIED AUTONOMOUS INSTITUTION AFFILIATED TO ANNA UNIVERSITY)

MADURAI – 625 015, TAMILNADU

PHONE: 0452 – 2482240, 41 FAX: 0452 2483427 WEB: <u>WWW.TCE.EDU</u>

THIAGARAJAR COLLEGE OF ENGINEERING: MADURAI – 625 015 B.Tech. Information Technology Degree Programme

COURSES OF STUDY

(For the candidates admitted from 2019-20 onwards)

THIRD SEMESTER

Course	Name of the Course	Category	No.	of	Hours	credits
Code			/ W	eek		
			L	Т	Р	
THEORY		•	<u> </u>			
18IT310	Discrete Mathematics	BS	3	-	-	3
18IT320	Object Oriented Programming	PC	3	-	-	3
18IT330	Software Engineering	PC	3	-	3	
18IT340	Data Structures	PC	3	-	-	3
THEORY (CUM PRACTICAL					
18IT361	IT operations and Management	ES	2	-	2	3
18ES390	Design Thinking	ES	1	-	2	2
PRACTICA	AL					
18IT370	Object Oriented Programming Lab	PC	-	-	2	1
18IT380	Data Structures Lab	PC	-	-	2	1
		·				
Total			15	-	8	19

BS : Basic Science

HSS: Humanities and Social Science

ES: Engineering Science

PC : Program Core
PE : Program Elective
GE : General Elective
AC :Audit Course

L : Lecture
T : Tutorial
P : Practical

Note:

- 1 Hour Lecture is equivalent to 1 credit
- 1 Hour Tutorial is equivalent to 1 credit
- 2 Hours Practical is equivalent to 1 credit

THIAGARAJAR COLLEGE OF ENGINEERING: MADURAI – 625 015 B.Tech. Information Technology Degree Programme

Scheme of Examinations

(For the candidates admitted from 2019-20 onwards)

Scheme of Examinations

S.No.	Course Code	Name of the Course	Durati on of					Marks ass
			Termi nal	Contin	Termin al	Max. Mark	Terminal Exam	Total
			Exam.	Asses	Exam	S		
			in Hrs.	sment *	**			
THEOR	Υ							
1	18IT310	Discrete Mathematics	3	50	50	100	25	50
2	18IT320	Object Oriented Programming	3	50	50	100	25	50
3	18IT330	Software Engineering	3	50	50	100	25	50
4	18IT340	Data Structures	3	50	50	100	25	50
THEOR	Y CUM PRA	CTICAL				I		
5	18IT361*	IT operations and Management	3	50	50	100	25	50
6	18ES390	Design Thinking	-	50	50	100	25	50
PRACT	ICAL							
7	18IT370	Object Oriented Programming Lab	3	50	50	100	25	50
8	18IT380	Data Structures Lab	3	50	50	100	25	50
	_							

^{*} CA evaluation pattern will differ from course to course and for different tests. This will have to be declared in advance to students. The department will put a process in place to ensure that the actual test paper follow the declared pattern.

^{**} Terminal Examination will be conducted for maximum marks of 100 and subsequently be reduced to 50 marks for the award of terminal examination marks

^{*}Passed in Board of Studies Meeting on 04.07.2020

18IT310	Discrete Mathematics	(Category	L	Т	Р	Credit
			BS	3	0	0	3

Discrete mathematics is the branch of mathematics devoted to the study of discrete objects. Logic is called as the Calculus of Computer Science and it provides rules to determine whether a particular reasoning argument is valid. Propositions are declarative sentences with values true or false and are concerned with the analysis of propositions. Predicate calculus is the generalization of propositional calculus. Set is a collection of definite and distinguishable objects selected by means of some rules or description. Relation in mathematics describes connection between different elements of the same set, whereas function describes connections between two different sets. Function is a special class of relations. General recursive function coincides with the function defined by a Turing machine. A lattice is an abstract structure studied in the mathematical sub disciplines of order theory and abstract algebra. These topics have wide range of applications in computer architecture, artificial intelligence, software engineering, expert systems, complexities, digital principles, DBMS, designing concepts, storage methods, managing databases, knowledge representation, distributed computing etc.

Prerequisite

Higher Secondary Level- Set Theory, Logic Theory

Course Outcomes

On the successful completion of the course, students will be able to

	cessial completion of the coarse, stadents will be able to	l .
CO Number	Course Outcome Statement	Weightage in %
CO1	Verify equivalence for the given binary relation and bijection for the given function.	20%
CO2	Compute generating function and recursive function.	5%
CO3	Understand and interpret the given graph for connectivity, matching and coloring	10%
CO4	Construct Hasse diagram for the given POSET and also verify the constructed Hasse diagram for modular, distributive, bounded and complemented lattice.	20%
CO5	Prove or disprove the implication & equivalence problems using truth table method, replacement process, analyzation method, truth table technique, rules of inference.	20%
CO6	Obtain PCNF and PDNF of given logical expression.	15%
CO7	Symbolize the given predicate statement using quantifiers with the given UOD.	5%
C08	Pick out free and bound variables, free and bound occurrence, and scope of the quantifiers from the given predicate statement.	5%

CO Mapping with CDIO Curriculum Framework

CO TCE		Learning Do	main Level		CDIO Curricular Components
	Proficiency Scale	Cognitive	Affective	Psychomotor	CDIO Cumculai Components
CO1	TPS2	Understand	Respond	-	1.1.1, 2.1.1, 2.3.1, 2.4.4
CO2	TPS3	Apply	Value	-	1.1.1, 2.1.1, 2.1.3, 2.4.4
CO3	TPS3	Apply	Value	-	1.1.1, 2.1.1, 2.1.2, 2.2.1, 2.4.4
CO4	TPS2	Understand	Respond	-	1.1.1, 2.1.1, 2.4.3, 2.4.4
CO5	TPS3	Apply	Value	-	1.1.1, 2.2.3, 2.4.3, 2.4.4
CO6	TPS3	Apply	Value	-	1.1.1, 2.2.3, 2.4.3, 2.4.4
CO7	TPS1	Remember	Receive	-	1.1.1, 2.1.4, 2.2.1, 2.4.4
CO8	TPS1	Remember	Receive	-	1.1.1, 2.1.4, 2.2.1, 2.4.4

	r	Mappin	g with	Progr	amme	Outco	mes a	nd Pro	gramn	ne Spec	ific Out	tcomes			
Cos	PO1	PO2	PO3	PO4	PO5	PO6	PO7	PO8	PO9	PO10	PO11	PO12	PSO1	PSO2	PSO3
CO1	S	S	S	-	-	-	-	-	-	M	-	М	М		L
CO2	S	S	S	-	-	-	-	-	-	M	-	М	М		L
CO3	S	S	S	ı	1	-	ı	-	1	M	1	М	М		L
CO4	S	S	S	-	-	-	-	-	-	M	-	М	М		L
CO5	S	S	S	ı	1	-	ı	-	1	M	1	М	М		L
CO6	S	S	S	ı	ı	-	ı	-	ı	М	1	М	М		L
CO7	S	S	S	-	-	-	-	-	-	M	-	М	М		L
CO8	S	S	S	-	-	-	1	-	-	М		М	М		Ĺ

S- Strong; M-Medium; L-Low

Assessment Pattern: Cognitive Domain

Cognitive Levels	Continu Assess	ious ment Tes	sts	Assig	nment	Terminal Examination	
FEACI2	1	2	3	1	2	3	
Remember	10	10	10	-	-	-	
Understand	30	30	30	50	50	50	30
Apply	60	60	60	50	50	50	70
Analyse	00	00	00	-	-	-	00
Evaluate	00	00	00	-	-	-	00
Create	00	00	00	-	-	-	00

Course Level Assessment Questions

Course Outcome (CO1)

- 1. Let R denote a relation on the set of ordered pairs of integers such that
- < x, y > R < u, v >iff xv=yu. Show that R is an equivalence relation.
- 2. Given $A = \{1,2,3,4\}$ and $R = \{(1,2),(1,1),(1,3),(2,4)\}$, $S = \{(1,4),(1,3),(2,3),(2,3)\}$

(3, 1),(4,1)} are relations on A. Find
$$S \circ R, R \circ S, M_R, M_S, M_{(R \circ S)^{-1}}$$
 and graph of R,S.

- 3. Let f: R \rightarrow R and g: R \rightarrow R where R is the set of all real numbers where f(x) = $x^2 1$ and g(x) = x+2.
 - Verify 'f', 'g', for bijection. (i)
 - (ii)
 - Find fog and gof,gog, g⁴, f² Verify commutative law to the function f, g with respect to the operation 'o'.
 - Does f^{-1} , g^{-1} exists? Justify your answer.

Course Outcome (CO2)

- 1. Write the generating function for the sequence 1, a, a², a³,
- 2. Explain exponential generating function with an example.
- 3. What is meant by a recursive function? Write one application of each first order and second order linear homogeneous recursive function with examples.

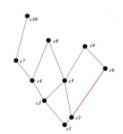
Course Outcome (CO3)

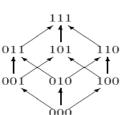
- 1. Identify the matching number, vertex connectivity, edge connectivity and chromatic number of Peterson graph and the complete bipartite graph K_{3,4}.
- 2. What is the relation between vertex connectivity and edge connectivity?

Course Outcome (CO4):

1. Which of the following Hasse diagram represents lattice? Justify your answer.

(i)





2. Let L= { 1,2,3,11,66} be a poset under the relation divides.

Draw the Hasse diagram for L.

Check whether 'L' is a

- (i)Distributive lattice.(ii) Modular (iii)Bounded (iv)Complemented
- (v) Is the complement unique if it exists? Justify your answer

Course Outcome (CO5):

1. Prove the following implication by analyzation method.

$$(PVQ) \land (P \rightarrow R) \land (Q \rightarrow S) \Rightarrow S \lor R$$

- 2. Show that $(QV(P \land 7q) \lor (7P \land 7Q))$ is a tautology using replacement process.
- 3. Verify the following implication by truth table.

$$(P \rightarrow (Q \rightarrow R)) \Rightarrow ((P \rightarrow Q) \rightarrow (P \rightarrow R))$$

4. Show the implication using CP rule if necessary. $7PVQ,7QVR,R \rightarrow S \Rightarrow P \rightarrow S$

Course Outcome (CO6):

- Obtain CNF and DNF of $7(PVQ) \leftrightarrow (P \land Q)$ 1.
- Obtain PCNF and PDNF of $(7P \rightarrow R) \land (Q \leftrightarrow P)$ 2.
- Obtain principal disjunctive normal form of $P \to ((P \to Q) \land 7(7Q \lor 7P))$ and hence 3. obtain principal conjunctive normal form.

Course Outcome (CO7):

1. Let C(x): x is a cat. A(x): x is an animal. B(x): x is black. Write the following in words;

(i) $(\forall x) (C(x) \rightarrow A(x))$ (ii) $(\exists x) (C(x) \land B(x))$

2. Symbolize the following arguments:

All integers are rational numbers. Some integers are power of 5. Therefore some rational numbers are powers of 5.

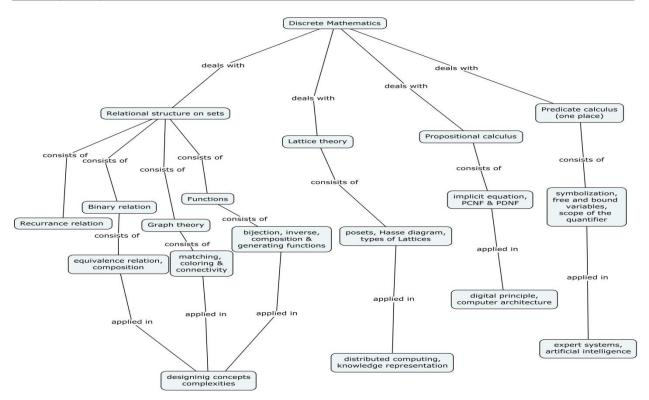
- 3. Symbolize the following predicate statements using quantifiers where UOD contains everything and hence negate the symbolic form.
- (i) Some men are clever (ii) All birds can fly.

Course Outcome (CO8):

- 1. Pick out free ,bound variable and scope of the quantifier from the following expressions: $(\forall x)(P(x, y) \rightarrow Q(y))$
- 2. Symbolize the predicate statements and also pick out free and bound variable, scope of the quantifier, free and bound occurrence from the symbolic form: (UOD contains everything).

All rock music is loud music. Some rock music exists. Therefore, some loud music exists.

Concept Map



Syllabus

Relational Structures on Sets

Relations, Binary Relations, Equivalence Relations, Composition of relations, recurrence relations, Functions, Bijections, composition of functions, generating functions, Graphs, Connectivity, Matching, coloring.

Lattice Theory: Poset, Poset as Lattice, Properties of Lattice, Sublattice, Special Lattices: Modular, Distributive, Complemented, Bounded.

Propositional Calculus: Introduction – Statements and Notations, Basic & Higher Connectives:—Truth Tables using connectives – Tautological Implications & Equivalence of Formulas,— Functionally Complete set of connectives **Normal Forms:** Disjunctive-Conjunctive-Principal Disjunctive-Principal Conjunctive. **Validation:** Checking the validity using the truth table, Rules of Inference: P,T,CP,AP rules —Consistency of premises.

Predicate Calculus: Predicates-Function, Variables and Quantifiers, Predicate formulas –Free and Bound Variables (One Place Predicate).

Learning Resources

- 1. J. P. Tremblay and R. Manohar, "Discrete Mathematical Structures with Applications to Computer Science", McGrawHill Education, 2017.
- 2. Kenneth H. Rosen, "Discrete Mathematics and its applications", McGrawHill Education, Seventh Edition, 2017.
 - 3. Dr.M.K.Venkataraman., Dr.N.Sridharan and N.Chandrasekaran, "Discrete Mathematics", National Publishing Company, Chennai.of India, 2004.
 - 4. EitanFarchi, Ben-Chaim, "Mathematical Logic and its Application to Computer Science Lecture Notes", March 3, 2010.
 - 5. http://www.research.ibm.com/haifa/dept/svt/papers/Mathematical_Logic.pdf

|--|

Module No.	Topic	No. of Hours	Course Outcome
1.	Relational Structures on Sets		
1.1	Definition of Relation – Matrix & Graph representation of a relation - Binary Relation – Properties of Binary Relation.	2	CO1
1.2	Tutorial – I	1	
1.3	Equivalence relation - Composition of Relation - Recurrence relation	2	CO1
1.4	Functions –Bijection Function-Inverse	2	CO2
1.5	Generating Function	1	CO2
1.6	Gaphs, Connectivity	2	CO3
1.7	Matching, Coloring	2	CO3
2	Lattice Theory		
2.1	Poset, Hasse Diagram, Lattices	2	
2.2	Properties of Lattices, Sublattice	1	
2.3	·		CO4
2.4	Distributive lattice, Complemented and Bounded Lattice	2	
2.5	De'Morgan's Law	1	
3.	Propositional Calculus		
3.1	Introduction – Statements and Notations	1	
3.2	Negation – Conjunction – Disjunction – Truth table	2	
3.3	Conditional – Biconditional – Tautological Statements – Equivalence of Formulas	2	CO5
3.4	Tutorial – I	1	
3.5	Duality Law – Tautological Implications-Functionally Complete set of Connectives –Other Connectives-Nand, Nor	1	
3.6	Disjunctive – Conjunctive – Principle Disjunctive – Principle Conjunctive	1	
3.7	Tutorial – II	1	CO6
3.8	Checking the validity using the truth table, Rules of Inference – Consistency of premises and Indirect Method	1	
4.	Predicate Calculus		
4.1	Predicates-Function, Variables and Quantifiers	3	CO7
4.2	Predicate formulas – Free and Bound Variables	3	CO8
	Total Lectures	36	

Course Designers:

1. M. Kameswarimkmat@tce.edu2. T.Lakshmitlaksshmimdu@tce.edu3. AR. Muruganarmmat@tce.edu

18IT320 Object Oriented Programming	Category	L	Т	Р	Credit	
	5 ,	PC	3	0	0	3

This course is intended for enabling students to learn Object Oriented Programming concepts and develop solutions for the real world problem. The syllabus emphasizes on OOP concepts, package, interfaces, exception handling, threads, collection, events and swing.

Prerequisite

None

Course Outcomes

On the successful completion of the course students will be able to

CO	Course Outcome Statement	Weightage***
Number		in %
CO1	Make use of programming concepts like Control structures, looping statements, type casting and I/O file operations etc.	16
CO2	Construct object-oriented programs for the given scenario using object oriented concepts like abstraction, encapsulation, polymorphism and inheritance.	17
CO3	Apply package, interface and exception handling mechanism for the given problem.	17
CO4	Implement multithread concepts for the real world scenario.	16
CO5	Make use of Collections and Logging to solve the given problem.	17
CO6	Develop object-oriented applications for the given scenario that uses events through swing.	17

CO Mapping with CDIO Curriculum Framework

CO	TCE	Learning Do	omain Level		CDIO Curricular Components
#	Proficiency Scale	Cognitive	Affective	Psychomotor	(X.Y.Z)
CO1	TPS3	Apply	Value	Mechanism	1.2, 2.1.1, 2.1.5, 2.4.3, 2.4.6, 2.4.7, 2.5.1, 4.1.1, 4.3.1, 4.4.3, 4.5.3, 4.5.5
CO2	TPS3	Apply	Value	Mechanism	1.2, 2.1.1, 2.1.5, 2.4.3, 2.4.6, 2.4.7, 2.5.1, 4.1.1, 4.3.1, 4.4.3, 4.5.3, 4.5.5
CO3	TPS3	Apply	Value	Mechanism	1.2, 2.1.1, 2.1.5, 2.4.3, 2.4.6, 2.4.7, 2.5.1, 4.1.1, 4.3.1, 4.4.3, 4.5.3, 4.5.5
CO4	TPS3	Apply	Value	Mechanism	1.2, 2.1.1, 2.1.5, 2.4.3, 2.4.6, 2.4.7, 2.5.1, 4.1.1, 4.3.1, 4.4.3, 4.5.3, 4.5.5
CO5	TPS3	Apply	Value	Mechanism	1.2, 2.1.1, 2.1.5, 2.4.3, 2.4.6, 2.4.7, 2.5.1, 4.1.1, 4.3.1, 4.4.3, 4.5.3, 4.5.5
CO6	TPS3	Apply	Value	Mechanism	1.2, 2.1.1, 2.1.5, 2.4.3, 2.4.6, 2.4.7, 2.5.1, 4.1.1, 4.3.1, 4.4.3, 4.5.3, 4.5.5

Mapping with Programme Outcomes and Programme Specific Outcomes

Cos	PO1	PO2	PO3	PO4	PO5	PO6	P07	PO8	PO9	PO10	PO11	PO12	PSO1	PSO2	PSO3
CO1	S	М	L		L			L				М	М	L	L
CO2	S	М	L		L			L				М	М	L	L
CO3	S	М	L		L			L				М	М	L	L
CO4	S	М	L		M			L				М	М	М	L
CO5	S	М	L		M			L				S	М	М	L
CO6	S	М	L		M			L				S	М	М	L

S- Strong; M-Medium; L-Low

Assessment Pattern: Cognitive Domain

Cognitive Levels	Continu	ous Asses Tests	ssment	Δ	ssignme	nt	Terminal Examination
	1	2	3	1	2	3	
Remember	20	20	20	-	-	-	20
Understand	30	30	20	20	20	20	20
Apply	50	50	60	80	80	80	60
Analyze	0	0	0	-	-	-	-
Evaluate	0	0	0	-	-	-	-
Create	0	0	0	-	-	-	-

Assessment Pattern: Psychomotor

Psychomotor Skill	Mini project /Assignment/Practical Component
Perception	
Set	
Guided Response	20
Mechanism	80
Complex Overt Responses	
Adaptation	
Origination	

Sample Questions for Course Outcome Assessment**

Course Outcome 1 (CO1):

- 1. Explain about the benefits of Object oriented Programming.
- 2. Write a Java program to create 2 two-dimensional arrays which hold numbers. Write a method which takes the arrays as arguments to perform matrix multiplication.
- 3. Write a Java Program to Copy the file contents from one to another.
- 4. Write a Java Program to generate the Armstrong no within the predefined range.

Course Outcome 2 (CO2):

 Write a java program to create an abstract class named Shape that contains two integers and an empty method named printArea(). Provide three classes named Rectangle, Triangle and Circle such that each one of the classes extends the class Shape. Each one of the classes contain only the method printArea() that prints the area of the given shape.

- 2. Write a Java Program to implement multilevel inheritance for the following classes: Project. Task and Module. Assume the data members and methods used.
- 3. Illustrate compile time and runtime polymorphism for employee management system using a java program.
- 4. Produce a Java program for finding volume of different geometric shapes cylinder, Rectangle and cube. Apply 'encapsulation' to get and set the values of the attributes and apply compile time polymorphism to findthe volume of shapes. (Hint: Volume of cylinder: 3.14*r^{2*}h, rectangle = l*b*h, Cube = a³)

Course Outcome 3 (CO3):

- 1. Illustrate the following exceptions with a sample program and handle it using try with multiple catch.
 - Number Format Exception
 - Array Index Out of Bounds Exception
 - Arithmetic Exception
- 2. Discuss the ways of implementing interface with example program.
- 3. Differentiate checked exception from unchecked exception.
- 4. Write a Java program to create a package which has classes and methods to read Student Admission details.

Course Outcome 4 (CO4):

- 1. Write a Java Program to print the numbers 1 to 50 alternatively by Threads (Use Multithreading).
- 2. Write a java program to illustrate synchronization concept in threading.
- 3. Demonstrate inter-thread communication between ticket booking and cancellation in "Bus Reservation System". Assume appropriate members and member functions
- 4. Apply multi thread programming concept to demonstrate how threads are running with different priority value. Take any real time application to illustrate the above.

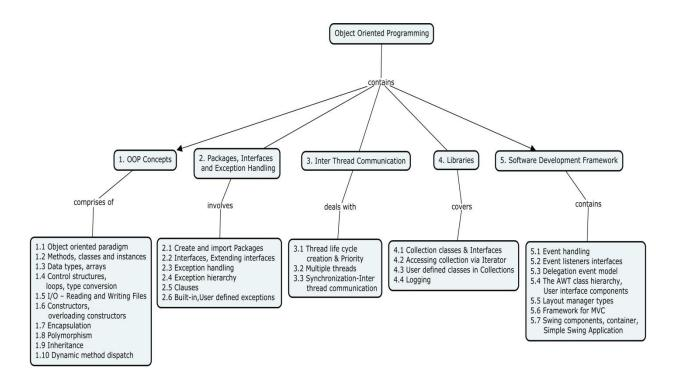
Course Outcome 5 (CO5):

- **1.** Identify the suitable collection for storing the student name (inclusive of duplicates) in the random order. Perform the following operations.
 - a. Display the student name without duplicate
 - b. Arrange the name in ascending order
 - c. Count the number of students with duplicate
 - d. Remove the student whose index is at '5'
- 2. Identify any three levels of logs for electrical billing application. Write a program to generate it and store it in a file.
- 3. List out any four built-in classes in "collections framework".
- 4. List any four "handlers" that uses to handle log information.
- 5. Create any 3 collections for different types of books. Find the name of the book based on the given id. Generate the bill for the purchased books.

Course Outcome 6 (CO6):

- 1. Design and develop an application for bill calculation of a book shop using swing with events.
- 2. Write an applet to perform the 4 basic arithmetic operations as buttons in a form accepting two integers in text boxes and display their result.
- 3. List out any four Listener Interfaces in Event Handling.
- 4. Recall the syntax of different layouts in swing handling.
- 5. Write a java program that simulates a traffic signal. The program lets the user select one of three lights: red, yellow, or green with radio buttons. On selecting a button, an appropriate message with "stop" or "ready" or "go" should appear above the buttons in a selected color. Initially there is no message shown.

Concept Map



Syllabus

Object Oriented Programming Concepts: object-oriented paradigm, methods, classes and instances, data types, arrays, control structures, looping statements, type conversion and casting, I/O – Reading and Writing Files, Constructors, overloading constructors, encapsulation, polymorphism, inheritance, Dynamic Method Dispatch

Packages, Interfaces and Exception Handling: Create and import packages - Interfaces, extending interfaces - Exception handling, exception hierarchy, Clauses, built in exceptions and user defined exceptions

Inter Thread Communication: Thread life cycle, creation & priority - Multiple threads, Synchronization - Inter thread communication

Libraries: Collection classes & Interfaces - Accessing collection via an Iterator - User defined classes in Collections -Logging

Software Development Framework: Event Handling: Events, Event sources, Event classes, Event Listeners Interfaces (Action Listener, Adjustment Listener Focus Listener, Item Listener, Key Listener, Mouse Listener, Text Listener), Delegation event model: handling mouse and keyboard events. The AWT class hierarchy, user interface components - Labels, button, scrollbars, text components, check box, check box groups, choices, lists, layout manager types – boarder, grid, flow and card.

Swing: Framework for MVC, components, containers and Simple Swing Application.

Learning Resources

Herbert Schildt, "Java: The Complete Reference", McGraw-Hill. Ninth Edition, 2014.

- Paul Deitel and Harvey Deitel, "Java How to Program (Early Objects)", Pearson, Eleventh Edition, 2017.
- E.Balagurusamy, "Programming with Java", McGraw-Hill, Fifth Edition, 2014.
- Kathy Sierra, "Head First Java", Shroff publications, Second edition, 2005.
- Cay S. Horstmann and Gary Cornell, "Core Java, Volume I Fundamentals", Prentice Hall, Ninth Edition, 2013.
- Cay S. Horstmann and Gary Cornell, "Core Java, Volume II Advanced Features : 2", Prentice Hall, Eleventh Edition, 2018.

Course Contents and Lecture Schedule

Module No	Topic	No. of Lecture Hours	Course Outcome
1	Object Oriented Programming Concepts		
1.1	Object oriented paradigm - Introduction	2	
1.2	Methods, classes and instances		
1.3	Data types, arrays	1	CO1
1.4	Control structures, looping statements, type conversion	2	
1.5	I/O – Reading and Writing Files	1	
1.6	Constructors, overloading constructors	1	
1.7	Encapsulation	1	
1.8	Polymorphism	1	CO2
1.9	Inheritance	2	
1.10	Dynamic Method Dispatch	1	
2	Packages, Interfaces and Exception Handling	· ·	
2.1	Create and Import packages	1	
2.2	Interfaces, Extending interfaces	2	
2.3	Exception handling	1	000
2.4	Exception hierarchy		CO3
2.5	Clauses	1	
2.6	Built-in and User defined exceptions	1	
3	Inter Thread Communication		
3.1	Thread life cycle, creation & priority	2	
3.2	Multiple threads	2	CO4
3.3	Synchronization - Inter thread communication	2	
4	Libraries	<u>_</u>	
4.1	Collection classes & interfaces	2	
4.2	Accessing collection via an Iterator	1	
4.3	User defined classes in Collections	1 1	CO5
4.4	Logging	2	
5	Software Development Framework		
5.1	Event handling: Events, Event sources, Event classes	1	
0.1	Event listeners interfaces (action listener, adjustment		
5.2	listener focus listener, item listener, key listener, mouse		
0.2	listener, text listener)		
	Delegation event model: handling mouse and keyboard	1	000
5.3	events		CO6
	The AWT class hierarchy, user interface components-	1	
5.4	labels, button, scrollbars, text components, check box,		
	check box groups, choices, lists		
5.6	Layout manager types – boarder, grid, flow and card.	1	

	Framework for MVC	1	
5.7	Swing components, container, Simple Swing Application	1	
	Total Lectures	36	

Course Designers:

Dr.S.Sridevi sridevi@tce.edu
 Mr.M.Manikandakumar mmrit@tce.edu

18IT330	SOFTWARE ENGINEERING	Category	L	Т	Р	Credit
		PC	3	0	0	3

This course presents methods, tools and procedures that enable to control the process of software development and provide the student with a foundation for building quality software in a productive manner. The course highlights the application of systematic, disciplined, quantifiable approach to the development, operation and maintenance of software. The course also enables the students to acquire analytical, critical, technical writing, team building and managerial skills through team project activities by using agile practices

Prerequisite

NIL

Course Outcomes

On the successful completion of the course students will be able to

CO Number	Course Outcome Statement	Weightage*** in %
CO1	Compare traditional and agile software process models	17
CO2	Identify user stories, Story map, functional and non-functional requirements for any given problem	16
CO3	Prepare design documents with standards for the given requirements	23
CO4	Develop test cases using appropriate testing techniques for an application	30
CO5	Illustrate the use of version controlling and tracking mechanisms	6
CO6	Demonstrate DEVOPS life cycle processes	8

CO Mapping with CDIO Curriculum Framework

CO	TCE	Lear	ning Domair	n Level	CDIO Curricular Components
#	Proficiency Scale	Cognitive	Affective	Psychomotor	(X.Y.Z)
CO1	TPS2	Understand	Respond	Guided Response	1.2,2.3.1,2.3.2
CO2	TPS3	Apply	Value	Mechanism	1.2,2.3.1,2.3.2,2.3.3,2.3.4,3.1.4, 3.1.5
CO3	TPS3	Apply	Value	Mechanism	1.2,2.3.1,2.3.2,2.3.3,2.3.4,3.2.3, 4.4.1, 4.4.2
CO4	TPS3	Apply	Value	Mechanism	1.2,2.3.1,2.3.2,2.3.3,2.3.4,4.4.1, 4.4.2 4.5.5
CO5	TPS2	Understand	Respond	Guided Response	1.2,4.3.4
CO6	TPS2	Understand	Respond	Guided Response	1.2,4.3.4, 4.5.3, 4.5.6

Mapping with Programme Outcomes and Programme Specific Outcomes

COs	PO1	PO2	PO3	PO4	PO5	PO6	PO7	PO8	PO9	PO10	PO11	PO12	PSO1	PSO2	PSO3
CO1	М	L						M				S	L		L
CO2	S	M	L		М	M			S	S		S	M	M	M
CO3	S	M	L		М	M			S	S		S	М	L	M
CO4	S	M	L		М				S	S		S	М	L	M
CO5	М	L							S	S		S	L		M
CO6	М	L			L				S	S		S	L		M

S- Strong; M-Medium; L-Low

AssessmentPattern: Cognitive Domain

, 100000 month account 00 g									
Cognitive		Contin Assessme		A	Terminal				
Levels	1	2	3	1	2	3	Examination		
Remember	30	20	20	-	-	-	20		
Understand	40	40	40	-	-	-	30		
Apply	30	40	40	100	100	100	50		
Analyse	0	0	0	-	-	-	0		
Evaluate	0	0	0	-	-	-	0		
Create	0	0	0	-	-	-	0		

AssessmentPattern: Psychomotor

Psychomotor Skill	Miniproject/Assignment/Practical Component
Perception	-
Set	-
Guided Response	50
Mechanism	50
Complex Overt Responses	-
Adaptation	-
Origination	-

Sample Questions for Course Outcome Assessment** Course Outcome 1 (CO1):

- 1. Identify the needs for software engineering.
- 2. Differentiate the various processing models highlighting their advantages and disadvantages.
- 3. As a Project Manager, you have been contracted to build the software for weather monitoring system. Choose a process model that best fits your project and justify your answer comparing with other process models. Explain your choice of process model in detail.
- 4. Using the example of safe home security function, justify how does Agile process model can be implemented in this project. Write advantages and disadvantages
- 5. Explain the roles and responsibilities of software project manager.

Course Outcome 2 (CO2):

- 1. Identify user stories and draw story map for Railway reservation system.
- 2. Explain the requirements analysis process.
- 3. Differentiate the requirements analysis process between various process models
- 4. Signing off contract is a major task in requirements analysis. Justify your answer for this for agile process model.
- 5. Identify functional requirements for Online shopping software
- 6. Identify functional and non-functional requirements for the given case study.

Course Outcome 3 (CO3):

- 1. Draw DFD for the given case study (online shopping software)
- 2. Select use case diagram for the given case study (online shopping software)
- 3. Draw class and sequential diagram for the given case study (online shopping software)
- 4. Construct activity diagram for the given case study (Library Management System)
- 5. Draw use case diagram for Hospital management.

Course Outcome 4 (CO4):

- 1. Explain different testing techniques
- 2. Explain cause-effect testing technique with suitable example
- 3. Design the black-box test suite for software that computes the square root of an input integer which can assume values in the range of 0 to 5000.
- 4. Identify test cases for Prime Number generation program using the cyclomatic complexity
- 5. Draw program dependence graph and write test cases for the given problem.

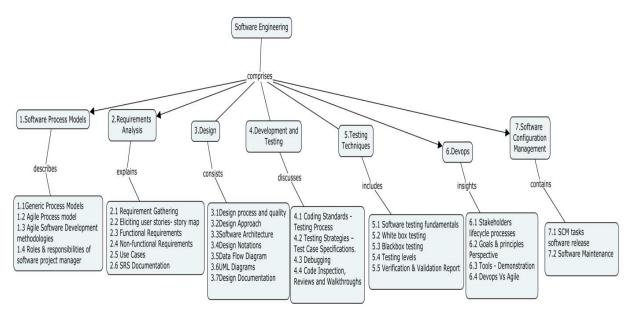
Course Outcome 5 (CO5):

- 1. List SCM tasks.
- 2. Explain version controlling and tracking
- 3. Identify the characteristics of software maintenance.
- 4. Define software release plan.
- 5. Discuss about software reviews

Course Outcome 6 (CO6):

- 1. List Devops stakeholders.
- 2. Identify Devops goals and principles.
- 3. Explain Devops life cycle processes
- 4. Compare Devops and Agile process models
- 5. Describe the advantages of using Devops

Concept Map



Syllabus

Software Process Models: Generic Process Models Vs Agile Process model. Agile Software Development methodologies -Extreme Programming (XP), Adaptive Software Development (ASD) - Dynamic Systems Development Method (DSDM) - Scrum - Crystal - Feature Driven Development (FDD) - Roles and responsibilities of software project manager

Requirements Analysis: Requirement Gathering – Eliciting user stories- story map - Functional Requirements - Non-functional Requirements. Use Cases – SRS Documentation

Design: Design process and quality - Design concepts - design guidelines - Design Approach - Structured approach - Object-oriented approach. Software Architecture- Data design - Architectural styles and patterns - User Interface Design. Design Notations - Data Flow Diagram - Context Diagram - UML Diagrams - Class Diagram - Sequential Diagram - User Interface Design - Design Documentation. Exploration of Design tools

Development and Testing: – Coding Standards –Testing Process – Testing Strategies – Test Case Specifications. Debugging - Code Inspection, Reviews and Walkthroughs

Testing techniques: – Software testing fundamentals – Black box and white box testing - White box testing - Basis path testing- Control structure testing – Program Dependence Graph. Black box testing – Equivalence Partitioning – Boundary Value Analysis – Cause effect graph Testing levels – Unit testing – Integration testing - System testing - Modular testing – Regression testing – User acceptance testing – Verification & Validation Report. Testing tools.

Devops: Stakeholders – Lifecycle processes – Goals & principles –Perspective –Tools - Demonstration of Devops. DevopsVs Agile.

Software Configuration Management: SCM tasks- version control- tracking- software release. Software Maintenance – characteristics, controlling factors, maintenance tasks

Learning Resources

- 1. Orit Hazzan, Yael Dubinsky, "Agile software engineering II", Springer, 2014
- 2. Roger S.Pressman, "Software Engineering A Practitioner's Approach", McGraw Hill, 8th edition, 2014.
- 3. Rajib Mall, "Fundamentals of Software Engineering", PHI, 4th edition, 2014.
- 4. Michael Duffy, "DevOps Automation Cookbook", Kindle editions, 2015
- 5. Adithya P. Mathur, "Foundations of Software Testing", Pearson Education, 2008...
- 6. https://cloudacademy.com/blog/introduction-to-devops/

Course Contents and Lecture Schedule

Module	Topic	No. of	Course	
No.		Hours	Outcome	
1	Software Process Models			
1.1	Generic Process Models	1		
1.2	Agile Process model	1		
1.3	Agile Software Development methodologies			
1.3.1	Extreme Programming (XP)	1		
1.3.2	Adaptive Software Development (ASD)	I		
1.3.3	Dynamic Systems Development Method (DSDM)	1	CO1	
1.3.4	Scrum			
1.3.5	Crystal	1		
1.3.6	Feature Driven Development (FDD)			
1.4	Roles and responsibilities of software project manager	1		
2	Requirements Analysis			
2.1	Requirement Gathering	1		
2.2	Eliciting user stories- story map	1		
2.3	Functional Requirements	1	CO2	
2.4	Non-functional Requirements	1	002	
2.5	Use Cases	1		
2.6	SRS Documentation	1		
3	Design			
3.1	Design process and quality - Design concepts – Design guidelines	1		
3.2	Design Approach - Structured approach – Object-oriented approach.	1		
3.3	Software Architecture - Data design –Architectural styles and patterns	1	CO3	
3.4	Design Notations			
3.5	Data Flow Diagram – Context Diagram	2		
3.6	UML Diagrams – Class Diagram - Sequential Diagram – User Interface Design	2		
3.7	Design Documentation	1		
4	Development and Testing	<u> </u>		
4.1	Coding Standards –Testing Process -	1		
4.2	Testing Strategies – Test Case Specifications.		CO4	
4.3	Debugging	1		
4.4	Code Inspection, Reviews and Walkthroughs	1		
5	Testing techniques			
5.1	Software testing fundamentals	1		
5.2	White box testing	2		

5.2.1	Basis path testing					
5.2.2	Control structure testing					
5.2.3	Program Dependence Graph					
5.3	Black box testing					
5.3.1	Equivalence Partitioning	2	CO4			
5.3.2	Boundary Value Analysis					
5.3.3	Cause effect graph					
5.4	Testing levels – Unit testing – Integration testing - System testing -Modular testing – Regression testing –User acceptance testing	1				
5.5	Verification & Validation Report	1				
5.6	Testing tools	1				
6	Devops					
6.1	Stakeholders – lifecycle processes	1				
6.2	Goals & principles – Perspective	1	CO6			
6.3	Tools - Demonstration	1				
6.4	DevopsVs Agile	1				
7	Software Configuration Management					
7.1	SCM tasks- version control- tracking- software release.	1	CO5			
7.2	Software Maintenance – characteristics, controlling factors, maintenance tasks	1	COS			
	Total Hours	36				

Course Designers:

- R.Suganya rsuganya@tce.edu
 S.Pudu Malar spmit@tce.edu

18IT340	DATA STRUCTURES	Category	L	Т	Р	Credit
		PC	3	0	0	3

The course introduces the fundamental data structures and their operations. The course discusses the use of linear and non-linear data structures with real time applications. It strives to strengthen the programming ability of students to solve problems and write efficient algorithms using suitable data structures.

Prerequisite

Basic Programming Skills

Course Outcomes

On the successful completion of the course students will be able to

CO Number	Course Outcome Statement	Weightage in %
CO1	Use suitable linear ADT data structures and their operations for solving a given problem	25%
CO2	Use suitable non-linear ADT data structures and their operations for solving a given problem	30%
CO3	Illustrate hash table and sets data structure and their operations for simple applications	15%
CO4	Compute space and time complexity of a given problem	10%
CO5	Interpret computational efficiency of searching and sorting algorithms	10%
CO6	Formulate solutions by using suitable ADTs and write efficient procedures for implementing problems	10%

CO Ma _l	CO Mapping with CDIO Curriculum Framework									
CO#	TCE	Lea	rning Doma	in Level	CDIO Curricular Components					
	Proficiency Scale	Cognitive	Affective	Psychomotor	(X.Y.Z)					
CO1	TPS3	Apply	Value	Mechanism	1.2, 2.1.1, 2.4.5, 2.4.6					
CO2	TPS3	Apply	Value	Mechanism	1.2, 2.1.1, 2.4.5, 2.4.6					
CO3	TPS3	Apply	Value	Mechanism	1.2, 2.1.1, 2.4.5, 2.4.6					
CO4	TPS3	Apply	Value	Mechanism	1.2, 2.4.5, 2.4.6					
CO5	TPS3	Apply	Value	Mechanism	1.2, 2.1.1, 2.4.5, 2.4.6					
CO6	TPS3	Apply	Value	Mechanism	1.2, 2.1.1, 2.4.5, 2.4.6, 2.5.1, 3.1.1, 3.1.2, 3.2.3, 3.2.4, 4.1.1, 4.1.2, 4.5.1					

Mapping with Programme Outcomes and Programme Specific Outcomes

COs		PO2	PO3		PO6	P07	PO8	PO9	PO10	PO11	PO12	PSO1	PSO2	PSO3
CO1	S	М	L	S			М				S	М	М	L
CO2	S	М	L	S			М				S	М	М	L
CO3	S	М	L	S			М				S	М	М	L
CO4	S	М	L	S			М				Ø	М	М	L
CO5	S	М	L	S			L				Ø	М	М	L
CO6	S	М	L	S	S	L	S	S	S	М	S	М	S	S

S- Strong; M-Medium; L-Low

Assessment Pattern: Cognitive Domain

/ logogonioni i		9					
Cognitive Levels	Continu	ous Ass Tests	essment		Assignme	nt	Terminal Examination
Levels	1	2	3	1	2	3	
Remember	30	20	20	-	-	-	20
Understand	30	40	40	-	-	-	40
Apply	40	40	40	10	10	10	40
Analyze	0	0	0	-	-	-	0
Evaluate	0	0	0	-	-	-	0
Create	0	0	0	-	-	-	0

Assessment Pattern: Psychomotor

Assessment Fattern. Fsycholic) (OI
Psychomotor Skill	Mini-project / Assignment / Practical Component
Perception	-
Set	10
Guided Response	30
Mechanism	60
Complex Overt Responses	-
Adaptation	-
Origination	-

Sample Questions for Course Outcome Assessment

Course Outcome 1 (CO1):

- 1. Insert the elements into the Singly Linked list so that the list is sorted
- 2. Use Stack to check whether the given string is palindrome or not
- 3. Select the appropriate data structure to check the palindrome so as to minimize the traversal

Course Outcome 2 (CO2):

- 1. AVL tree is better than Binary Search Tree. Give reason.
- 2. Identify the suitable data structure so as to delete the minimum element from the list.
- 3. Insert the A to J into the suitable data structure, so that search always yields O(log n) time.

Course Outcome3 (CO3):

- 1. Demonstrate the operations of Set ADT with suitable examples.
- 2. Suggest the suitable collision resolution strategies when the given keys are hashed into the hash table
- 3. List different collision resolving strategies in Hashing technique

Course Outcome 4 (CO4):

- 1. List few O(n²) and O(n log n) sorting algorithms
- 2. Describe the potential advantages of notations Ω , θ , O
- 3. Find the space complexity and time complexity of matrix multiplication

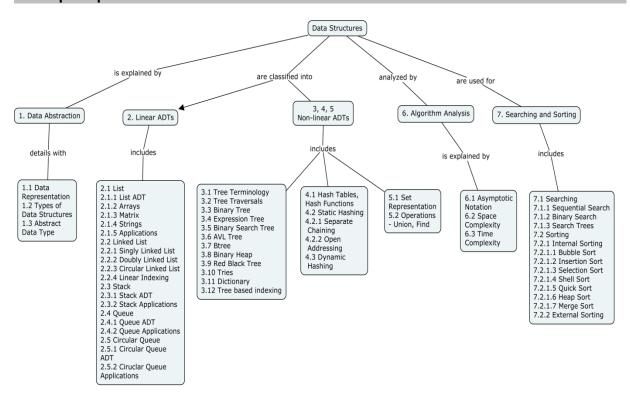
Course Outcome 5 (CO5):

- 1. Compare linear and binary search techniques
- 2. Write procedure and sort the elements using insertion sort
- 3. Demonstrate Merge sort for the set of numbers

Course Outcome 6 (CO6):

- 1. Convert infix expression to postfix using stack ADT
- 2. Solve polynomial equation using singly linked list ADT
- 3. Mini-project implementation

Concept Map



Syllabus

Data Abstraction: Data Representation - Types of Data Structures - Abstract Data Type (ADT)

Linear ADTs: List - Arrays - Matrix - String - Applications - Stack - Queue - Circular Queue - Linked List - Singly Linked List, Doubly Linked List, Circular Linked List, Applications -

Passed in Board of Studies Meeting on 11.05.2019 Approved in58th Academic Council Meeting on 15.06.2019

Expression evaluation, Recursion, FCFS Algorithm, Round Robin Scheduling Algorithm, Linear Indexing

Non-linear ADTs: Tree Terminology - Tree traversals - Binary tree - Expression Tree - Binary Search Tree - AVL Tree - B-tree - Binary Heap (Priority Queue) - Red Black Tree, Tries, Applications - Dictionary - Tree-based indexing

Tables: Hash Tables - Hash Functions - Static Hashing - Separate Chaining, Open Addressing - Dynamic Hashing

Sets: Representation - Operations - Union, Find

Algorithm Analysis: Asymptotic Measures - Space Complexity - Time Complexity

Searching and Sorting: Sequential Search - Binary Search - Search trees - Internal Sorting - Bubble Sort, Insertion Sort, Selection Sort, Shell Sort, Quick Sort, Merge Sort - External Sorting

Learning Resources

- 1. M. A. Weiss, "Data Structures and Algorithm Analysis in C", Second Edition, Pearson Education, 2012.
- 2. Richard Gilberg, Behrouz A. Forouzan, "Data Structures: A Pseudo code Approach with C", Second edition, India Edition 2007.
- 3. S Sridhar, "Design and Analysis of Algorithms", 1st edition, Oxford University Press, 2014.
- 4. BasantAgarwal, BejaminBaka, "Hands-On Data Structures and Algorithms with Python: Write complex and powerful code using the latest features of Python 3.7, 2nd Edition, 2018
- 5. Aho, J.E. Hopcroft and J.D. Ullman, "Data Structures and Algorithms", Pearson Education, 1983.
- 6. Ellis Horowitz, SartajSahni, SanguthevarRajasekaran, "Fundamentals of Computer Algorithms", Galgotia Publications, 2010.
- 7. NPTEL's Course for Data Structures http://nptel.ac.in/courses/Webcourse-contents/IIT- %20Guwahati/data_str_algo/frameset.htm
- 8. Web Reference for Data Structures https://www.geeksforgeeks.org/data-structures
- 9. Web Reference for Data Structures -https://www.hackerrank.com/domains/data-structures
- 10. Web Reference for Data Structures www.leetcode.com/

Course Contents and Lecture Schedule

Module No.	Topic	No. of Hours	Course Outcome
1	Data Abstraction		
1.1	Data Representation		CO1
1.2	Types of Data Structures	1	001
1.3	Abstract Data Type (ADT)		
2	Linear ADTs		
2.1	List		
2.1.1	List ADT	1	CO1,
2.1.2	Arrays	ı	CO1,
2.1.3	Matrix	1	000
2.1.4	Strings	1	

2.1.5	Applications			
2.2	Linked List			
2.2.1	Singly Linked List ADT	2		
2.2.2	Doubly Linked List ADT			
2.2.3	Circular Linked List ADT	2		
2.2.4	Applications - Linear Indexing			
2.3	Stack			
2.3.1	Stack ADT	1		
2.3.2	Applications - Expression Evaluation	1		
2.3.3	Applications - Recursion	1		
2.4	Queue			
2.4.1	Queue ADT	4		
2.4.2	Applications - FCFS Algorithm	1		
2.5	Circular Queue			
2.5.1	Circular Queue ADT	1		
2.5.2	Applications - Round Robin Algorithm	1		
3	Non-linear ADTs			
3.1	Tree Terminology	4		
3.2	Tree Traversals	1		
3.3	Binary Tree	1		
3.4	Expression Tree	1		
3.5	Binary Search Tree	1		
3.6	AVL Tree	1	CO2,	
3.7	B-tree	1	CO6	
3.8	Binary Heap (Priority Queue)	1		
3.9	Red Black Tree	4		
3.10	Tries	1		
3.11	Applications - Dictionary	4		
3.12	Applications - Tree-based indexing	1		
4	Tables			
4.1	Hash Tables, Hash Functions	1		
4.2	Static Hashing			
4.2.1	Separate Chaining	1		
4.2.2	Open Addressing		CO3,	
4.3	Dynamic Hashing	1	CO6	
5	Sets			
5.1	Representation	1		
5.2	Operations: Union and Find	1		
6	Algorithm Analysis			
6.1	Aysmptotic Measures		CO4,	
6.2	Space Complexity	2	CO4, CO6	
6.3	Time Complexity			
7	Searching and Sorting			
7.1	Searching Techniques	1	CO5,	

7.1.1	Sequential Search		CO6
7.1.2	Binary Search		
7.1.3	Search Trees		
7.2	Sorting Techniques		
7.2.1	Internal Sorting		
7.2.1.1	Bubble Sort		
7.2.1.2	Insertion Sort	1	
7.2.1.3	Selection Sort		
7.2.1.4	Shell Sort		
7.2.1.5	Quick Sort	1	
7.2.1.6	Heap Sort	1	
7.2.1.7	Merge Sort	1	
7.2.2	External Sorting	1	
	Total Lecture Hours	36	

Course Designers:

1. A.M. Abirami <u>abiramiam.@tce.edu</u>

2. E. Ramanujam erit@tce.edu

18IT380	DATA STRUCTURES LAB	Category	L	Т	Р	Credit
		PC	0	0	2	1

The course is designed to develop programming skills for writing applications using linear and non-linear data structures. It strengthens the logical reasoning skills of students to solve problems and write efficient algorithms using suitable data structures.

Prerequisite

Basic Programming Skills

Course Outcomes

On the successful completion of the course students will be able to

CO	Course Outcome Statement	Weightage
Number		in %
CO1	Use suitable array-based linear data structures for a given problem	35%
CO2	Use suitable linked list data structures for a given problem	30%
CO3	Use suitable tree data structures for a given problem	15%
CO4	Use suitable hashing techniques and sets for a given problem	7%
CO5	Experiment with different searching and sorting algorithms using time complexity measures	7%
CO6	Develop solutions for real time applications using suitable linear or non- linear data structures and communication skills by involving in project teams	6%

CO Mapping with CDIO Curriculum Framework

	sping min CD				
CO	TCE	Lea	rning Doma	in Level	CDIO Curricular Components
#	Proficiency	Cognitive	Affective	Psychomotor	(X.Y.Z)
	Scale				
CO1	TPS3	Apply	Value	Mechanism	1.2, 2.1.1, 2.1.5
CO2	TPS3	Apply	Value	Mechanism	1.2, 2.1.1, 2.1.5
CO3	TPS3	Apply	Value	Mechanism	1.2, 2.1.1, 2.1.5
CO4	TPS3	Apply	Value	Mechanism	1.2, 2.1.1, 2.1.5
CO5	TPS3	Apply	Value	Mechanism	1.2, 2.1.1, 2.1.5
CO6	TPS3	Apply	Value	Mechanism	1.2, 2.1.1, 2.1.5, 2.5.1, 3.1.1,
					3.2.3, 3.2.4, 4.1.1, 4.5.1,

Mapping with Programme Outcomesand Programme Specific Outcomes

COs	PO1	PO2	PO3	PO4	PO5	PO6	P07	PO8	PO9	PO 10	PO 11	PO 12	PSO1	PSO2	PSO3
CO1	S	М	L		S			S				S	М	М	L
CO2	S	М	L		S			S				S	М	М	Г
CO3	S	М	L		S			S				S	М	М	L
CO4	S	М	L		S			S				S	М	М	L
CO5	S	М	L		S			S				S	М	М	L
CO6	S	М	L		S	S	L	S	S	s	М	S	М	S	S

S- Strong; M-Medium; L-Low

Assessment Pattern: Cognitive Domain

Cognitive Levels	Model Examination	Terminal Examination
Remember	-	-
Understand	10	-
Apply	90	100
Analyze	-	-
Evaluate	-	-
Create	-	-

Assessment Pattern: Psychomotor

Psychomotor Skill	Miniproject/Practical Component/Observation
Perception	-
Set	10
Guided Response	40
Mechanism	50
Complex Overt Responses	-
Adaptation	-
Origination	-

List of Experiments/Activities with CO Mapping

S. No	Торіс	No. of Sessions	COs Mapping
1	Implementation of List ADT using array and structures for simple applications	1	
2	Implementation of Matrix ADT using array and pointers for simple applications	1	CO1
3	Implementation of String Algorithms (eg. string matching) for simple applications	1	
4	Implementation of List ADT using Linked List and its applications	1	CO2
5	Implementation of Stack ADT for simple applications i. Two way stack ii. Stack Applications	1	CO1
6	Implementation of Queue ADT, Queue Applications		COT
7	Implementation of Circular Queue ADT, Circular Queue Applications	1	
8	Implementation of List ADT using Doubly Linked List, Applications	1	CO2
9	Implementation of List ADT using Circular linked list, Applications	1	CO2
10	Implementation of Binary Search Tree ADT	1	CO3
11	Implementation of Binary Heap ADT	1	COS
12	Implementation of Hashing techniques	1	CO4
13	Performance analysis of searching and sorting algorithms	1	CO5
14	Mini-project Implementation and review		CO6
	Total Sessions	12	

Learning Resources

- GeeksforGeeks www.geeksforgeeks.org
 HackerRank www.hackerrank.com

Course Designers:

abiramiam.@tce.edu erit@tce.edu 1. A.M. Abirami

2. E. Ramanujam

18IT361	IT OPERATIONS AND MANAGEMENT

Category	L	Т	Р	Credit
ES	2	0	2	3

This course intends to provide basic knowledge on system administration to administer Linux/Windows machines and further explores IT operations concepts such as server Management, Storage, Back-up and Business Continuity Planning

Prerequisite

NIL

Course Outcomes

On the successful completion of the course students will be able to

CO		
Number		in %
CO1	Manage users and groups in a linux environment using appropriate commands and shell scripts	20
CO2	Use bash scripting for handling Files, directories and devices in a linux system	25
CO3	Use Active Directory Domain services to manage users, groups, devices and resources in a Windows environment	20
CO4	Make use of roles included in windows server core such as DNS server, DHCP server, HyperV for system administration purposes	20
CO5	Describe the functionalities, Configuration, monitoring and Power budget for different types of servers	5
CO6	Summarize various techniques and strategies of data storage and backup solutions for enterprises.	10

CO Mapping with CDIO Curriculum Framework

CO	TCE	Learning Domain Level			CDIO Curricular Components
#	Proficiency	Cognitive	Affective	Psychomotor	(X.Y.Z)
	Scale			-	
CO1	TPS3	Apply	Value	Mechanism	1.2, 2.1.1,2.1.5,3.1, 4.6.2
CO2	TPS3	Apply	Value	Mechanism	1.2,2.1.1,2.1.5,3.1, 4.6.2
CO3	TPS2	Apply	Value	Mechanism	1.2,2.3.3
CO4	TPS2	Apply	Value	Mechanism	1.2,2.2.2,2.3.2,
CO5	TPS2	Understand	Respond	Guided	1.2, 2.1.1,2.1.5,2,2.2.2,3.1
				Response	
CO6	TPS2	Understand	Respond	Guided	1.2,2.1.5,2.2.2
				Response	

Mapping with Programme Outcomes and Programme Specific Outcomes

COs	PO1	PO2	PO3	PO4	PO5	PO6	P07	PO8	PO9	PO10	PO11	PO12	PSO1	PSO2	PSO3
CO1	S	М	L		S			М	М	М		M	М	М	L
CO2	S	М	L		S			М	М	М		M	М	М	L
CO3	S	М	L		S			М	М	М			М	М	
CO4	S	М	L		S			М	М	М			М	М	L
CO5	М	L					М						L		
CO6	М	L					М						L		L

S- Strong; M-Medium; L-Low

AssessmentPattern: Cognitive Domain

Cognitive	Con	tinuousAs: Tests		Model Exam	Practical Component/	Terminal	
Levels	1	2	3		Observation	Exam	
Remember	20	20	20	0	0	20	
Understand	20	20	80	20	20	20	
Apply	60	60	0	80	80	60	
Analyse	0	0	0	0	0	0	
Evaluate	0	0	0	0	0	0	
Create	0	0	0	0	0	0	

AssessmentPattern: Psychomotor

Psychomotor Skill	Miniproject/Assignment/Practical Component
Perception	0
Set	0
Guided Response	20
Mechanism	80
Complex Overt Responses	0
Adaptation	0
Origination	0

Sample Questions for Course Outcome Assessment**

Course Outcome 1 (CO1):

- 1. Use user management commands and options to write the shell script for the following scenario:
 - a) Create a directory "Office" and a file "employee.txt".
 - b) Create 3 users Clerk, Accountant, Manager and add all the 3 users in a group Sections.
 - c) Set user id and password for all the 3 users
- 2. Find the appropriate commands to find the unique entries and Sort the /etc/group file using the field separator and starting position options

Course Outcome 2 (CO2):

- 1. Use appropriate Linux commands in a bash script such that first 5 lines and last 2 lines of the file accesscontrol.txt would be displayed
- 2. Perform the following using bash script
 - a) Create a new user with appropriate home directory and a new group
 - b) Assign the new user created to the new group

c) Create a new user with the UID 1230

Course Outcome 3 (CO3):

- 1. Produce the correct Sequence of steps to administer active directory by managing and maintaining domain controller in windows server 2012
- 2. Explain the procedure for setting system password and account lockout policies in windows machine.

Course Outcome 4 (CO4):

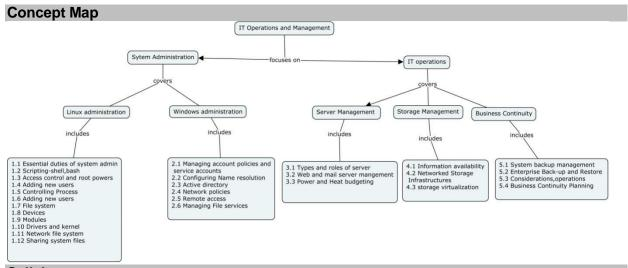
- 1. Identify the steps to manage file services in windows server 2012
- 2. Illustrate the steps to configure name resolution in windows server 2012

Course Outcome 5 (CO5):

- 1. Explain the schemes of Power budgeting
- 2. Illustrate the architecture of Application Server
- 3. List the steps of configuring a Mail Server

Course Outcome 6 (CO6):

- 1. State the purpose of performing operation backup, disaster recovery and archiving?
- 2. Explain the various business/technical considerations for implementing a backup solution?
- 3. Illustrate the components of bacula and sequence the steps to perform backup and restore of your system's root directory



Syllabus

Linux Administration- Essential duties of system admin-Scripting – Shell - Shell Configuration - Access control and Root powers- Adding new users- Controlling Process- File system- Devices- Modules- Drivers and kernel - Network file system - sharing system files

Windows Administration - Managing account policies and service accounts- Configuring Name resolution- Active directory- Network policies- Remote access- Managing File services

Server Management - Types of servers - Roles of Server - Web Server Management - Mail server Management - Setup - Monitoring - Optimization - Power and Heat budgeting

Storage Management- Information availability - Networked Storage Infrastructures (NAS, SAN) - RAID - Storage Virtualization

Business Continuity - System Backup management- Enterprise Back-up and Recovery: Considerations , Operations - Backup Granularity, Methods, Technologies - Replication - Business Continuity Planning

Learning Resources

- Evi Nemeth, Garth Snyder, Trent R. Hein, Ben Whaley, "UNIX and Linux System Administration Handbook", 5th edition, Pearson education, 2017.
- Orin Thomas, "Administering Windows Server 2012 Training guide", O'Reilly Media, 2014
- EMC Education Services," Information Storage and Management", Wiley, 2nd edition, 2012
- Gilbert Held, "Server Management (Best Practices Book 9)", Auerbach Publications, 1st edition.2000
- Nicholas Wells, "Guide to Linux Installation and Administration", Course Technology Inc; 2nd Revised edition, 2003
- Matthias KalleDalheimer, Matt Welsh, "Running Linux", Om books, Fifth Edition, 2006.
- Robert Spalding, "Storage Networks :The Complete Reference", Tata McGraw Hill,Osborne,2017
- Backup management-https://www.baculasystems.com/training
- System administration and engineering training https://www.cbtnuggets.com/ittraining/systems-administration-engineering
- System administration certification https://www.koenigsolutions.com/specialization/system-administration-training-courses.aspx

	ontents and Lecture Schedule			
Module No	Topic	No. of Hours	Course Outcome	
1	Basic Linux Administration		CO1, CO2	
1.1	Essential duties of system admin	3		
1.2	Shell scripting - Configuration	3		
1.3	Access control and Root powers	1		
1.3	Controlling Process	1		
1.4	Adding new users	2		
1.5	File system			
1.6	Devices	2		
1.7	Modules			
1.8	Drivers and kernel	1		
1.9	Network file system	1		
1.10	Sharing system files	1		
2	Windows Administration		CO3,CO4	
2.1	Managing account policies and service accounts	1		
2.2	Configuring Name resolution	1		
2.3	Active directory	1		
2.4	Network policies	1	1	
2.5	Remote access			
2.6	Managing File services	1		
3	Server Management		CO5	
3.1	Types of servers - Roles of Server	1		
3.2	Web Server Management - Setup - Monitoring -	1		
	Optimization			

3.3	Mailserver Management - Setup - Monitoring - Optimization	1	
3.4	Power and Heat budgeting		
4	Storage Management		CO6
4.1	Information availability	1	
4.2	Networked Storage Infrastructures	1	
4.3	RAID	1	
4.4	Storage Virtualization	I	
5	Business Continuity		
5.1	System Backup - Replication	1	
5.2	Enterprise Back-up and Restore	ı	
5.3	Business Continuity Planning	1	
	Total No. of Lecture Hours	24	

List of Experiments

S. No	Description	No. of Hours	Course Outcome
	Linux Administration		
1	Shell scripting and Configuration	2	CO1
2	Access management	2	
3	User management	2	
4	File System Management	2	
5	Web server management	2	
6	Mail server management	2	
7	Backup	2	CO1
8	Network file system	1	CO1
9	Sharing system files	1	
	Windows Administration		
10	Managing account policies and service accounts	2	CO2
11	Configuring Name resolution	1	
12	Active directory	2	
13	Remote access	1	
14	Managing File services	2	
	Total Lectures	24	

Course Designers

1. S.ThiruchadaiPandeeswari

eshwarimsp@tce.edu

18IT370	OBJECT ORIENTED PROGRAMMING	Category	L	Т	Р	Credit
	LAB	PC	0	0	2	1

This course provides knowledge and skills on object oriented concepts such as inheritance, polymorphism and also the concepts such as threading, packages, exceptions and collections. It also provides knowledge at analyze level on selecting java libraries to implement logging and swing for an application.

Prerequisite

Nil

Course Outcomes

On successful completion of the course, students will be able to

Course	Outcomes	Weightage in %
CO1	Apply Basic Programming concepts like type casting, control structures, looping statements, I/O Operations etc.	16
CO2	Apply object oriented concepts like abstraction, encapsulation, polymorphism and inheritance to solve the given problem.	25
CO3	Develop applications that use packages, interfaces, exceptions, and threads for the given requirements.	25
CO4	Implement Collections and logging to solve the given problem.	17
CO5	Examine suitable Application Programming Interfaces (APIs) to incorporate swing concepts in the given application.	9
CO6	Develop applications for the given real time problems based on core and advanced OOP concepts.	8

CO Mapping with CDIO Curriculum Framework

СО	TCE	Learning D	omain Leve	el	CDIO Curricular Components
	Proficiency Scale	Cognitive	Affective	Psychomotor	(X.Y.Z)
CO1	TPS3	Apply	Value	Mechanism	1.2, 2.1.1, 2.1.5, 2.4.3, 2.4.6, 2.4.7, 2.5.1, 3.1.1, 3.2.1 3.2.6, 4.1.1, 4.3.1, 4.4.3, 4.5.3, 4.5.5
CO2	TPS3	Apply	Value	Mechanism	1.2, 2.1.1, 2.1.5, 2.4.3, 2.4.6, 2.4.7, 2.5.1, 3.1.1, 3.2.1 3.2.6, 4.1.1, 4.3.1, 4.4.3, 4.5.3, 4.5.5
CO3	TPS3	Apply	Value	Mechanism	1.2, 2.1.1, 2.1.5, 2.4.3, 2.4.6, 2.4.7, 2.5.1, 3.1.1, 3.2.1 3.2.6, 4.1.1, 4.3.1, 4.4.3, 4.5.3, 4.5.5
CO4	TPS3	Apply	Value	Mechanism	1.2, 2.1.1, 2.1.5, 2.4.3, 2.4.6, 2.4.7, 2.5.1, 3.1.1, 3.2.1 3.2.6, 4.1.1, 4.3.1, 4.4.3, 4.5.3, 4.5.5
CO5	TPS3	Apply	Value	Mechanism	1.2, 2.1.1, 2.1.5, 2.4.3, 2.4.6, 2.4.7, 2.5.1, 3.1.1, 3.2.1 3.2.6, 4.1.1, 4.3.1, 4.4.3, 4.5.3

CO6	TPS4	Analyze	Organize	Complex Overt	1.2, 2.1.1, 2.1.5, 2.4.3, 2.4.6, 2.4.7,
				Responses	2.5.1, 3.1.1, 3.2.1 - 3.2.6, 4.1.1,
					4.3.1, 4.4.3, 4.5.3, 4.5.5

Mapping with Programme Outcomes / Programme Specific Outcomes

COs	PO1	PO2	PO3	PO4	PO5	PO6	PO7	PO8	PO9	PO10	PO11	PO12	PSO1	PSO2	PSO3
CO1	S	М	L		L			L	М	М		М	М	L	М
CO2	S	М	L		L			L	М	М		М	М	L	М
CO3	S	М	L		М			М	S	S		S	М	М	М
CO4	S	М	L		М			М	S	S		S	М	М	М
CO5	S	М	L		М			М	S	S		S	М	М	М
CO6	S	S	М	L	М			М	S	S		S	S	М	М

S - Strong, M - Medium, L - Low

Assessment Pattern: Cognitive Domain

Accessment Fattern. Cognitive Demain								
Cognitive Levels	Model Examination	Terminal Examination						
Remember	-	-						
Understand	20	20						
Apply	60	60						
Analyse	20	20						
Evaluate	0	0						
Create	0	0						

Assessment Pattern: Psychomotor

, 100000 months							
Psychomotor Skill	Mini project /Practical Component/Observation						
Perception	-						
Set	-						
Guided Response	20						
Mechanism	80						
Complex Overt Responses							
Adaptation							
Origination	•						

List of Experiments/Activities with CO Mapping

Exp No.	List of Experiments	No. of Hours	Course Outcome
1.	Use of data types, operators, scope and life time of variables, Type casting	2	CO1
2.	Practice Java I/O	2	
3.	Demonstrate Encapsulation	2	CO2
4.	Practice Inheritance	2	
5.	Practice Polymorphism	2	
6.	Practice Packages & Interfaces	2	CO3
7.	Demonstrate built-in Exceptions and User defined Exceptions	2	
8.	Practice Threading	2	
9.	Practice Collections with string methods	2	CO4
10.	Practice Logging with JAR	2	

11.	Practice Event Handling with Swing	2	CO5
12.	Case study on J2EE Concepts like Servlet/Spring frameworks/Struts	2	CO6
	Total Hours	24	

Course Designers

Dr.S.Sridevi sridevi@tce.edu
 M. Manikandakumar mmkit@tce.edu

B.Tech Information Technology 2018-19_PC

18IT380	DATA STRUCTURES LAB	Category	L	Т	Р	Credit
		PC	0	0	2	1

The course is designed to develop programming skills for writing applications using linear and non-linear data structures. It strengthens the logical reasoning skills of students to solve problems and write efficient algorithms using suitable data structures.

Prerequisite

Basic Programming Skills

Course Outcomes

On the successful completion of the course students will be able to

CO	Course Outcome Statement	Weightage			
Number		in %			
CO1	Use suitable array-based linear data structures for a given problem	35%			
CO2	Use suitable linked list data structures for a given problem	30%			
CO3	Use suitable tree data structures for a given problem	15%			
CO4	Use suitable hashing techniques and sets for a given problem	7%			
CO5	Experiment with different searching and sorting algorithms using time complexity measures	7%			
CO6	Develop solutions for real time applications using suitable linear or non- linear data structures and communication skills by involving in project teams	6%			

CO Mapping with CDIO Curriculum Framework

CO	TCE	Learning Domain Level			CDIO Curricular Components
#	Proficiency	Cognitive			(X.Y.Z)
	Scale			j	,
CO1	TPS3	Apply	Value	Mechanism	1.2, 2.1.1, 2.1.5
CO2	TPS3	Apply	Value	Mechanism	1.2, 2.1.1, 2.1.5
CO3	TPS3	Apply	Value	Mechanism	1.2, 2.1.1, 2.1.5
CO4	TPS3	Apply	Value	Mechanism	1.2, 2.1.1, 2.1.5
CO5	TPS3	Apply	Value	Mechanism	1.2, 2.1.1, 2.1.5
CO6	TPS3	Apply	Value	Mechanism	1.2, 2.1.1, 2.1.5, 2.5.1, 3.1.1,
					3.2.3, 3.2.4, 4.1.1, 4.5.1,

Mapping with Programme Outcomes and Programme Specific Outcomes

COs	PO1	PO2	PO3	PO4	PO5	PO6	P07	PO8	PO9	PO 10	PO 11	PO 12	PSO1	PSO2	PSO3
CO1	S	М	L		S			S				S	М	М	L
CO2	S	М	L		S			S				S	М	М	L
CO3	S	М	L		S			S				S	М	М	L
CO4	S	М	L		S			S				S	М	М	L
CO5	S	М	L		S			S				S	М	М	L
CO6	S	М	L		S	S	L	S	S	S	М	S	М	S	S

S- Strong; M-Medium; L-Low

Assessment Pattern: Cognitive Domain

Cognitive Levels	Model Examination	Terminal Examination
Remember	-	-
Understand	10	-
Apply	90	100
Analyze	-	-
Evaluate	-	-
Create	-	-

Assessment Pattern: Psychomotor

Psychomotor Skill	Miniproject/Practical Component/Observation
Perception	-
Set	10
Guided Response	40
Mechanism	50
Complex Overt Responses	-
Adaptation	-
Origination	-

List of Experiments/Activities with CO Mapping

S. No	Topic	No. of Sessions	COs Mapping
1	Implementation of List ADT using array and structures for simple applications	1	
2	Implementation of Matrix ADT using array and pointers for simple applications	1	CO1
3	Implementation of String Algorithms (eg. string matching) for simple applications	1	
4	Implementation of List ADT using Linked List and its applications	1	CO2
5	Implementation of Stack ADT for simple applications i. Two way stack ii. Stack Applications	1	CO1
6	Implementation of Queue ADT, Queue Applications		COT
7	Implementation of Circular Queue ADT, Circular Queue Applications	1	
8	Implementation of List ADT using Doubly Linked List, Applications	1	CO2
9	Implementation of List ADT using Circular linked list, Applications	1	CO2
10	Implementation of Binary Search Tree ADT	1	CO3
11	Implementation of Binary Heap ADT	1	CO3
12	Implementation of Hashing techniques	1	CO4
13	Performance analysis of searching and sorting algorithms	1	CO5
14	Mini-project Implementation and review	•	CO6
	Total Sessions	12	

Learning Resources

- GeeksforGeeks www.geeksforgeeks.org
 HackerRank www.hackerrank.com

Course Designers:

abiramiam.@tce.edu erit@tce.edu 1. A.M. Abirami

2. E. Ramanujam

18ES390	DESIGN THINKING	Category	L	Т	Р	Credit
		ES	1		2	2

Design has been defined as a "systematic, intelligent process in which designers generate, evaluate, and specify concepts for devices, systems, or processes whose form and function achieve clients' objectives or users' needs while satisfying a specified set of constraints". Human-centered design is defined as a process and a set of techniques used to create new solutions for the world. Solutions include products, services, environments, organizations, and modes of interaction. The reason this process is called "human-centered" is because it starts with the people we are designing for. This course facilitates the development of students' professional skills through their team engagement in developing conceptual design for a local community problem.

Prerequisite

Nil

Course Outcomes

On the successful completion of the course students will be able to

CO	Course Outcome Statement	Weightage
Number		in %
CO1	Identify a specific social need to be addressed	20
CO2	Identify stakeholder's requirements for the societal project	20
CO3	Develop measurable criteria in which design concepts can be evaluated	10
CO4	Develop prototypes of multiple concepts using user's feedback	30
CO5	Select the best design solution among the potential solutions with its	20
	functional decomposition	

CO Mapping with CDIO Curriculum Framework

CO IVIA	SO Mapping with Colo Curriculum Framework									
CO	TCE	Lea	rning Doma	in Level	CDIO Curricular Components					
#	Proficiency	Cognitive	Affective	Psychomotor	(X.Y.Z)					
	Scale	_		-						
CO1	TPS3	Apply	Value	Mechanism	1.1, 1.2, 2.1.1, 3.1.2, 3.2.3,					
					3.2.6, 4.1.2					
CO2	TPS3	Apply	Value	Mechanism	1.1, 1.2, 2.1.2, 2.5.1, 2.5.2,					
					3.1.2, 3.2.3, 3.2.6, 4.1.2					
CO3	TPS3	Apply	Value	Mechanism	1.1, 1.2, 2.1.3, 3.1.2, 3.2.3,					
					3.2.6, 4.1.2, 4.3.1					
CO4	TPS3	Apply	Value	Mechanism	1.1, 1.2, 2.1.4, 3.1.2, 3.2.3,					
					3.2.6, 4.1.2, 4.4.1					
CO5	TPS5	Evaluate	Organise	Adaptation	1.1, 1.2, 2.1.5, 3.1.2, 3.2.3,					
					3.2.6, 4.1.2, 4.4.1					

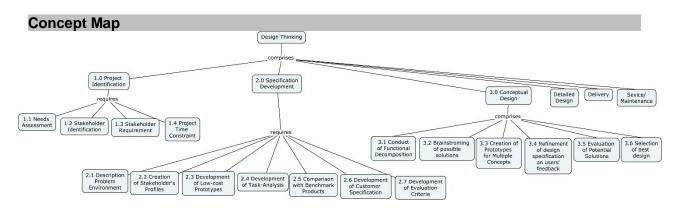
Mappin	ng with	Progra	amme	Outco	mes an	d Prog	gramm	e Spec	ific Ou	tcomes		
COs	PO1	PO2	PO3	PO4	PO5	PO6	PO7	PO8	PO9	PO10	PO11	PO12
CO1	S	М	L	-	-	М	М	М	L	М	М	S
CO2	S	М	L	-	-	М	М	М	L	М	М	S
CO3	S	М	L	-	-	М	М	М	L	М	М	S
CO4	S	М	L	-	М	М	М	М	L	М	М	S
CO5	S	S	М	L	М	М	М	М	L	М	М	S

S- Strong; M-Medium; L-Low

Assessment Pattern: Cognitive Domain

Phases	Deliverables	Marks	Course Outcomes					
Conti	nuous Assessment	1						
Conti	nuous Assessmen	<u> </u>						
Review 1 – Problem Identification	Technical Report	10	CO1 and CO2					
Review 2 – Specification Development	Technical Report	20	CO3					
Review 3 -Conceptual Design	Technical Report	20	CO4 and CO5					
End-Semester Examination								
Demonstration	Prototype	60	CO1, CO2, CO3,					
Poster Presentation	Poster	40	CO4 and CO5					

- Reports are to be submitted at each review. The report and presentation will be evaluated based on Rubrics
- Demonstration and Poster presentation will be evaluated by two faculty members nominated by their respective Head of the Department.



Syllabus

- **1.0 Project Identification:** Needs Assessment, Stakeholder Identification, Stakeholder Requirement Project Time Constraint.
- **2.0 Specification Development:** Description Problem Environment, Creation of Stakeholder's Profiles Development of Low-cost Prototypes, Development of Task-Analysis, Comparison with Benchmark Products, Development of Customer Specification, Development of Evaluation Criteria,
- **3.0 Conceptual Design:** Conduct of Functional Decomposition, Brainstroming of possible solutions, Creation of Prototypes for Multiple Concepts, Refinement of Design Specification on users' feedback, Evaluation of Potential Solutions, Selection of best design

Learning Resources

- 1. Learning Material prepared by TCE faculty members
- 2. https://www.ideo.com/
- 3. https://engineering.purdue.edu/EPICS

Course Contents and Lecture Schedule

Module	Topic	No. o	f Hours	Course
No.		In-Class	Hands-on	Outcome
1.	Project Identification: Introduction to Human-	1	-	CO1
	Centered Design			
1.1	Needs Assessment	1	2	CO1
1.2	Identification of Stakeholders	1	2	CO2
1.3	Identification of Stakeholder Requirements		2	CO2
1.4	Project Time Constraint	1	2	CO2
2.	Specification Development			
2.1	Description Problem Environment	1	2	CO3
2.2	Creation of Stakeholder's Profiles		2	CO3
2.3	Development of Low-cost Prototypes	1	2	CO3
2.4	Development of Task-Analysis	1	2	CO3
2.5	Comparison with Benchmark Products	1	2	CO3
2.6	Development of Customer Specification		2	CO3
2.7	Development of Evaluation Criteria	1	2	CO3
3.	Conceptual Design			
3.1	Conduct of Functional Decomposition	1	2	CO4
3.2	Brainstroming of possible solutions	1	2	CO5
3.3	Creation of Prototypes for Multiple Concepts	1	2	CO5
3.4	Refinement of design Specification on users'		2	CO6
	feedback			
3.5	Evaluation of Potential Solutions	1	2	CO6
3.6	Selection of best design		2	CO6
	Total	12	34	

Course Designers:

Dr.S.J.Thiruvengadam sjtece@tce.edu
 Dr.S.Saravana Perumaal sspmech@tce.edu

CURRICULUM AND DETAILED SYLLABI FOR

B.TECH. INFORMATION TECHNOLOGY DEGREE PROGRAMME

FOURTH SEMESTER

FOR THE STUDENTS ADMITTED IN THE ACADEMIC YEAR 2018-19 ONWARDS

THIAGARAJAR COLLEGE OF ENGINEERING

(A GOVERNMENT AIDED ISO 9001:2008 CERTIFIED AUTONOMOUS INSTITUTION AFFILIATED TO ANNA UNIVERSITY)

MADURAI – 625 015, TAMILNADU

PHONE: 0452 – 2482240, 41 FAX: 0452 2483427 WEB: <u>WWW.TCE.EDU</u>

THIAGARAJAR COLLEGE OF ENGINEERING: MADURAI – 625 015 B.Tech. Information Technology Degree Programme

COURSES OF STUDY

(For the candidates admitted from 2018-19 onwards)

FOURTH SEMESTER

Course	Name of the Course	Category	No.	of	Hours	credits
Code			/ W	eek		
			L	Т		
THEORY		L	I			
18IT410	Probability and Statistics	BS	3	-	-	3
18IT420	Algorithm Design Principles	PC	3	-	-	3
18IT430	Computer Networks	PC	3	-	-	3
18IT440	Database Management Systems	PC	3	-	-	3
18IT490	Project Management	HSS	3	-	-	3
18YYFX0	Foundation Elective I	FE	3	-	-	3
THEORY CL	M PRACTICAL		•			
18EG460	Professional Communication	HSS	-	1	2	2
PRACTICAL	•					
18IT470	Computer Networks Lab.	PC	-	-	2	1
18IT480	Database Management Systems Lab	PC	-	-	2	1
AUDIT COU	RSE					
18CHAB0	Constitution of India	AC	1	-	-	-
Total			19	1	6	22

BS: Basic Science

HSS: Humanities and Social Science

ES : Engineering Science
PC : Program Core
PE : Program Elective
GE : General Elective

L : Lecture
T : Tutorial
P : Practical

Note:

1 Hour Lecture is equivalent to 1 credit

1 Hour Tutorial is equivalent to 1 credit

2 Hours Practical is equivalent to 1 credit

THIAGARAJAR COLLEGE OF ENGINEERING: MADURAI – 625 015 B.Tech. Information Technology Degree Programme

Scheme of Examinations

(For the candidates admitted from 2018-19 onwards)

FOURTH SEMESTER

S.No.	Course Code	Name of the Course	Durati on of		Marks		Minimum for Pa	
			Termi	Contin	Termin	Max.	Terminal	Total
			nal	uous	al	Mark	Exam	
			Exam.	Asses	Exam	S		
			in Hrs.	sment	**			
				*				
THEOR			T					
1	18IT410	Probability and Statistics	3	50	50	100	25	50
2	18IT420	Algorithm Design Principles	3	50	50	100	25	50
3	18IT430	Computer Networks	3	50	50	100	25	50
4	18IT440	Database Management Systems	3	50	50	100	25	50
5	18IT490	Project Management	3	50	50	100	25	50
6	18YYFX0	Foundation Elective I	3	50	50	100	25	50
THEOR	Y CUM PRA	CTICAL						
7	18EG460	Professional Communication	3	50	50	100	25	50
PRACT	ICAL	I	1	1				
8	18IT470	Computer Networks Lab.	3	50	50	100	25	50
9	18IT480	Database Management	3	50	50	100	25	50
AUDIT (COURSES							

^{*} CA evaluation pattern will differ from course to course and for different tests. This will have to be declared in advance to students. The department will put a process in place to ensure that the actual test paper follow the declared pattern.

^{**} Terminal Examination will be conducted for maximum marks of 100 and subsequently be reduced to 50 marks for the award of terminal examination marks

18IT410	PROBABILITY AND STATISTICS	Category	L	Т	Р	Credit
		BS	3	0	0	3

The main objective of this course is to provide students with the foundations of probabilistic and statistical analysis mostly used in varied applications in engineering and science like disease modelling, climate prediction and computer networks etc.

Statistical methods are important tools which provide the engineers with both descriptive and analytical methods for dealing with the variability in observed data. It introduces students to cognitive learning in statistics and develops skills on analyzing the data by using different tests and designing the experiments with several factors.

Prerequisite

Higher secondary level -probability theory.

Course Outcomes

On the successful completion of the course, students will be able to

CO Number	Course Outcome Statement	Weightage*** in %
CO1	Understand and interpret mathematical expectation, conditional probability and probability mass/density functions.	10
CO2	Apply the basic rules and theorems of probability theory to determine probabilities that help to solve engineering problems.	20
CO3	Compute and interpret the correlation and regression coefficients that arise in engineering problems	20
CO4	Identify the scopes of sampling theory in engineering problems	10
CO5	Apply the concepts of large/small sample tests into real life problems.	20
CO6	Identify the appropriate non parametric hypothesis testing procedure based on type of outcome variable and number of samples	20

CO Mapping with CDIO Curriculum Framework

CO	TCE	Learning Domain Level			CDIO Curricular Components
#	Proficiency	Cognitive	Affective	Psychomotor	(X.Y.Z)
	Scale			-	
CO1	TPS2	Understand	Respond	-	1.1.1, 2.1.1
CO2	TPS3	Apply	Value	-	1.1.1, 2.1.1, 2.1.5
CO3	TPS3	Apply	Value	-	1.1.1, 1.2, 2.1.1, 2.1.5
CO4	TPS2	Understand	Respond	-	1.1.1, 2.1.1
CO5	TPS3	Apply	Value	•	1.1.1, 1.2, 2.1.1, 2.1.5
CO6	TPS3	Apply	Value	-	1.1.1, 1.2, 2.1.1, 2.1.5

Mapping with Programme Outcomes and Programme Specific Outcomes

Cos	PO1	PO2	PO3	PO4	PO5	PO6	PO7	PO8	PO9	PO10	PO11	PO12	PSO1	PSO2	PSO3
CO1	S	M	M	M	-	-	-	-	M	-	-	М			S
CO2	S	S	S	S	-	-	-	-	M	-	-	М			S
CO3	S	S	S	S	-	-	-	-	-	-	-	М			S
CO4	S	S	S	S	-	-	-	-	-	-	-	М			S
CO5	S	S	S	S	-	-	-	-	-	-	-	М			S
CO6	S	S	S	S	-	-	-	-	-	-	-	М			S

S- Strong; M-Medium; L-Low

Assessment Pattern: Cognitive Domain

Cognitive	Со	ntinuous A Tes	ssessment ts		Assignment Terr		
Levels	1	2	3	1	2	3	Examination
Remember	10	10	10	-	-	-	10
Understand	30	30	30	50	50	50	20
Apply	60	60	60	50	50	50	70
Analyse							
Evaluate							
Create							

Sample Questions for Course Outcome Assessment**

Course Outcome 1(CO1):

- 1. An individual has 3 different email accounts. Most of her messages, in fact 70%, come nto account #1, whereas 20% come into account #2 and the remaining 10% into account #3. Of the messages into account #1, only 1% are spam, whereas the corresponding percentages for accounts #2 and #3 are 2% and 5%, respectively. What is the probability that a randomly selected message is spam?
- 2. A store carries flash drives with either 1 GB, 2 GB, 4 GB, 8 GB, or 16 GB of memory. The accompanying table gives the distribution of Y = the amount of memory in a purchased drive:

Determine the Cumulative Distribution function F (y).

Course Outcome 2(CO2):

- 1. A particular telephone number is used to receive both voice calls and fax messages. Suppose that 25% of the incoming calls involve fax messages, and consider a sample of 25 incoming calls. What is the probability that
- a. At most 6 of the calls involve a fax message?
- b. Exactly 6 of the calls involve a fax message?
- c. At least 6 of the calls involve a fax message?
- d. More than 6 of the calls involve a fax message?

- 2. A soft-drink machine is regulated so that it discharges an average of 200 milliliters per cup. If the amount of drink is normally distributed with a standard deviation equal to 15 milliliters,
- (a) what fraction of the cups will contain more than 224 milliliters?
- (b) what is the probability that a cup contains between 191 and 209 milliliters?
- (c) how many cups will probably overflow if 230-milliliter cups are used for the next 1000 drinks?
- (d) below what value do we get the smallest 25% of the drinks?

Course Outcome 3(CO3):

1. Suppose we have a linear equation through the origin. Estimate the regression line passing through the origin for the following data.

					5.1	
y	1.3	3.4	6.7	8.0	10.0	13.2

Suppose it is not known whether the true regression should pass through the origin. Estimate the regression line.

2. A study was done on a diesel-powered light-duty pickup truck to see if humidity, air temperature, and barometric pressure influence emission of nitrous oxide (in ppm). Emission measurements were taken at different times, with varying experimental conditions. The data are given in Table 12.2. The model is $yi = \beta 0 + \beta 1 \times 1i + \beta 2 \times 2i + \beta 3 \times 3i + _i$, i = 1, 2, ..., 20. Fit this multiple linear regression model to the given data and then estimate the amount of nitrous oxide emitted for the conditions where humidity is 50%, temperature is 76°F, and barometric pressure is 29.30.

Nitrous	Humidity,	Temp.,	Pressure,	Nitrous	Humidity,	Temp.,	Pressure,
Oxide, y	x_1	x_2	x_3	Oxide, y	x_1	x_2	x_3
0.90	72.4	76.3	29.18	1.07	23.2	76.8	29.38
0.91	41.6	70.3	29.35	0.94	47.4	86.6	29.35
0.96	34.3	77.1	29.24	1.10	31.5	76.9	29.63
0.89	35.1	68.0	29.27	1.10	10.6	86.3	29.56
1.00	10.7	79.0	29.78	1.10	11.2	86.0	29.48
1.10	12.9	67.4	29.39	0.91	73.3	76.3	29.40
1.15	8.3	66.8	29.69	0.87	75.4	77.9	29.28
1.03	20.1	76.9	29.48	0.78	96.6	78.7	29.29
0.77	72.2	77.7	29.09	0.82	107.4	86.8	29.03
1.07	24.0	67.7	29.60	0.95	54.9	70.9	29.37

Course Outcome 4 (CO4):

1. Many older homes have electrical systems that use fuses rather than circuit breakers. A manufacturer of 40-amp fuses wants to make sure that the mean amperage at which its fuses burn out is in fact 40. If the mean amperage is lower than 40, customers will complain because the fuses require replacement too often. If the mean amperage is higher than 40, the manufacturer might be liable for damage to an electrical system due to fuse malfunction. To verify the amperage of the fuses, a sample of fuses is to be selected and inspected. If a hypothesis test were to be performed on the resulting data, what null and alternative hypotheses would be of interest to the manufacturer? Describe type I and type II errors in the context of this problem situation.

2. Water samples are taken from water used for cooling as it is being discharged from a power plant into a river. It has been determined that as long as the mean temperature of the discharged water is at most 150°F, there will be no negative effects on the river's cosystem. To investigate whether the plant is in compliance with regulations that prohibit a mean discharge water temperature above 150°, 50 water samples will be taken at randomly selected times and the temperature of each sample recorded. The resulting data will be used to test the hypotheses that mean temperature is 150° versus mean temperature exceeds 150°. In the context of this situation, describe type I and type II errors. Which type of error would you consider more serious? Explain.

Course Outcome 5 (CO5):

1. Lightbulbs of a certain type are advertised as having an average lifetime of 750 hours. The price of these bulbs is very favorable, so a potential customer has decided to go ahead with a purchase arrangement unless it can be conclusively demonstrated that the true average lifetime is smaller than what is advertised. A random sample of 50 bulbs was selected, the lifetime of each bulb determined, and the appropriate hypotheses were tested using Minitab, resulting in the accompanying output.

```
Variable N Mean StDev SEMean Z P-Value
lifetime 50 738.44 38.20 5.40 -2.14 0.016
```

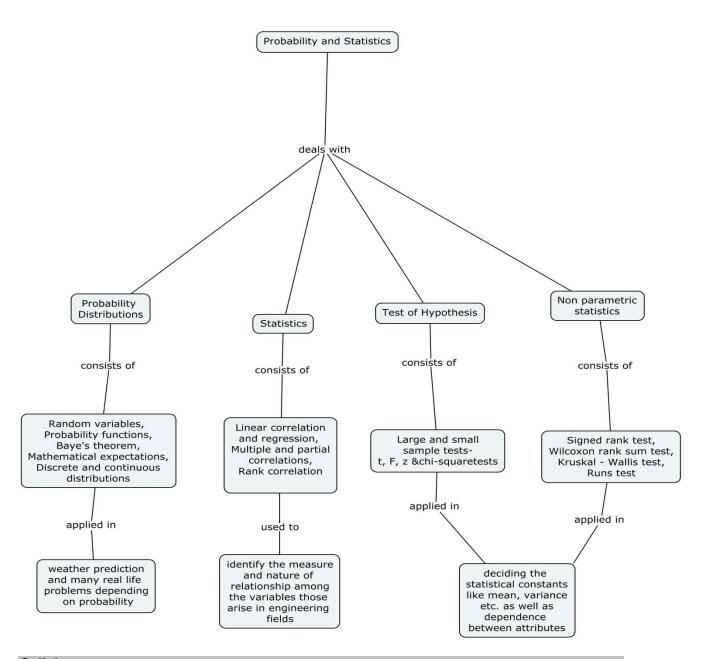
What conclusion would be appropriate for a significance level of .05? A significance level of .01? What significance level and conclusion would you recommend?

2. A random sample of 150 recent donations at a certain blood bank reveals that 82 were type A blood. Does this suggest that the actual percentage of type A donations differs from 40%, the percentage of the population having type A blood? Carry out a test of the appropriate hypotheses using a significance level of .01. Would your conclusion have been different if a significance level of .05 had been used?

Course Outcome 6(CO6):

- 1. A cigarette manufacturer claims that the tar content of brand B cigarettes is lower than that of brand A cigarettes. To test this claim, the following determinations of tar content, in milligrams, were recorded: Brand A 1 12 9 13 11 14 Brand B 8 10 7 Use the rank-sum test with α = 0.05 to test whether the claim is valid.
- 2. A machine dispenses acrylic paint thinner into containers. Would you say that the amount of paint thinner being dispensed by this machine varies randomly if the contents of the next 15 containers are measured and found to be 3.6, 3.9, 4.1, 3.6, 3.8, 3.7, 3.4, 4.0, 3.8, 4.1, 3.9, 4.0, 3.8, 4.2, and 4.1 liters? Use a 0.1 level of significance.

Concept Map



Syllabus

PROBABILITY DISTRIBUTIONS Conditional probability -Bayes' theorem- Random variables - discrete and continuous random variables - mathematical expectation - Probability mass and density functions - discrete distributions: Binomial, Poisson -continuous distributions: uniform, exponential, Weibull and normal

STATISTICS Linear correlation and regression-Rank correlation-Multiple and partial correlations-

TEST OF HYPOTHESIS Large and small sample tests, Test for (i)Proportion (ii) Mean (iii) Variance and (iv) Difference between two proportions, Means and variances in large and small samples, Tests of normality, Applications of chi-square, 't', 'F' distributions for test of hypothesis

NON PARAMETRIC STATISTICS Introduction- Signed rank test - Wilcoxon rank sum test - Kruskal Wallis test - Runs test

Learning Resources

- 1. Jay L. Devore, "Probability and Statistics for Engineering and the Sciences", 8th Edition, Cengage Learning India Pvt Ltd, New Delhi, 2012.
- 2. Ronald E. Walpole, Sharon L. Myers, Keying Ye, "Probability & Statistics for Engineers and Scientists", 9th Edition, Pearson Education, New Delhi, 2012.
- 3. Mendenhall William, "Introduction to Probability and Statistics", 14th Edition, Duxbury Press, New Delhi, 2012.
- 4. John A. Gubner, "Probability and Random Processes for Electrical and Computer Engineers, 1st edition, Cambridge University Press, UK, (1 June 2006)
- 5. Richard A. Johnson, Irwin Miller, John Freund, "Miller & Freund's Probability and Statistics for Engineers", 8th Edition, Pearson, 2015

Course	Contents and	Lecture Schedule

Module	ontents and Lecture Schedule	No. of	Course
	Topic		Course
No.	DDODADII ITV DIOTDIDUTIONO	Hours	Outcome
1.	PROBABILITY DISTRIBUTIONS		201
1.1	Conditional probability -Bayes' theorem	1	CO1
1.2	Random variables - discrete and continuous random variables	1	CO1
1.3.	mathematical expectation - Probability mass and density functions	2	CO1
1.4	discrete distributions: Binomial, Poisson	2	CO2
1.5	continuous distributions: uniform, exponential,	2	CO2
1.6	Weibull and normal distributions	2	CO2
2.	STATISTICS		
2.1	Linear correlation and regression	2	CO3
2.2	Rank correlation	2	CO3
2.3	Multiple correlation	2	CO3
2.4	Partial correlation	2	CO3
3.	TEST OF HYPOTHESIS		
3.1	Introduction to sampling theory	1	CO4
3.2	Large sample tests, Test for (i)Proportion (ii) Mean and (iii) Difference between two proportions and means	3	CO5
3.3	Small sample tests for mean, variance and Difference between means	3	CO5
3.4	Chi-square tests and applications of it	3	CO5
4.	NON - PARAMETRIC STATISTICS		
4.1	Introduction	1	CO6
4.2	Signed rank test	2	CO6
4.3	Wilcoxon rank sum test	2	CO6
4.4	Kruskal - Wallis test	2	CO6
4.5	Runs test	1	CO6
	Total Lecture Hours	36	

Course Designers:

Dr.M. Kameswari
 Dr.T. Lakshmi
 Mr.AR. Murugan
 mkmat@tce.edu
 tlakshmimdu@tce.edu
 armmat@tce.edu

18IT420	Algorithm Design Principles	Category	L	Т	Р	Credit
		PC	3	-	-	3

This course aims at explaining how to identify, formulate and solve real world engineering problems that require usage of algorithms with emphasis on design and analysis based on asymptotic notations. Upon completion of this course, they will be able to constructing efficient algorithms for solving engineering problems by using various algorithm design paradigms and data structures.

Prerequisite

Nil

Course Outcomes

On the successful completion of the course students will be able to

CO	Course Outcome Statement	Weightage***
Number		in %
CO1	Analyze the best case, worst case and average case running time of algorithms using Asymptotic notation.	11
CO2	Identify the appropriateness of brute force approach for the problems like sorting, searchingetc.	11
CO3	Develop algorithms to solve computational problems using design paradigms like divide and conquer, greedy and dynamic programming.	42
CO4	Construct algorithms using design paradigms like Backtracking and branch and bound for a given problem.	17
CO5	Make use of the complexity classes like NP-Complete, NP-hard and develop polynomial reductions for the real world problems	11
CO6	Examine the appropriate design scenario and algorithmic design paradigms based on the application requirements.	8

^{***} Weightage depends on Bloom's Level, number of contact hours,

CO Mapping with CDIO Curriculum Framework

CO	TCE	Learr	ning Domain	Level	CDIO Curricular Components
#	Proficiency	Cognitive	Affective	Psychomotor	(X.Y.Z)
	Scale	_			
CO1	TPS4	Analyse	Organise	Complex	1.2, 2.4.5, 2.4.6, 2.5.1, 3.1.1,
				Overt	3.2.1 - 3.2.6, 4.4.1, 4.5.1,
				Responses	4.5.3, 4.5.5
CO2	TPS3	Apply	Value	Mechanism	1.2, 2.3.1, 2.3.2
CO3	TPS3	Apply	Value	Mechanism	1.2, 2.4.5, 2.4.6, 2.5.1, 3.1.1,
					3.2.1 – 3.2.6, 4.5.3, 4.5.5
CO4	TPS3	Apply	Value	Mechanism	1.2, 2.4.5, 2.4.6, 2.5.1, 3.1.1,
					3.2.1 – 3.2.6, 4.5.3, 4.5.5
CO5	TPS4	Apply	Value	Mechanism	1.2, 2.4.5, 2.4.6, 2.5.1, 3.1.1,
					3.2.1 – 3.2.6, 4.5.3, 4.5.5
CO6	TPS3	Analyse	Organise	Complex	1.2, 2.4.5, 2.4.6, 2.5.1, 3.1.1,
				Overt	3.2.1 - 3.2.6, 4.4.1, 4.5.1,
				Responses	4.5.3, 4.5.5

Mapp	Mapping with Programme Outcomesand Programme Specific Outcomes														
Cos	РО	PO	РО	РО	РО	РО	РО	PO	PO	РО	РО	РО	PSO	PS	PSO
	1	2	3	4	5	6	7	8	9	10	11	12	1	O2	3
CO1	S	Ø	М	L								┙	S		┙
CO2	S	М	L									L	М		L
CO3	S	М	L									L	М		L
CO4	S	М	L					Ш	Ы	L	L	Ш	М		L
CO5	S	М	L					L	L	Ĺ	Ĺ	L	М		L
CO6	S	S	М	L	L			М	M	М	L	L	S	L	М

S- Strong; M-Medium; L-Low

AssessmentPattern: Cognitive Domain							
	Contin	uous Ass	sessment	Assignment			
Cognitive		Tests		_			Terminal
Levels	1	2	3	1	2	3	Examination
Remember	10	-	10	-	-	-	10
Understand	20	20	20	-	-	-	20
Apply	40	60	50	50	50	50	50
Analyse	30	20	20	50	50	50	20
Evaluate							
Create							_

AssessmentPattern: Psychomotor						
Psychomotor Skill	Miniproject/Assignment/Practical Component					
Perception	-					
Set						
Guided Response	10					
Mechanism	60					
Complex Overt Responses	30					
Adaptation	-					
Origination	-					

Sample Questions for Course Outcome Assessment**

Course Outcome1(CO1):

- 1. Illustrate the fundamental steps for analyzing the given problem in detail.
- 2. Evaluate 1+2+3+...n. Find out the basic operation and it's efficiency.
- 3. Analyze the Selection sort in best, worst and average cases.
- 4. Apply the step-counting to compute the time-complexity of the given code snippet:

^{** (2} to 3 at the cognitive level of course outcome)

```
Output n is not a prime;
```

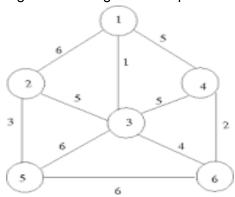
Course Outcome2(CO2):

}

- 1. Illustrate the fundamental steps for analyzing the given problem in detail.
- 2. Discuss in detail the empirical framework of analysis.
- 3. Analyze the Brute force approach for selection sort, Bubble sort and String Matching algorithms.

Course Outcome3(CO3):

1. Explain in detail the prim's algorithm for a given example



2. Build the Huffman tree construction for the given scenario. Consider the five-character alphabet {A,B,C,D,_} with the following occurrence probabilities

Character	Α	В	С	D	_
Probability	0.35	0.1	0.2	0.2	0.15

3. Apply the working principle of Kruskal's algorithm for constructing a minimum spanning tree for the above example and compute its complexity

Course Outcome 4 (CO4):

1. Solve the following instance of the knapsack problem by the branch-and-bound algorithm (Capacity of knapsack = 16)

Item	Weight	Value
1	10	\$100
2	7	\$63
3	8	\$56
4	4	\$12

- 2. Solve n-queens problem using appropriate algorithm design paradigms.
- 3. Find the solution for assignment problem using branch and bound technique

Course Outcome 5 (CO5):

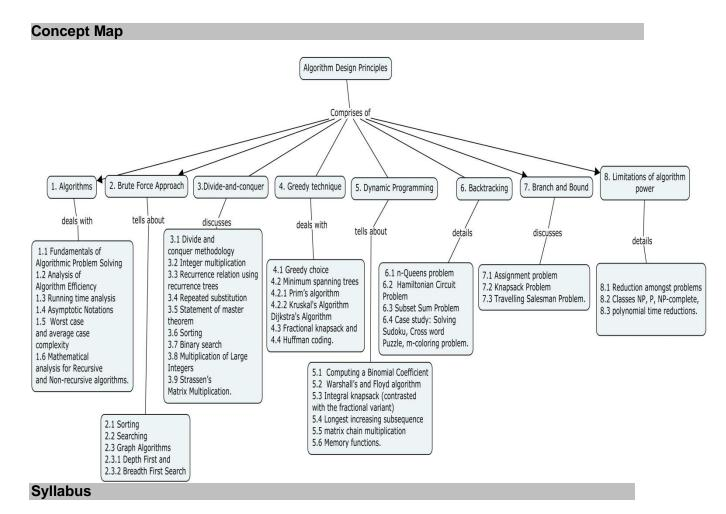
- 1. Interpret the m-coloring graph from 3-SAT using NP-hard analysis.
- 2. Let X be an NPComplete problem. Consider a decision problem Z € NP such that X Z. Then defend that Z is also NPComplete
- 3. Let HAMD denote the problem of deciding whether a graph G<N, A> is Hamiltonian and let TSPD denote the problem of deciding whether or not there is a tour in the graph G

thatbegins and ends at the same node; after having visited each of the other nodes exactly once and whose total cost does not exceed a givenbound L. Translate a HAMD problem instance into a TSPD problem instance.

Course Outcome6(CO6):

Extensive analysis on algorithms is done through assignments/Mini Project is a principal activity of this course. It is assessed using standard rubrics. These assignments will focus on developing skills that are immediately transferrable to building real-world systems. Some of the mini project problems are listed below [but not limited to]:

- 1. Banks often record transactions on an account in order of the times of the transactions, but many people like to receive their bank statements with checks listed in order by check number. People usually write checks in order by check number, and merchants usually cash them with reasonable dispatch. The problem of converting time-of-transaction ordering to check -number ordering is therefore the problem of sorting almost -sorted input. Analyze whether the procedure Insertion- sort would tend to beat the procedure Quick sort on this problem.
- 2. We have a set of n jobs to execute, each of which takes unit time. At any time T = 1,2,... we can execute exactly one job. Job i earns us a profit gi> 0 if and only if it is executed no later than time di. Solve this schedulingproblem and by identifying appropriate design paradigms.
- 3. A Jeroo starts at (0, 0) facing East with no flowers in its pouch. There is a flower at location (3, 0). Write a program that directs the Jeroo to pick the flower and plant it at location (3, 2). After planting the flower, the Jeroo should hop one space East and stop. There are no other nets, flowers, or Jeroos on the island.



Algorithms: Fundamentals of Algorithmic Problem Solving – Analysis of Algorithm Efficiency – Running time analysis - Asymptotic Notations - Worst case and average case complexity - Mathematical analysis for Recursive and Non-recursive algorithms.

Bruteforce Approach: Sorting – Searching - Graph Algorithms: Depth First and Breadth First Search

Divide-and-conquer: Divide and conquer methodology - Integer multiplication - Recurrence relation using recurrence trees - repeated substitution - statement of master theorem - Sorting- Binary search - Multiplication of Large Integers - Strassen's Matrix Multiplication.

Greedy technique: Greedy choice - minimum spanning trees - Prim's algorithm- Kruskal's Algorithm-Dijkstra's Algorithm- fractional knapsack and Huffman coding.

Dynamic programming: Computing a Binomial Coefficient – Warshall's and Floyd algorithm – Integral knapsack (contrasted with the fractional variant) - longest increasing subsequence - matrix chain multiplication- Memory functions.

Backtracking: n-Queens problem – Hamiltonian Circuit Problem – Subset Sum Problem - Case study: Solving Sudoku, Cross word Puzzle, m-coloring problem.

Branch and bound: Assignment problem – Knapsack Problem – Travelling Salesman Problem.

Limitations of algorithm power:NP-completeness: reduction amongst problems, classes NP, P, NP-complete, and polynomial time reductions.

Learning Resources

- 1. AnanyLevitin, "Introduction to the Design and Analysis of Algorithms", Pearson Education, Third Edition, 2012.
- 2. Thomas H.Cormen, Charles E.Leiserson, Ronald L. Rivest and Clifford Stein, "Introduction to Algorithms", PHI Learning Private Limited, Third Edition, 2012.
- 3. Alfred V. Aho, John E. Hopcroft and Jeffrey D. Ullman, "Data Structures and Algorithms", Pearson Education, Reprint 2006.
- 4. Design And Analysis of Algorithms -http://nptel.ac.in/courses/106101060/
- 5. Design And Analysis of Algorithms -https://ocw.mit.edu/courses/electrical-engineering-and-computer-science/6-046j-design-and-analysis-of-algorithms-spring-2015/

Course C	Contents and Lecture Schedule		
Module	Topic	No. of	Course
No.		Hours	Outcome
1	Algorithms (5)		
1.1	Fundamentals of Algorithmic Problem Solving	1	
			CO1
1.2	Analysis of Algorithm Efficiency – Running time	2	CO1,CO6
4.0	analysis	_	001
1.3	Asymptotic Notations - Worst case and average case	1	CO1
4.4	complexity	-	004
1.4	Mathematical analysis for Recursive and Non-	1	CO1
	recursive algorithms		
2	Pruto Force Approach(4)		
2.1	Brute Force Approach(4)		CO2
2.1	Sorting Searching	2	CO2
2.2	Breadth First Search	1	1
2.3	Depth First Search	1	-
2.4	Depth First Search	I	
3	Divide-and-conquer (6)		
3.1	Recurrence relation using recurrence trees - repeated		
3.1	substitution	1	
3.2	Master theorem	1	-
3.3	Merge sort - Quick sort	1	-
3.4	Binary search	1	-
3.5	Multiplication of Large Integers		
3.6	Strassen's Matrix Multiplication.	2	
0.0	Chaccon a Matrix Manaphotheris.		CO3
4	Greedy technique(4)		1
4.1	Greedy choice		1
4.2	Minimum spanning trees - Prim's algorithm, Kruskal's	2	
	Algorithm		
4.3	Dijkstra's Algorithm	1	
4.4	Fractional knapsack and Huffman coding	1	1
			1
5	Dynamic programming(6)		1
5.1	Computing a Binomial Coefficient	1	
5.2	Warshall's and Floyd algorithm	1]
5.3	Integral knapsack (contrasted with the fractional	1	
	variant)	I	
5.4	Longest increasing subsequence	1]
5.5	Matrix chain multiplication, Memory functions	1	
	Case study on Greedy and Dynamic programming	1	CO6
	techniques	'	
6	Backtracking (4)		
6.1	n-Queens problem	1	
6.2	Hamiltonian Circuit Problem	1	
6.3	Subset Sum Problem	1	CO4
6.4	Case study: Solving Sudoku, Cross word Puzzle, m-	1	CO6
	colouring problem]

7	Branch and bound (3)		
7.1	Assignment problem	1	
7.2	Knapsack Problem	1	
7.3	Travelling Salesman Problem	1	
8	Limitations of algorithm power (4)		
8.1	NP-completeness: reduction amongst problems	1	
8.2	Classes NP, P, NP-complete	2	CO5
8.3	Polynomial time reductions	1	
	Total Lecture hours	36	

Course Designers:

Dr.S.Padmavathi spmcse@tce.edu
 Mrs.T.Manju tmanju@tce.edu

18IT430	COMPUTER NETWORKS	Category	L	Т	Р	Credit
		PC	3	0	0	3

This course will help the students to gain knowledge in Networking concepts, Models, technologies and protocols. This course further provides introduction to Socket Programming, Network Simulation and packet analysis.

Prerequisite

NIL

Course Outcomes

On the successful completion of the course students will be able to

Off the Successful completion of the course students will be able to										
CO	Course Outcome Statement	Weightage***								
Number		in %								
CO1	Describe various Network components, topologies,	20								
	reference models and technologies									
CO2	Experiment Flow control, Error control and Access control	30								
	techniques at layer 2									
CO3	Apply Subnetting and routing mechanisms for a given	30								
	network									
CO4	Explain the working principle of End-to-End and application	10								
	layer protocols									
CO5	Compare the needs and implementation architectures of	5								
	peer to peer, Client server and Cloud Networks									
CO6	Examine the Performance metrics of a specific Network	5								
	traffic using tools such as Wireshark									

CO	Manning v	vith CDIO	Curriculum	Framework
CU	Mappilla v	VILLI GDIO	Curriculum	Fiaillework

oo mapping with oblo curricularit famework											
CO	TCE	Learr	ning Domair	n Level	CDIO Curricular Components						
#	Proficiency	Cognitive	Affective	Psychomotor	(X.Y.Z)						
	Scale			•							
CO1	TPS2	Understand	Respond	Guided	1.2, 2.3.1						
				Response							
CO2	TPS3	Apply	Value	Mechanism	1.2, 2.1.5, 2.2.2, 2.3.1, 2.3.4						
CO3	TPS3	Apply	Value	Mechanism	1.2, 2.1.5, 2.3.1						
CO4	TPS2	Understand	Respond	Guided	1.2, 2.1.5, 2.3.1						
				Response							
CO5	TPS2	Understand	Respond	Guided	1.2, 2.2.2, 2.3.1						
				Response							
CO6	TPS3	Apply	Value	Mechanism	1.2, 2.1.5, 2.2.3, 2.3.4, 3.1.5						

Mapping with Programme Outcomes and Programme Specific Outcomes

Cos	PO1	PO2	PO3	PO4	PO5	PO6	PO7	PO8	PO9	PO10	PO11	PO12	PSO1	PSO2	PSO3
CO1	М	L								L			L		
CO2	S	М	L							L			M		
CO3	S	М	L							L			M		
CO4	М	L								L			L		
CO5	М	L								L			L		
CO6	S	М	L	L	S			L	L	L		L	S	M	L

S- Strong; M-Medium; L-Low

Assessment F	Pattern: 0	Cognitive	Domain				
Cognitive	Continuous Assessment Tests				Assignn	Terminal	
Levels	1	2	3	1	2	3	Examinatio n
Remember	20	20	20	30	20	0	20
Understand	20	30	20	50	40	20	20
Apply	60	50	60	20	40	80	60
Analyse	0	0	0	0	0	0	0
Evaluate	0	0	0	0	0	0	0
Create	0	0	0	0	0	0	0

CO6 may also be evaluated using practical exercises/assignments/mini-project. Assignments may include exercises such as

- capturing network traffic using Wireshark
- inspecting the packet capture details
- Filtering packets using precise filter such as hostnames and protocols
- Capturing and inspecting streams
- Sniffing passwords

Assessment Pattern: Psychomot	or
Psychomotor Skill	Miniproject /Assignment/Practical Component
Perception	0
Set	20
Guided Response	60
Mechanism	20
Complex Overt Responses	0
Adaptation	0
Origination	0

Sample Questions for Course Outcome Assessment** Course Outcome 1(CO1):

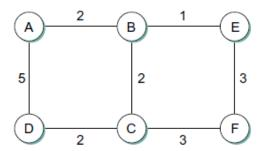
- 1. Mention the physical devices operating at various layers of TCP/IP protocol Suite.
- 2. Distinguish between LAN and WAN.
- 3. Recall the functionalities of all layers in OSI architecture

Course Outcome 2(CO2):

- 1. Explain the scheme prescribed in Ethernet for collision Detection
- 2. Suppose we want to transmit the message 11001001 and protect it from errors using the CRC polynomial x^3 +1. Use polynomial long division to determine the message that should be transmitted
- 3. Draw a timeline diagram for the sliding window algorithm with SWS = RWS = 3 frames, for the following two situations. Use a timeout interval of about $2 \times RTT$.
 - (i) Frame 4 is lost. (ii) Frames 4 to 6 are lost

Course Outcome 3(CO3):

1. For the network given in below demonstrate how the link-state algorithm builds routing table for node D.



- 2. An ISP is granted a block of addresses starting with 120.60.4.0/22. The ISP wants to distribute these blocks to 100 organizations with each organization receiving just eight addresses. Design the subblocks and give the slash notation for each subblock. Find out how many addresses are still available after these allocations.
- 3. Distinguish Classful Addressing and Classless Addressing

Course Outcome 4 (CO4):

- 1. Explain how the Network layer and Transport layer complements each other's functionalities. And bring out the dependencies between the two
- 2. Demonstrate a congestion avoidance technique based on queue length monitoring
- 3. Compare various email protocols like SMTP, IMAP and POP and Outline When it is appropriate each

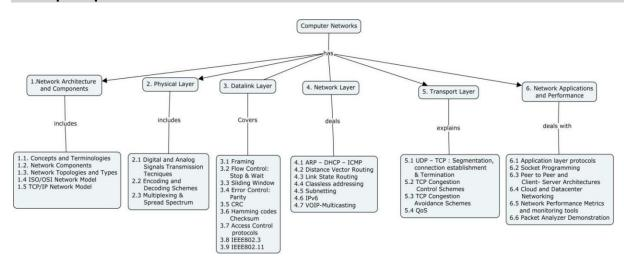
Course Outcome 5 (CO5):

- 1. Distinguish between Peer-to-peer and Client-Server application architectures
- 2. Illustrate the Network architecture for cloud
- 3. Describe Network virtualization

Course Outcome 6(CO6):

- 1. Write the procedure to perform password sniffing using Wireshark.
- 2. Enlist any four tools used for Network monitoring and network management.
- 3. Demonstrate the necessary steps to capture traffic directed to a specific host using wireshark

Concept Map



Passed in Board of Studies Meeting on 11.05.2019

Approved in 58th Academic Council Meeting on 15.06.2019

Syllabus

Network Architecture and Components – Terminologies-components: NIC, Switches, Routers, Bridges, Hub -Topologies-ISO/OSI Architecture – Internet Architecture

Physical Layer – Digital and Analog Signals, Encoding and Decoding, Analog and Digital data Transmission techniques, Multiplexing, Spread spectrum

Datalink Layer – Framing- Flow Control : Stop and Wait, Sliding Window – Error Control : Parity, Hamming codes, CRC, Access Control : ALOHA, CSMA, CSMA-CD, CSMA-CA, Reservation, Polling – IEEE 802.3 – IEEE 802.11

Internetworking – IPv4 – Global Addresses – ARP – DHCP – ICMP – Routing – Intra domain Routing algorithms (RIP, OSPF) – Subnetting – Classless Addressing – Interdomain routing – Ipv6 – Multicasting – VoIP

Transport Layer – UDP – TCP : Segmentation, connection establishment & Termination, Congestion control – Congestion Avoidance - QoS

Network Performance and Applications – HTTP,WWW, SMTP, IMAP,POP,DNS, FTP – Sockets – Peer to Peer and Client- Server Architectures - Cloud and Datacenter Networking –Network Performance Metrics and Analysis

Learning Resources

- Larry L.Peterson and Bruce S. Davie, "Computer Networks A systems Approach" Fifth Edition, Elsevier, 2011
- 2. BehrouzA.Foruzan, "Data Communication and Networking", McGraw Hill Education, Fifth Edition, 2017
- NPTEL Course on Computer Networks by IIT-Kharagpurhttp://nptel.ac.in/video.php?subjectId=106105081
- Cisco network fundamentals http://ptgmedia.pearsoncmg.com/images/9781587132087/samplepages/1587132087 .pdf

Course Contents and Lecture Schedule

Module No	Topic	No. of Lecture Hours	COs
1	Network Architecture and Components		1
1.1	Network concepts and Terminologies	1	CO1
1.2	Components of Computer Networks	1	CO1
1.3	Network Types and Topologies	1	CO1
1.4	ISO/OSI Reference Model	1	CO1
1.5	TCP/IP Network Model	1	CO1
2	Physical Layer		
2.1	Digital and Analog signals, Transmission Techniques	1	CO1
2.2	Encoding and Decoding Schemes	1	CO1
2.3	Multiplexing and Spread spectrum	1	CO1
3	Datalink Layer		
3.1	Framing	1	CO2
3.2	Flow Control : Stop and Wait	1	CO2
3.3	Sliding Window technique	1	CO2
3.4	Error Control : Parity	1	CO2
3.5	Cyclic Redundancy Check	1	CO2

3.6	Hamming Codes, Checksum	1	CO2
3.7	Access Control Protocols	1	CO2
3.8	IEEE 802.3	1	CO2
3.9	IEEE 802.11	1	CO2
4	Network Layer		
4.1	ARP – DHCP – ICMP	1	CO3
4.2	Distance Vector Routing	1	CO3
4.3	Link State Routing	1	CO3
4.4	Classless addressing	1	CO3
4.5	Subnetting	1	CO3
4.6	IPv6	1	CO3
4.7	VOIP-Multicasting	1	CO3
5	Transport Layer		
5.1	UDP – TCP : Segmentation, connection	1	CO4
	establishment & Termination	1	
5.2	TCP Congestion Control Schemes	1	CO4
5.3	TCP Congestion avoidance Schemes	1	CO4
5.4	QoS	1	CO4
6	Network Performance and Applications		
6.1	Application layer protocols	2	CO4
6.2	Socket Programming	1	CO5
6.3	Peer to Peer and Client- Server Architectures	1	CO5
6.4	Cloud and Datacenter Networking	2	CO5
6.5	Network Performance Metrics and monitoring tools	1	CO6
6.6	Packet Analyzer Demonstration	1	CO6
	Total Hours	36	

Course Designers:

1. S.Muthuramalingam

2. S.Thiruchadaipandeeswari

smrit@tce.edu

eshwarimsp@tce.edu

18IT440	DATABASE MANAGEMENT SYSTEMS	Category	L	Т	Р	Credit
		PC	3	0	0	3

This course facilitates the student to understand the various functionalities of DBMS and perform many operations related to creating, using and maintaining databases for real world applications and emerging technologies in Databases. It emphasizes the need for design of database systems and provides an in depth coverage of various principles of database systems.

Prerequisite

Nil

Course Outcomes

On the successful completion of the course students will be able to

CO	Course Outcome Statement	Weightage***
Number		in %
CO1	Explain database architecture and its environment.	14
CO2	Use SQL and PL/SQL to perform various Query operations	31
	for a given database designed using different data models.	
CO3	Design database with appropriate use of normalization	14
	techniques	
CO4	Build database using NoSQL model.	14
CO5	Apply concurrency control and transaction processing	22
	techniques for the given scenario.	
CO6	Explain Temporal and Spatial database.	5

CO Mapping with CDIO Curriculum Framework

CO	TCE	Learr	ning Domain	Level	CDIO Curricular Components
#	Proficiency Scale	Cognitive	Affective	Psychomotor	(X.Y.Z)
CO1	TPS2	Understand	Respond	Guided Response	1.2,2.3.2,2.3.3
CO2	TPS3	Apply	Value	Mechanism	1.2,2.1,2.2.3,4.3.1,4.3.2,4.3.3,4.4
CO3	TPS3	Apply	Value	Mechanism	1.2,2.1,2.2.3,4.3.1,4.3.2,4.3.3,4.4
CO4	TPS3	Apply	Value	Mechanism	1.2,2.1,2.2.3,4.3.1,4.3.2,4.3.3,4.4
CO5	TPS3	Apply	Value	Mechanism	1.2,2.1,2.2.3,4.3.1,4.3.2,4.3.3,4.4
CO6	TPS2	Understand	Respond	Guided Response	1.2,2.4.6

Mapping with Programme Outcomes and Programme Specific Outcomes

Cos	PO1	PO2	PO3	PO4	PO5	PO6	PO7	PO8	PO9	PO10	PO11	PO12	PSO1	PSO2	PSO3
CO1	М	L											L		
CO2	S	M	L		S			М	М	M		L	М	S	М
CO3	S	M	L										М		
CO4	S	M	L		S			М	М	M		L	М	S	М
CO5	S	M	L									L	М		L
CO6	М	L											L		

S- Strong; M-Medium; L-Low

AssessmentPattern: Cognitive Domain

Cognitive		nuous. entTe	Assessm sts		Assignme	ent	Terminal
Levels	1	2	3	1	2	3	Examination
Remember	20	20	20	-	-	-	10
Understand	30	30	40	-	-	-	40
Apply	50	50	40	100	100	100	50
Analyse	0	0	0	-	-	-	0
Evaluate	0	0	0	-	-	-	0
Create	0	0	0	-	-	-	0

AssessmentPattern: Psychomotor

rice comments and comments	
Psychomotor Skill	Miniproject/Assignment/Practical Component
Perception	-
Set	20
Guided Response	40
Mechanism	40
Complex Overt Responses	-
Adaptation	-
Origination	-

Sample Questions for Course Outcome Assessment**

Course Outcome1(CO1):

- 1. Describe database management systems.
- 2. State the need of a schema.
- 3. Recall the structure of a DBMS
- 4. Define a database model? Give any two types of data models with an example for each.
- 5. Describe the different components of a database systems environment

Course Outcome2(CO2):

- 1. Write the following queries on the database schema using the relational operators in Relational Algebra. Also show the result of each query as it would apply to the database of relational operations.
 - a. Retrieve the names of all employees in department 5 who work more than 10 hours per week on the ProductXproject.
 - b. List the names of all employees who have a dependent with the same first name as themselves.

- c. Find the names of all employees who are directly supervised by Franklin Wong'.
- d. For each project, list the project name and the total hours per week (by all employees) spent on that project.
- 2. Consider the following relations: Employee (emplD, FirstName, LastName, address, DOB, sex, position, deptNo), Department (dtptNo, deptName, mgr, emplD), Project (projNo, projName, deptNo), Work on (emplD, projNo, hours worked).
- 3. Writethe SQL statements for the following:
 - a. List the name and addresses of all employees who work for the IT department.
 - b. List the total hours worked by each employee, arranged in order of department number and within department, alphabetically by employee surname.
 - c. List the total number of employees in each department for those departments with more than 10 employees.
 - d. List the project number, project name and the number of employees who work on that project.
- 4. A table Employee with the following fields: EmpNo, Name, Designation, salary are maintained in a computer. Write SQL queries for the following.
 - a. Display the details for all employees.
 - b. Find average salary paid to employees.
 - c. Display the details of all employees whose salary fall in the range of Rs.10,000 and Rs.50,000.
- 5. Identify some of the character, number and date functions available in SQL. List the two functions that allow the user to transform column values regardless of the data type.
- 6. Illustrate the creation of constraints and their enforcement on views.

Course Outcome3(CO3):

- 1. Suppose that we have the following requirements for a university database that is used to keep track of students' transcripts:
 - a. The university keeps track of each student's name (SNAME); student number (SNUM); social security number (SSN); current address (SCADDR) and phone (SCPHONE); permanent address (SPADDR) and phone (SPPHONE); birth date (BDATE); sex (SEX); class (CLASS) (freshman, sophomore, ..., graduate); major department (MAJORCODE); minor department (MINORCODE) (if any); and degree program (PROG) (B.A., B.S., ..., PH.D.). Both SSSN and student number have unique values for each student.
 - b. Each department is described by a name (DNAME), department code (DCODE), office number (DOFFICE), office phone (DPHONE), and college (DCOLLEGE). Both name and code have unique values for each department.
 - c. Each course has a course name (CNAME), description (CDESC), course number (CNUM), number of semester hours (CREDIT), level (LEVEL), and offering department (CDEPT). The course number is unique for each course.
 - d. Each section has an instructor (INAME), semester (SEMESTER), year (YEAR), course (SECCOURSE), and section number (SECNUM). The section number distinguishes different sections of the same course that are taught during the same semester/year; its values are 1, 2, 3, .up to the total number of sections taught during each semester.

- e. A grade record refers to a student (SSN), a particular section, and a grade (GRADE).
- 2. Prepare a relational database schema for this database application.
- 3. Then. Specify the key attributes of each relation. Note any unspecified requirements, and make appropriate assumptions to render the specification complete.
- 4. For the above schema show all the functional dependencies that should hold among the attributes
- 5. Design relation schemas for the above mentioned database that are each in 3NF or BCNF.

Course Outcome 4(CO4):

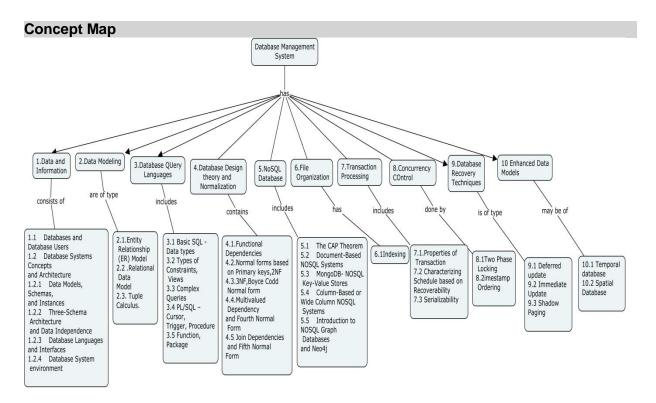
- 1. Explain CAP theorem.
- 2. Use Cypher query language operation MATCH and RETURN clause to retrieve the locations for department number 5 in Employee database.
- 3. Apply MongoDB CRUD operations for the Student database.

Course Outcome5(CO5):

- 1. Explain Lost update problem with an example.
- 2. List the different types of Transaction failures.
- 3. Describe ACID properties.
- 4. Expalin Serial, Non-serial, and Conflict-Serializable Schedules.

Course Outcome6(CO6):

- 1. Explain Spatial Database.
- 2. List the different data types in Spatial database.
- 3. Explain Temporal Database with an example.



Syllabus

Data and Information: Databases and Database Users. **Database Systems Concepts and Architecture**-Data models, Schemas and Instances, -Three Schema Architecture and Data Independence-Database Languages and Interfaces-Database System environment

Data Modeling: Entity Relationship (ER) Model, Relational Data Model -The Relational Algebra and Relational Calculus. Tuple Calculus. **Database query language:** Basic SQL-Data types -Types of Constraints, Views Complex Queries. PL/SQL -Cursor, Trigger, Procedure, Function, Package

Database Design Theory and Normalization: Functional Dependencies-Normal forms based on Primary keys-2NF-3NF-Boyce Codd Normal form-Multivalued dependence and Fourth Normal form-Join dependencies and Fifth Normal Form

NOSQL Database: The CAP Theorem - Document-Based NOSQL Systems and MongoDB - NOSQL Key-Value Stores- Column-Based or Wide Column NOSQL Systems. Introduction to NOSQL Graph Databases and Neo4j.

File Organization: Indexing - B+tree

Transaction Processing-Properties of Transaction, Characterizing Schedule based on Recoverability, Serializability. **Concurrency Control** –Two Phase Locking, Timestamp Ordering. **Database Recovery Techniques**-Deferred update, Immediate Update, Shadow Paging.

Enhanced Data Models - Introduction to Temporal, Spatial Databases

Learning Resources

- 1. RamezElmasri, Shamkant B. Navathe,"Fundamentals of Database Systems", Pearson, Seventh Edition, 2016
- 2. C.J Date, A.Kannan, S.Swamynathan , "An Introduction to database systems", Pearson Education, Eighth Edition, 2006.
- 3. Abraham Silberschatz, Henry F.Korth and Sudarshan, "Database System Concepts", Tata Mcgraw-Hill, Sixth edition, 2010
- 4. Raghu Ramakrishnan, Johannes Gehrke, —Database Management Systemsll, McGraw Hill ,Fourth Edition, 2010
- 5. Pramod J. Sadalage, Martin Fowler, NoSQL Distilled: A Brief Guide to the Emerging World of Polyglot Persistence, Pearson, 2013.
- 6. Web Reference : http://nptel.ac.in/courses/106106093/ Course Name: Database Design

Course Contents and Lecture Schedule

Module	Topic	No. of Lecture	Course
No		Hours	Outcomes
1	Data and Information		
1.1	Databases and Database Users	1	
1.2	Database Systems Concepts and		
	Architecture		
1.2.1	Data Models, Schemas, and Instances	1	CO1
1.2.2	Three-Schema Architecture and Data	1	COT
	Independence		
1.2.3	Database Languages and Interfaces	1	
1.2.4	Database System environment	1	

2	Data Modeling		
2.1	Entity Relationship (ER) Model	1	
2.2	Relational Data Model	•	
2.2.1	The Relational Algebra and Relational	2	
	Calculus		
2.3.	Tuple Calculus.	1	000
3	Database query languages		CO2
3.1	Basic SQL - Data types	1	
3.2	Types of Constraints, Views	1	
3.3	Complex Queries	2	
3.4	PL/SQL –Cursor, Trigger, Procedure	1	
3.5	Function, Package	2	
4	Database Design Theory and		
	Normalization		
4.1	Functional Dependencies	2	
4.2	Normal forms based on Primary keys,2NF		CO3
4.3	3NF,Boyce Codd Normal form	1	COS
4.4	Multivalued Dependency and Fourth Normal	1	
	Form		
4.5	Join Dependencies and Fifth Normal Form	1	
5	NOSQL database		
5.1	The CAP Theorem	1	
5.2	Document-Based NOSQL Systems	1	
5.3	MongoDB- NOSQL Key-Value Stores	1	CO4
5.4	Column-Based or Wide Column NOSQL	1	- 004
	Systems		
5.5	Introduction to NOSQL Graph Databases	1	
	and Neo4j		
6	File Organization		
6.1	Indexing - B+tree	1	
7	Transaction Processing		
7.1	Properties of Transaction	1	
7.2	Characterizing Schedule based on	1	
	Recoverability		
7.3	Serializability	1	CO5
8	Concurrency Control		
8.1	Two Phase Locking	_ 1	
8.2	Timestamp Ordering		
9	Database Recovery Techniques		
9.1	Deferred update	1	
9.2	Immediate Update	1	
9.3	Shadow Paging	1	
10	Enhanced Data Models		
10.1	Temporal database	1	CO6
10.2	Spatial Database	1	
	Total Hours	36	

Course Designers:

C.Deisy cdcse@tce.edu
 K.V.Uma kvuit@tce.edu

18EG460	PROFESSIONAL COMMUNICATION	Category	L	Т	Р	Credit
		HSS	0	1	2	2

This course helps the students to achieve effective language proficiency for their professional, social and interpersonal communication skills, hence increasing their employability and career skills.

Prerequisite

Basic English Knowledge

Course Outcomes

On the successful completion of the course students will be able to

CO Number	Course Outcome Statement	Weightage*** in %
CO1	Listen, watch, understand and respond to talks, conversations, etc by native and neutral speakers on science, general context, and from ETS test samples with confidence.	22%
CO2	Present ideas, express opinions/comments, practice presentation, and converse in discussions on a variety of technical and non-technical domains without fear	39%
CO3	Read and comprehend passages/texts from various topics – general and reasoning, to respond precisely through reading techniques, besides getting awareness on competitive exam lexicon/verbal exercises for career prospects	17%
CO4	Write journal abstracts/projects and business correspondences with clarity, accuracy, intelligibility, and precision.	22%

^{***} Weightage depends on Bloom's Level, number of contact hours

CO Mapping with CDIO Curriculum Framework

CO	TCE	Lea	arning Dom	CDIO Curricular Components	
#	Proficiency	Cognitive	Affective	Psychomotor	(X.Y.Z)
	Scale	· ·		•	
CO1	TPS2	Understand	Respond	Guided Response	2.4.2, 2.4.6, 3.2.1, 3.2.2,
CO2	TPS3	Apply	Value	Mechanism	3.1.3, 3.1.2, 3.2.4, 3.2.5,3.2.6
CO3	TPS2	Understand Respond		Guided Response	2.4.6, 2.4.5, 3.2.1,
CO4	TPS3	Apply	Value	Mechanism	2.4.3, 3.2.1, 3.2.3, 3.2.5

Mapping with Programme Outcomes and Programme Specific Outcomes

Cos	PO1	PO2	PO3	PO4	PO5	PO6	PO7	PO8	PO9	PO10	PO11	PO12	PSO1	PSO2	PSO3
CO1									L	S		M			
CO2									S	S		М			
CO3									М	S		M			
CO4									М	S		М			

S- Strong; M-Medium; L-Low

Assessment Pattern:

Internal: No Continuous Assessment Test(CAT) will be conducted. Students' performance will be continuously assessed in various classroom activities in Listening, Speaking, Reading and Writing for 50 marks as detailed below:

Listening Test - 10

Speaking Test (Group Discussion and Technical Presentation) - 20

Written Test(Objective/Descriptive to be tested for 40 marks and converted to 20 marks) - 20

External (Practical):

Group Discussion	- 20
Personal Interview / Situational Conversation (BEC speaking based)	- 20
_istening Test	- 20
Reading / Writing — Computerised or Paper-based Test / General Aptitude Test – Objective type	- 40

List of Experiments/Activities with CO Mapping

S.No	Activities	Ho T	urs P	C	CO Mapping		
1	Listening, Reading and Writing based on Extensive Reading	2		CO1		CO3	CO4
2	Listening exercises at lab - online resources		2	CO1			
3	Developing Listening skills (BEC / IELTS / TOEIC / TOEFL)		2	CO1			
4	GD/Mock interview/Presentation Intro at lab through online		2	CO1			
5	GD Practice at classroom in groups	Practice at classroom in groups 4					
6	Presentation on Technical / general topics – from dailies & 1 4						
7	Mock interview practice at classroom	1	4	CO1	CO2		
8	Comprehension Descriptive and Reasoning	2	2			CO3	
9	General Aptitude Practice – Vocabulary Development / Sentence completion / Error spotting /Analogy / Reasoning	3 2				СОЗ	CO4
10	Business Correspondence - BEC Writing Task II	2					CO4
11	Basics of Technical Writing/ Project Reports		2		CO2		
12	Preparation of Resume	1					CO4

Learning Resources

Reference Books:

- 1. Cappel, Annette and Sharp, Wendy, Cambridge English: Objective First, 4th Ed., CUP, New Delhi, 2013.
- 2. Cusack, Barry. Improve Your IELTS Listening and Speaking Skills (With CD) Paperback, Mcmillan, 2007.
- 3. Bates, Susan TOEFL iBT Exam Paperback Oxford, 2012.
- 4. Hart, Guy Brook. Cambridge English Business Benchmark: 2 Ed., CUP 2014

Websites:

- 1. https://ielts-up.com (IELTS LSRW Practice Tests)
- 2. www.cambridgeenglish.org (BEC LSRW)
- 3. www.etsglobal.org (TOEIC Preparation)
- 4. www.examenglish.com (Online Exams for international ESL Exams)
- 5. www.testpreppractice.net (GRE Tests -Vocabulary /Analogy / Sentence Completion / Reading)
- 6. https://www.freshersworld.com (Placement Papers)

Extensive Reading:

Coelho, Paulo. The Alchemist, Harper Publication, 2018.

Course Designers:

- 1. Dr.A.Tamilselvi, Convenor
- 2. Dr S.Rajaram
- 3. Mr.Vinoth.R
- 4. Dr.G.Jeya Jeevakani
- 5. Ms.R.Manibala

18IT470	COMPUTER NETWORKS LAB	Category	L	Т	Р	Credit
		PC	0	0	2	1

This laboratory course helps the students to explore Networking concepts by simulating various scenarios using simulation tools and develop simple networking applications using Java based Socket programming. This course also includes hands-on exercises on Packet capture and analysis.

Prerequisite

Nil

Course Outcomes

On the successful completion of the course students will be able to

CO	Course Outcome Statement	Weightage***
Number		in %
CO1	Simulate various Network topologies using Network simulation tools and examine their performance	20
CO2	Implement Routing algorithms for the given piece of network	20
CO3	Demonstrate the working of Layer 2 and Layer 3 protocols	20
CO4	Develop Simple Network applications with socket programming	20
CO5	Analyze the given network traffic using network packet analyzer tools	10
CO6	Demonstrate the configuration of web servers and DNS servers	10

CO Mapping with CDIO Curriculum Framework

<u> </u>	O mapping with Obio Carriculani Francework										
CO	TCE	Lean	ning Domair	n Level	CDIO Curricular Components						
#	Proficiency	Cognitive	Affective	Psychomotor	(X.Y.Z)						
	Scale	•		·							
CO1	TPS3	Apply	Value	Mechanism	1.2,3.1.5,2.3.3,2.3.4,3.2.3,2.2.3						
CO2	TPS3	Apply	Value	Mechanism	1.2,3.2.3,2.3.4, 2.2.3						
CO3	TPS3	Apply	Value	Mechanism	1.2, 3.2.3, 2.2.3						
CO4	TPS3	Apply	Value	Mechanism	1.2, 3.2.3, 2.2.3						
CO5	TPS3	Analyze	Organize	Complex	12,3.1.5, 3.2.3, 2.2.3						
				overt							
				Response							
CO6	TPS3	Apply	Value	Mechanism	1.2, 3.1.5, 3.2.3, 2.2.3						

	Mapping with Programme Outcomesand Programme Specific Outcomes														
Cos	PO1	PO2	PO3	PO4	PO5	PO6	PO7	PO8	PO9	PO10	PO11	PO12	PSO1	PSO2	PSO3
CO1	S	М	L		S			S	S	S			М	S	S
CO2	S	М	L		L								М	L	
CO3	S	М	L		L								М	L	
CO4	S	М	L		L			М	М	М			М	L	М
CO5	S	М	L		S			S	S	S			М	S	S
CO6	S	М	L		L								М	L	

S- Strong; M-Medium; L-Low

AssessmentPattern: Cognitive Domain								
Cognitive Levels	Model Examination	Terminal Examination						
Remember	0	0						
Understand	20	20						
Apply	70	70						
Analyse	10	10						
Evaluate	0	0						
Create	0	0						

AssessmentPattern: Psychomotor								
Psychomotor Skill	Miniproject/Practical Component/Observation							
Perception	0							
Set	10							
Guided Response	20							
Mechanism	70							
Complex Overt Responses	0							
Adaptation	0							
Origination	0							

Guidelines for carrying out exercises:

- Students may do pair programming for the Socket programming exercises
- Students may form teams of size 3, to complete Simulation and packet analysis exercises

List of I	Experiments/Activities with CO Mapping		
Exp No	List of Experiments	COs	No. of Lab Hours
	Socket Programming and Configuration Exercises		
1	Develop a simple single client-server chatting application using (i) Connection-oriented and (ii) Connectionless sockets (Use Stream Mode Socket API and Datagram Socket API respectively)	CO4	2
2	Develop a concurrent server that spawns several threads, one for each client requesting a specific service	CO4	2
3	Extend the single client – single server chatting application developed using connection-oriented sockets to a multiple client – single server chatting application using threads	CO4	2
4	Develop a multicast chatting tool that will be used to communicate among a multicast group	CO4	1
5	Implement a simple file transfer protocol (FTP) using connection- oriented and connectionless sockets		1
6	Implement sliding window and stop and wait techniques to establish flow control between a sender and receiver	CO3	2
7	Develop a remote service request-response application using RMI	CO4	2
8	Install and configure DNS Server with forward and reverse lookups	CO6	2
9	Develop an simple interactive web-based application using LAMP/WAMP servers	CO6	2
40	Simulation Exercises	T	T
10	Simulate a LAN based on Ethernet with a minimum of ten nodes and examine the performance under different load scenarios	CO1	2

11	Simulate switched LAN and compare the performances withdifferent Network topologies	CO1	
12	Simulate Distance vector routing with and without Node failure scenarios	CO2	2
13	Simulate Link State routing with and without Node failure scenarios	CO2	
14	Simulate Address Resolution and reverse address resolution	CO3	
	Packet Analysis Exercises		
15	Install and configure Network Packet Analyzer like Wireshark, to capture and analyze Packet Data Unit for HTTP, TCP and DNS	CO5	2
	Total Hours		24

- Socket Programming exercises may be carried out using networking capabilities of Java platform.
- Simulation Experiments may be carried out using GNS3 or Riverbed Modeler Academic edition
- Packet Analysis experiments may be carried out using Wireshark, Fiddler or Network Miner

Learning Resources

- 1. Harold, Elliotte Rusty. Java network programming. " O'Reilly Media, Inc.", 2004.
- 2. Kurose, James F. Computer networking: A top-down approach featuring the internet, 3/E. Pearson Education India, 2005.
- 3. Sanders, Chris. *Practical packet analysis: Using Wireshark to solve real-world network problems.* No Starch Press, 2017.

Course Designers:

1 S.Muthuramalingam smrit@tce.edu

2. S.Thiruchadaipandeeswari eshwarimsp@tce.edu

18IT480	DATABASE MANAGEMENT SYSTEMS	Category	L	Т	Р	Credit
	LAB	PC	0	0	2	1

This course aims to provide a strong foundation in database design concepts and to give adequate exposure to the SQL and PL/SQL programming with the help of the Oracle RDBMS environment. It also deals with connecting the database to a programming language and thereby creating web application for real world scenarios.

Prerequisite

None

Course Outcomes

On the successful completion of the course students will be able to

CO Number	Course Outcome Statement	Weightage in %
CO1	Design database with integrity constraints and appropriate normal forms	12
CO2	Implement SQL data model for a given application	25
CO3	Use PL/SQL constructs to add programming extension to SQL	10
CO4	Implement Procedures, Functions, Triggers, Cursors and Packages for the given application.	25
CO5	Implement NoSQL data model for a given application.	20
CO6	Develop projects by incorporating database concepts with PHP connectivity.	8

CO Mapping with CDIO Curriculum Framework

oo mapping with oblo carricalam ramework										
CO	TCE	Learning Domain Level			CDIO Curricular					
#	Proficiency	Cognitive	Affective	Psychomotor	Components					
	Scale				(X.Y.Z)					
CO1	TPS3	Apply	Value	Mechanism	1.2,2.1.1,2.1.2,2.3.1,3.1.1.3.2.6					
CO2	TPS3	Apply	Value	Mechanism	1.2,2.1.2,2.2.3					
CO3	TPS3	Apply	Value	Mechanism	1.2,4.5.3					
CO4	TPS3	Apply	Value	Mechanism	1.2,4.5.3					
CO5	TPS3	Apply	Value	Mechanism	1.2,2.1.2,2.2.3					
CO6	TPS3	Apply	Value	Mechanism	1.2,2.1.1,2.1.2,2.2.3,2.3.1,3.1.1,					
					3.2.6					

Марр	Mapping with Programme Outcomes and Programme Specific Outcomes														
Cos	PO1	PO2	PO3	PO4	PO5	PO6	PO7	PO8	PO9	PO10	PO11	PO12	PSO1	PSO2	PSO3
CO1	S	М	L		S			S	S	S	L		М	S	М
CO2	S	М	L		S			S	S	S	L	L	М	S	M
CO3	S	М	L		S			S	S	S	L		М	S	M
CO4	S	М	L		S			S	S	S	L		М	S	M
CO5	S	М	L		S			S	S	S	Ĺ	L	М	S	M
CO6	S	М	L		S			S	S	S	L	Ĺ	М	S	M

S- Strong; M-Medium; L-Low

AssessmentPattern: Cognitive Domain

Cognitive Levels	Model Examination	Terminal Examination
Remember	-	-
Understand	-	-
Apply	100	100
Analyse	0	0
Evaluate	0	0
Create	0	0

^{*}CO6 will be assessed through Mini Project.

AssessmentPattern: Psychomotor

Psychomotor Skill	Miniproject/Practical Component/Observation
Perception	-
Set	-
Guided Response	30
Mechanism	70
Complex Overt Responses	
Adaptation	-
Origination	-

List of Exp	List of Experiments/Activities with CO Mapping							
Exp No.	List of Experiments	No. of Hours	Course Outcome					
1	Identification of Mini Project	1	CO1					
2	Creation and Modification of relations	2	CO2					
3	Integrity constraint enforcement and simple SQL queries	2	CO1					
4	Creation and updation of views	2	CO2					
5	Complex SQL Queries	2	CO2					
6	Query Tuning	2	CO2					
7	PL/SQL block creation and usage of various composite data types	2	CO3					
8	Cursor management and Creation of Triggers in SQL	2	CO4					
9	Procedures, functions and packages in PL/SQL	2	CO4					
10	Installation of MongoDb and creation of Collections	1	CO5					
11	Simple and Join Queries in MongoDb	2	CO5					
12	Perform MongoDb Query and Projection operation	2	CO5					
13	Demonstrate Mini-Project as Web application	2	CO6					
	Total Hours 24							
Loarning E	Learning Resources							

- **Learning Resources**
 - 1. Raghu Ramakrishnan and Johannes Gehrke, "Database Management Systems, McGraw Hill Publications, 3rd Edition, 2014
 - 2. NileshShah,"DATABASE SYSTEMS USING ORACLE -, 2nd edition, PHI.
 - 3. NPTEL Online Course on "Database Management System" https://nptel.ac.in/courses/106105175/2

Course Designers

C.Deisy cdcse@tce.edu
 K.V.Uma kvuit@tce.edu
 S.Pudumalar spmit@tce.edu

18IT490	PROJECT MANAGEMENT	Category	L	Т	Р	Credit
		HSS	3	0	0	3

This course provides students with a comprehensive overview of the principles, processes, and practices of Software project management. Insights into the techniques for planning, organizing, scheduling, and controlling software projects. The course aims to provide substantial focus on software cost estimation and software risk management. Students will obtain practical project management skills and competencies related to the definition of a software project, establishment of project communications, managing project changes and managing distributed software teams and projects based on the Project Management Body of Knowledge (PMBOK) as a framework.

Prerequisite

NIL

Course Outcomes

On the successful completion of the course students will be able to

CO	Course Outcome Statement	Weightage***
Number		in %
CO1	Explain the key components of a project plan	11
CO2	Apply appropriate project planning and tracking tools	19
CO3	Show the importance of a cost benefit analysis to the successful implementation of a project plan	11
CO4	Interpret how to identify the lessons learned in a project closeout and review session	11
CO5	Develop a project plan for the applications on Internet of Things, Society and Environment	15
CO6	Apply suitable software project management technique for the given software project scenario	33

CO Mapping with CDIO Curriculum Framework

CO	TCE		CDIO Curricular		
#	Proficiency	Cognitive	Affective	Psychomotor	Components
	Scale			•	(X.Y.Z)
CO1	TPS2	Understand	Respond	Guided Response	1.1, 2.1.1, 2.3.1,2.4.1
CO2	TPS3	Apply	Value	Mechanism	1.1, 2.4.1, 2.4.7
CO3	TPS3	Apply	Value	Mechanism	1.1, 2.1.3
CO4	TPS2	Understand	Respond	Guided Response	1.1, 4.6.4
CO5	TPS3	Apply	Value	Mechanism	1.1, 3.1, 3.2, 4.1
CO6	TPS3	Apply	Value	Mechanism	1.1,2.3.1,2.4.7,

	Mapping with Programme Outcomesand Programme Specific Outcomes														
COs	PO1	PO2	PO3	PO4	PO5	PO6	P07	PO8	PO9	PO10	PO11	PO12	PSO1	PSO2	PSO3
CO1	S	M	L		M						S		M	M	S
CO2	S	М	L		M						S		М	М	S
CO3	S	М	L		S						S		М	S	S
CO4	М	L									S	L	L		М
CO5	S	М	L		S	М	М	S	S	S	S	L	М	М	S
CO6	S	М	L		М				S	S	S		M	M	S

S- Strong; M-Medium; L-Low

Assessment	AssessmentPattern: Cognitive Domain								
Cognitive	A		tinuous ment Tests		Terminal				
Levels	1	2	3	1	2	3	Examinatio n		
Remember	20	20	20	-	-	-	20		
Understand	60	60	40	-	-	-	40		
Apply	20	20	40	100	100	100	40		
Analyze	-	-	-				-		
Evaluate	-	-	-				-		
Create	-	-	-				-		

AssessmentPattern: Psychomotor								
Psychomotor Skill	Miniproject/Assignment/Practical Component							
Perception	-							
Set	-							
Guided Response	20							
Mechanism	80							
Complex Overt Responses	-							
Adaptation	-							
Origination	-							

Sample Questions for Course Outcome Assessment**

Course Outcome 1 (CO1):

- 1. Identify the milestones in requirement engineering process
- 2. Explain the steps involved in project planning process.
- 3. Describe the concept of work break down structure in project planning.
- 4. Explain the process of project portfolio and project formulation.
- 5. List the key roles of a stakeholder and a project charter.

Course Outcome 2 (CO2):

- 1. Define the term direct cost in projects with examples
- 2. Differentiate between CPM and PERT
- 3. Estimate the cost associated with the project using bottom up technique
- 4. Elaborate the methods of project budgeting
- 5. What do you mean by budget uncertainty? How risk is managed in projects?

Course Outcome 3 (CO3):

- 1. List the benefits and limitations of latest tools in project management
- 2. Identify the reasons to terminate a project
- 3. A project consists of six activities with the following logical relationships. Draw a network for the project and determine the critical path using traditional method A and B are initial activities and can be performed concurrently C follows A but cannot start until B is over D and E succeed B C and D precede F E and F are terminal activities

Activity	Α	В	С	D	Е	F
Duration (Days)	7	8	3	2	7	4

- 4. Find the status of the project on the 10th day of its commencement.
 - 5. What are the steps needed in developing the Project Staffing Management Plan
 - 6. Draw a Gantt chart for tracking purpose and explain their use in scheduling

Course Outcome 4 (CO4):

- 1. Summarize the key tools of project life cycle's closing phase
- 2. Illustrate the KICK-OFF meeting essentials for any project development.
- 3. Write the need and meaning of fast tracking and estimation of projects
- 4. Using any Software Planning and tracking tool, Plan a project systematically.

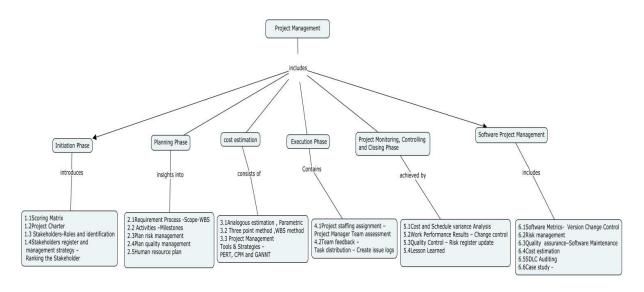
Course Outcome 5 (CO5):

- 1. Explain why or why not LOC is an appropriate software size metric in your organization
- 2. List the quality attributes that contribute to a quality software product. Discuss how it influences the software quality.
- 3. What are baselines? Interpret how it contributes to version control.
- 4. Illustrate COCOMO Estimation using your own example.
- 5. Develop a plan for Smart Health Care project using appropriate tools.

Course Outcome 6 (CO6):

1. Development of mini-project by using appropriate Software Engineering practices and Software Project Management techniques

Concept Map



Syllabus

Project Initiation Phase – Scoring Matrix – Project Charter – Role of charter – Creation of charter – Role of stakeholder – Identification of stakeholders– Stakeholders register and management strategy – Ranking the Stakeholder

Project Planning Phase - Requirement Process Collection - Project Scope - Work break down structure- Define activities - Milestones Estimate activity resources - Activity durations

Plan risk management – Identify and rank risks –Risk response plan – Risk contingency
 plan – Plan quality management –Quality roles and responsibilities – Define project quality –
 Measure project quality – Quality control – Quality management plan – Human resource plan
 Communication management plan

Project cost estimation - Analogous estimation – Parametric – Three point method – WBS method – Project Management Tools & Strategies – PERT, CPM and GANNT

Project Execution Phase – Project staffing assignment – Project Manager Team assessment – Team feedback – Task distribution – Create issue logs
Project Monitoring, Controlling and Closing Phase – Cost and Schedule variance

Project Monitoring, Controlling and Closing Phase – Cost and Schedule variance Analysis –Work Performance Results – Change control – Quality Control – Risk register update – Lesson Learned

Software Project Management – Software Metrics-Metrics Analysis Report-Version Change Control- Risk management - Quality management and assurance–Software Maintenance-Cost estimation –COCOMO model – SDLC Auditing–Case study - Software management tools and techniques

Learning Resources

- 1. Warburton. R &Kanabar. V, The Art and Science of Project Management, RW Press, RI, Second Edition, 2016.
- 2. Bob Hughes, Mike Cotterell, Software Project Management, Tata McGraw Hill, Third Edition, 2011.
- 3. Kanabar. V and Warburton, R, Fundamentals Project Management, Kaplan Press, New York, 2008.
- 4. Walker Royce, Software Project Management A Unified Framework, Pearson Education, 2004

Course Contents and Lecture Schedule

Module No	Topic	No. of Lecture Hours	Course Outcomes
1	Project Initiation Phase		
1.1	Scoring Matrix	1	
1.2	Project Charter – Role of charter – Creation of charter	1	- CO1
1.3	Role of stakeholder – Identification of stakeholders	1	COT
1.4	Stakeholders register and management strategy – Ranking the Stakeholder	1	
2	Project Planning Phase		
2.1	Requirement Process Collection – Project Scope – Work breakdown structure	1	
2.2	Define activities –Milestones - Estimate activity resources – Activity durations	1	
2.3	Plan risk management – Identify and rank risks – Risk response plan – Risk contingency plan	2	CO2
2.4	Plan quality management —Quality roles and responsibilities — Define project quality — Measure project quality — Quality control — Quality management plan	2	002
2.5	Human resource plan – Communication management plan	1	<u> </u>
3	Project cost estimation		

3.1	Analogous estimation – Parametric	1				
3.2	Three point method – WBS method	1				
3.3	Project Management Tools & Strategies – PERT, CPM and GANNT	3	CO3			
4	Project Execution Phase					
4.1	Project staffing assignment – Project Manager Team assessment					
4.2	Team feedback – Task distribution – Create issue logs	2	CO4			
5	Project Monitoring, Controlling and Closing Phase					
5.1	Cost and Schedule variance Analysis	1	CO5			
5.2	Work Performance Results – Change control	1	CO5			
5.3	Quality Control – Risk register update	1	CO5			
5.4	Lesson Learned	1	CO5			
6	Software Project Management					
6.1	Software Metrics- Metrics Analysis Report - Version Change Control	2	CO6			
6.2	Risk management	2	CO6			
6.3	Quality management and assurance–Software Maintenance	2	CO6			
6.4	Cost estimation – COCOMO model	2	CO6			
6.5	SDLC Auditing	2	CO6			
6.6	Case study - Software management tools and techniques	2	CO6			
	Total	36				

Course Designers:

- P.Karthikeyan karthikit@tce.edu
 S.Pudu Malar spmit@tce.edu

CONSTITUTION OF INDIA

Category	L	Т	Р	Credit
AC	2	0	0	0

Preamble

On the successful completion of the course, the students will be able to explain the basic features and fundamental principles of Constitution of India. The Constitution of India is the supreme law of India. Parliament of India cannot make any law which violates the Fundamental Rights enumerated under the Part III of the Constitution. The Parliament of India has been empowered to amend the Constitution under Article 368, however, it cannot use this power to change the "basic structure" of the constitution, which has been ruled and explained by the Supreme Court of India in its historical judgments. The Constitution of India reflects the idea of "Constitutionalism" – a modern and progressive concept historically developed by the thinkers of "liberalism" – an ideology which has been recognized as one of the most popular political ideology and result of historical struggles against arbitrary use of sovereign power by state. The historic revolutions in France, England, America and particularly European Renaissance and Reformation movement have resulted into progressive legal reforms in the form of "constitutionalism" in many countries. The Constitution of India was made by borrowing models and principles from many countries including United Kingdom and America.

The Constitution of India is not only a legal document but it also reflects social, political and economic perspectives of the Indian Society. It reflects India's legacy of "diversity". It has been said that Indian constitution reflects ideals of its freedom movement; however, few critics have argued that it does not truly incorporate our own AICTE Model Curriculum for Mandatory Courses & Activities (Non-Credit) for Undergraduate Degree in Engineering & Technology ancient legal heritage and cultural values. No law can be "static" and therefore the Constitution of India has also been amended more than one hundred times. These amendments reflect political, social and economic developments since the year 1950. The Indian judiciary and particularly the Supreme Court of India has played an historic role as the guardian of people. It has been protecting not only basic ideals of the Constitution but also strengthened the same through progressive interpretations of the text of the Constitution. The judicial activism of the Supreme Court of India and its historic contributions has been recognized throughout the world and it gradually made it "as one of the strongest court in the world"

Course Outcome:

On the successful completion of the course students will be able to

On the edecederal completion of the educate etadente will be able to					
CO1	Explain the meaning of the constitution law and constitutionalism and Historical perspective of the Constitution of India	Understand			
CO2	Explain the salient features and characteristics of the Constitution of India, scheme of the fundamental rights and the scheme of the Fundamental Duties and its legal status	Understand			
CO3	Explain the Directive Principles of State Policy, Federal structure and distribution of legislative and financial powers between the Union and the States, and Parliamentary Form of Government in India	Understand			
CO4	Explain the amendment of the Constitutional Powers and Procedure, the historical perspectives of the constitutional amendments in India, and Emergency Provisions.	Understand			
CO5	Explain the Local Self Government – Constitutional Scheme in India, Scheme of the Fundamental Right to Equality,	Understand			
CO6	Explain the scheme of the Fundamental Right to certain Freedom under Article 19, and Scope of the Right to Life and Personal Liberty under Article 21	Understand			

Mapp	Mapping with Programme Outcomes											
Cos	PO1	PO2	PO3	PO4	PO5	PO6	PO7	PO8	PO9	PO10	PO11	PO12
CO1	M	L	-	-	-	M	-	М	-	L	-	-
CO2	M	L	-	-	-	M	-	М	-	L	-	-
CO3	M	L	-	-	-	M	-	M	-	L	-	-
CO4	M	L	-	-	-	M	-	М	-	L	-	-
CO5	М	L	-	-	-	М	-	М	-	L	-	-
CO6	M	1	-	-	-	M	-	M	-	1	_	_

S- Strong; M-Medium; L-Low

Syllabus

- 1. Meaning of the constitution law and constitutionalism
- 2. Historical perspective of the Constitution of India
- 3. Salient features and characteristics of the Constitution of India
- 4. Scheme of the fundamental rights
- 5. The scheme of the Fundamental Duties and its legal status
- 6. The Directive Principles of State Policy Its importance and implementation
- 7. Federal structure and distribution of legislative and financial powers between the Union and the States
- 8. Parliamentary Form of Government in India The constitution powers and status of the President of India
- 9. Amendment of the Constitutional Powers and Procedure
- 10. The historical perspectives of the constitutional amendments in India
- 11. Emergency Provisions: National Emergency, President Rule, Financial Emergency
- 12. Local Self Government Constitutional Scheme in India
- 13. Scheme of the Fundamental Right to Equality
- 14. Scheme of the Fundamental Right to certain Freedom under Article 19
- 15. Scope of the Right to Life and Personal Liberty under Article 21

Assessment Pattern

Assessment I attern							
Bloom's category	Continuous 7		Seminar				
Bioom o oatogory	1	2	-				
Remember	40	40	0				
Understand	60	60	100				
Apply	0	0	0				
Analyze	0	0	0				
Evaluate	0	0	0				
Create	0	0	0				

References

- 1. Durga Das Basu, 'Introduction to The Constitution of India', LexisNexis Butterworths Wadhwa, 20th Edition, Reprint 2011.
- 2. Constitution of India, National Portal of India, Web link: https://www.india.gov.in/my-government/constitution-india

Course Designers:

1. Adapted from AICTE Model Curriculum for Undergraduate Degree Courses in Engineering & Technology, Volume-II, January 2018.

CURRICULUM AND DETAILED SYLLABI FOR

B.TECH. INFORMATION TECHNOLOGY DEGREE PROGRAMME

FIFTH SEMESTER

FOR THE STUDENTS ADMITTED IN THE **ACADEMIC YEAR 2018-19 ONWARDS**

THIAGARAJAR COLLEGE OF ENGINEERING

(A GOVERNMENT AIDED ISO 9001:2008 CERTIFIED AUTONOMOUS INSTITUTION AFFILIATED TO ANNA UNIVERSITY) MADURAI – 625 015, TAMILNADU

> PHONE: 0452 - 2482240, 41 FAX: 0452 2483427 WEB: WWW.TCE.EDU

THIAGARAJAR COLLEGE OF ENGINEERING: MADURAI – 625 015 B.Tech. Information Technology Degree Programme

COURSES OF STUDY

(For the candidates admitted from 2019 onwards)

FIFTH SEMESTER

Course Code	Name of the Course	rse Category		of Ho	credits			
			L T P					
THEORY								
18IT511	Web Technologies	PC	3	-	-	3		
18IT520	Information Security	PC	3	-	-	3		
18IT530	Data Mining	PC	3	-	-	3		
18IT540	Accounting and Finance	HSS	3	-	-	3		
18ITPX0	Programme Elective	PE	3	-	-	3		
18XXGX0	General Elective	GE	3	-	-	3		
PRACTICA	L							
18IT571	Web Technologies Lab	PC	-	-	2	1		
18IT580	Information Security Lab	PC	-	-	2	1		
18ES590	S590 System Thinking ES 6		6	2				
AUDIT COL	AUDIT COURSES							
18CHAC0 Essence of Indian Knowledge AC 1				-	1	-		
Total		·	19	-	11	22		

Capstone Design Project BS : Basic Science

HSS : Humanities and Social Science

ES : Engineering Science
PC : Program Core
PE : Program Elective
GE : General Elective

:Audit Course

L : Lecture
T : Tutorial
P : Practical

Note:

AC

- 1 Hour Lecture is equivalent to 1 credit
- 2 Hours Tutorial is equivalent to 1 credit
- 2 Hours Practical is equivalent to 1 credit

THIAGARAJAR COLLEGE OF ENGINEERING: MADURAI – 625 015 B.Tech. Information Technology Degree Programme

Scheme of Examinations

(For the candidates admitted from 2019 onwards)

FIFTH SEMESTER

S.No.	Course Code	Name of the Course	Durati on of	Marks			Minimum Marks for Pass		
			Termi	Contin	Termin	Max.	Terminal	Total	
			nal	uous	al	Mark	Exam		
			Exam.	Asses	Exam	S			
			in Hrs.	sment	**				
				*					
THEOR									
1	18IT511	Web Technologies	3	50	50	100	25	50	
2	18IT520	Information Security	3	50	50	100	25	50	
3	18IT530	Data Mining	3	50	50	100	25	50	
4	18IT540	Accounting and Finance	3	50	50	100	25	50	
5	18ITPX0	Programme Elective	3	50	50	100	25	50	
6	18XXGX0	General Elective	3	50	50	100	25	50	
PRACT	ICAL								
7	18IT571	Web Technologies Lab	3	50	50	100	25	50	
8	18IT580	Information Security Lab	3	100	0	100	0	50	
9	18ES590	System Thinking	-	- 50 50 100			25	50	
AUDIT	COURSES								
10		Essence of Indian Knowledge	-	50	50	100	25	50	

^{*} CA evaluation pattern will differ from course to course and for different tests. This will have to be declared in advance to students. The department will put a process in place to ensure that the actual test paper follow the declared pattern.

^{**} Terminal Examination will be conducted for maximum marks of 100 and subsequently be reduced to 50 marks for the award of terminal examination marks

18IT511	WEB TECHNOLOGIES	Category	L	Т	Р	Credit
		PC	თ	0	0	3

This course covers the design and implementation of web-based applications including related software, database and interfaces. The students will learn about mark-up languages, scripting languages, interactive graphics and databases with current trends. It also covers social, ethical and security issues arising from the web and social software. The concepts will be illustrated with appropriate examples and tools.

Prerequisite

• 18IT320 Object Oriented Programming

Course Outcomes

On the successful completion of the course students will be able to

CO	Course Outcome Statement	Weightage***
Number		in %
CO1	Demonstrate essential software tools for web application development	14
CO2	Design web applications using Angular JS based on the requirements	30
CO3	Develop simple server side applications using Node JS with DB	20
CO4	Build applications using XML and JSON	14
CO5	Summarize the vulnerable techniques of web technologies	10
CO6	Build a web service based on the application requirement	12

^{***} Weightage depends on Bloom's Level, number of contact hours,

CO Mapping with CDIO Curriculum Framew	ork
--	-----

CO	TCE	Learr	ning Domair	n Level	CDIO Curricular Components
#	Proficiency	Cognitive	Affective	Psychomotor	(X.Y.Z)
	Scale	_			
CO1	TPS2	Understand	Respond	Set	1.2,2.3.1,2.3.2
CO2	TPS3	Apply	Value	Mechanism	1.2,2.3.1,2.3.2,2.3.3,2.3.4,4.4.
					1, 4.4.2,4.5.5
CO3	TPS3	Apply	Value	Mechanism	1.2,2.3.1,2.3.2,2.3.3,2.3.4,3.2.
					3, 4.4.1, 4.4.2
CO4	TPS3	Apply	Value	Mechanism	1.2,2.3.1,2.3.2,2.3.3,2.3.4,3.1.
					4, 3.1.5
CO5	TPS2	Understand	Respond	Set	1.2,4.3.4, 4.5.3, 4.5.6
CO6	TPS3	Apply	Value	Mechanism	1.2,4.3.4

Mapping with Programme Outcomes and Programme Specific Outcomes

Map	91119	716111	ı ogı a		 	11100	411G 1	. 0 9. a.		Speem	o o a co	011100			
Cos	PO1	PO2	PO3	PO4	PO5	PO6	PO7	PO8	PO9	PO10	PO11	PO12	PSO1	PSO2	PSO3
CO1	М	L			L			L	L	L		L	L	L	L
CO2	S	М	L		S			S	S	S		S	М	S	S
CO3	S	М	L		S			S	S	S		S	М	S	S
CO4	S	М	L		S			S	S	S		S	М	S	S
CO5	М	L			L			L	L	L		L	L	L	L
CO6	S	М	L		S			S	S	S		S	М	S	S

S- Strong; M-Medium; L-Low

Assessment Pattern: Cognitive Domain									
Cognitive	A		tinuous ment Tests		Assignme	Terminal			
Levels	1	2	3	1	2	3	Examinati		
							on		
Remember	20	20	20	-	-	-	20		
Understand	40	40	40	20	20	20	40		
Apply	40	40	40	80	80	80	40		
Analyse	-	-	-	-	-	-	-		
Evaluate	-	-	-			-	-		
Create	-	-	-	-	-	-	-		

Assessment Pattern: Psychomotor							
Psychomotor Skill	Miniproject /Assignment/Practical Component						
Perception	-						
Set	-						
Guided Response	-						
Mechanism	-						
Complex Overt Responses	-						
Adaptation	-						
Origination	-						

Sample Questions for Course Outcome Assessment**

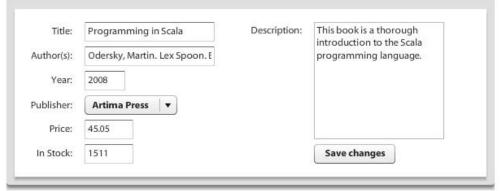
** (2 to 3 at the cognitive level of course outcome)

Course Outcome 1(CO1):

- 1. List the essential tools for Web development.
- 2. How can we add series to MVC charts?
- 3. Before users even look at the wireframe or prototype, what would they expect to be able to do with it?

Course Outcome 2(CO2):

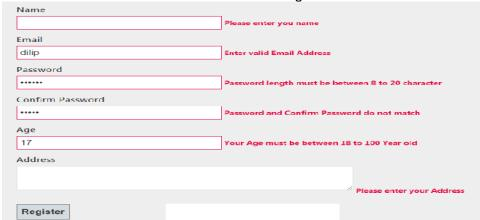
- 1. Create a web page for TCE. Write HTML5 code snippets to divide your web page into three parts A, B and C. The frame A contains an image and some rolling text. The frame B has links like Home, Courses offered, Feedback form and ContactUs. When these are links clicked they have to be opened in the Frame C, but for Feedback form link, the page has to be opened in the new window. Your XHTML document should contain a form with text boxes for a name, address and e-mail. Provide check boxes that allow prospective students to indicate what they liked most about the campus. Also, provide radio buttons that ask the student how they became interested in the university. In addition, provide a text area for additional comments, a submit button and a reset button.
- 2. Design a web page for the following using Angular JS.



3. Develop an employee based web application and show the steps of integrating Angular JS with HTML.

Course Outcome 3(CO3):

1. Perform server side validation for the following



- 2. Design a webpage using MongoDB for implementing marks sheet based system in which it is generated with 6 theory subjects, 2 lab subjects with Grading point system for 10 students and generate report in table format with XML. Check whether the maximum marks exceeds, generate exceptions.
- 3. Design a webpage for payroll application with empname, empid, salary, month using Node JS and perform basic operations like insert, update and delete.

Course Outcome 4 (CO4):

- 1. Develop XSLT code to retrieve the Student roll no and name whose names starts with s", display the details in the tabular form. (Note: Assume the student details are stored in the xml document).
- 2. Build a data file for employee details and convert the data into JSON structure.
- 3. a. Create a XML file for food menu list of a restaurant and design DTD for the following table.
 - b. Apply xml schema for the given table of contents with the following condition

 The price should start from at least 5 and should not be a string

Farada a sana	December Cons	Date
Food name	Description	Price
Belgian Waffles	Maple	\$5.95
Strawberry Belgian	Whipped cream	\$7.95
Waffles		
French Toast	sourdough bread	\$4.5

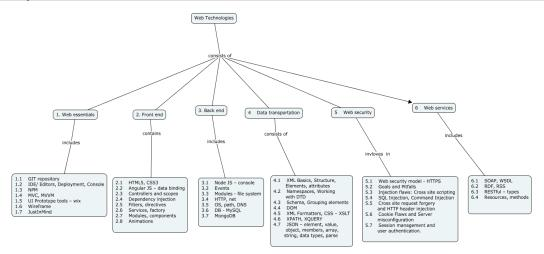
Course Outcome 5 (CO5):

- 1. Create a Cookie and build the following
 - a. Construct four user id's and passwords and write these to cookies.
 - b. Read the user id and passwords entered in the Login form and authenticate with the values (user id and passwords) available in the cookies. If he is a valid user (i.e., user-name and password match) you should welcome him by name (user-name) else you should display "You are not an authenticated user".
- 2. Identify the adequacy of Web Security.
- 3. Develop a web application to describe how source code disclosure can be effectively used to safeguard against the vulnerabilities in applications.
- 4. Design an own Web application. Set Cookies and Sessions for visiting that page.

Course Outcome 6(CO6):

- 1. Demonstrate the SOAP structure and a SOAP request, response messages for getting the employee's details.
- 2. Experiment with the following web service standards
 - a. Soap binding with an example
 - b. Structure of web service architecture
- 3. Using web service technology of your choice, create a web service which behaves like a text editor.

Concept Map



Syllabus

Web essentials: GIT repository, IDE/ Editors, Deployment, Console, NPM, MVC, MVVM, UI Prototype tools – wix, wireframe.

Front end: HTML5, CSS3, Angular JS – data binding, controllers, scopes, dependency injection, filters, directives, services, factory, modules, components, animations.

Back end: Node JS – console, events, modules - file system, HTTP, net, OS, path, DNS, DB - MySQL, MongoDB.

Data transportation: XML Basics, Structure, Elements, attributes, Namespaces, Working with DTD, Schema, Grouping elements, writing and Parsing XML Document, DOM, XML Formatters, CSS – XSLT, XPATH, XQUERY, JSON – element, value, object, members, array, string, data types, parse

Web security: Web security model - HTTPS: Goals and Pitfalls - Injection flaws: Cross site scripting, SQL Injection, Command Injection, Cross site request forgery and HTTP header injection - Cookie Flaws and Server misconfiguration - Session management and user authentication.

Web services: SOAP, WSDL, RDF, RSS, REST – types, resources, methods

Learning Resources

- Mastering HTML, CSS & Javascript Web Publishing by Laura Lernay, Rafe Colburn, Jennifer Kyrnir, BPB Publications, 2016
- 2. Pro AngularJS, Adam Freeman, Apress; 1st ed. edition, 2014
- 3. Beginning Node.js, Basarat Ali Syed, Apress; 1st ed. edition, 2014
- 4. https://www.comp.nus.edu.sg/~prateeks/teaching/sp16/cs5331-sp16.html
- 5. https://www.coursera.org/learn/single-page-web-apps-with-angularjs
- 6. https://www.coursera.org/learn/server-side-nodejs
- 7. https://angularjs.org/
- 8. https://nodejs.org/en/
- 9. https://www.npmjs.com/
- 10. https://restfulapi.net/

Module No.	Topic	No. of Hours	Course Outcome
1	Web essentials		
1.1	GIT repository	1	
1.2	IDE/ Editors, Deployment, Console	1	
1.3	NPM	1	

1.4	MVC, MVVM			
1.5	UI Prototype tools – wix	2		
1.6	Wireframe			
1.7	JustInMind			
2	Front end			
2.1	HTML5, CSS3	1		
2.2	Angular JS – data binding	1		
2.3	Controllers and scopes	1		
2.4	Dependency injection	1		
2.5	Filters, directives	2		
2.6	Services, factory	2		
2.7	Modules, components	1		
2.8	Animations	2		
3	Back end			
3.1	Node JS – console	1		
3.2	Events	1		
3.3	Modules - file system	1		
3.4	HTTP, net	1		
3.5	OS, path, DNS	1		
3.6	DB - MySQL	2		
3.7	MongoDB			
4	Data transportation			
4.1	XML Basics, Structure, Elements, attributes	1		
4.2	Namespaces, Working with DTD	1		
4.3	Schema, Grouping elements			
4.4	DOM	1		
4.5	XML Formatters, CSS – XSLT	1		
4.6	XPATH, XQUERY			
4.7	JSON – element, value, object, members, array, string, data types, parse	2		
5	Web security			
5.1	Web security model - HTTPS	1		
5.2	Goals and Pitfalls			
5.3	Injection flaws: Cross site scripting	1		
5.4	SQL Injection, Command Injection			
5.5	Cross site request forgery and HTTP header injection	1		
5.6	Cookie Flaws and Server misconfiguration			
5.7	Session management and user authentication.			
6	Web services			
6.1	SOAP, WSDL	1		
6.2	RDF, RSS	1	1	
6.3	RESTful – types	<u>.</u> 1		
6.4	Resources, methods	<u>.</u> 1		
J	Total Lecture Hours	36		
	Total Lecture Hours			

Course Designers:

Dr.P.Karthikeyan
 S. Karthiga
 C.Santhiya
 karthikit@tce.edu
 skait@tce.edu
 csit@tce.edu

18IT520	20 INFORMATION SECURITY	Category	L	Т	Р	С
		PC	3		0	3

Preamble

The objective of the course on Information Security is to provide exposure on cryptography and secure communication protocols. This course develops a basic understanding of the algorithms used for data protection and few design choices behind these algorithms. The course emphasizes the understanding of previous attacks on the networks with the aim of preventing future attacks.

Course Outcomes

On the successful completion of the course students will be able to

CO Number	Course Outcome Statement	Weightage in %					
CO1	Perform Encryption/ Decryption of text using symmetric and asymmetric crypto algorithms to provide confidentiality.						
CO2	Compute hash and digital signature for the given message to provide integrity and non-repudiation.	11					
CO3	Examine the strength of any cryptographic algorithm by crypt analysis.	12					
CO4	Explain different types of authentication and key agreement protocols.	19					
CO5	Use security protocols such as SSL, IP Sec etc., at different layers of TCP/IP stack to develop security solutions.	11					
CO6	Identify security attacks and vulnerabilities in any information system and provide preventive measures and solutions in adherence with security standards.	22					

CO Mapping with CDIO Curriculum Framework

CO	TCE	Learr	ning Domair	Level	CDIO Curricular Components
#	Proficiency	Cognitive	Affective	Psychomotor	(X.Y.Z)
	Scale				
CO1	TPS3	Apply	Value	Mechanism	1.2, 2.1.1, 2.1.2, 2.1.5, 2.5.1
CO2	TPS3	Apply	Value	Mechanism	1.2, 2.1.1, 2.1.2, 2.1.5, 2.5.1
CO3	TPS4	Analyze	Organize	Complex	1.2, 2.1.1, 2.1.2, 2.1.5, , 2.4.4,
				Overt	2.5.1
				Response	
CO4	TPS2	Understand	Respond	Guided	1.2
				Response	
CO5	TPS3	Apply	Value	Mechanism	1.2, 2.1.1, 2.1.2, 2.1.5, , 2.5.1
CO6	TPS4	Analyze	Organize	Complex	1.2, 2.1.1, 2.1.2, 2.1.5, 2.3.1,
				Overt	2.5.1, 2.4.4, 2.4.6, 3.1.1, 3.2.2,
				Response	3.2.3

Mapping with Programme Outcomes and Programme Specific Outcomes

Cos	РО	PO	РО	РО	РО	РО	PO	РО	РО	PO	PO1	PO1	PSO	PSO	PSO
	1	2	3	4	5	6	1	8	9	10	1	2	1	2	3
CO1	S	M	L										М		
CO2	S	M	L										М		
CO3	S	S	М	L									S		
CO4	М	┙											М		
CO5	S	М	L										М		
CO6	S	(V)	М	L	М			()	М	М		М	(C)	М	М

S- Strong; M-Medium; L-Low

AssessmentPattern: Cognitive Domain

Accessment attern. Cognitive Domain									
Continuous					Assignme				
Cognitive	Α	ssessme	nt Tests				Terminal		
Levels	1	2	3	1	2	3	Examination		
Remember	20	20	10				10		
Understand	20	20	30				20		
Apply	40	40	50	7 0	70	50	50		
Analyse	20	20	10	30	30	50	20		
Evaluate									
Create									

AssessmentPattern: Psychomotor

Psychomotor Skill	Miniproject/Assignment/Practical Component
Perception	
Set	
Guided Response	30
Mechanism	50
Complex Overt Responses	20
Adaptation	
Origination	

Sample Questions for Course Outcome Assessment

Course Outcome 1 (CO1):

- 1. Alice Wishes to send the message (24, 26) to Bob using Elliptic curve encryption. If the Cryptosystem parameters are E67(2,3), G=(2,22) and the private key of Alice is 4 ,find the public key of Alice and the encrypted message if the random value is r=2. Show the steps by which Bob recovers the plaintext from the cipher text.
- 2. Encrypt the message "CS" using RSA algorithm with n= 18923 and e=79. Break the code by factorizing n and compute the deciphering key.
- 3. Consider a Diffie Hellman scheme with a common prime q=19 and a primitive root 13. (i) If User A has a public key 10, what is his private key? (ii) If User B has a private key 6, what is his public key? (iii) What is the shared secret key?

Course Outcome 2 (CO2):

- 1. Apply SHA-1 message digest to message M=THIAGARAJARCOLLEGE.... for one step. Make assumptions of initial buffer values in big endian form. F(t,b,c,d)=bc+b'd. Draw the flow diagram for the scheme and then compute all other relevant parameters required for the calculation.
- 2. Generate the digital signature for a message with hash value h(m) =25 using Digital Signature Standard Scheme if p=709,q=59,d=14,r=4,e0=3. Verify the signature at the receiving end.
- 3. Differentiate strong and weak collision resistance with reference to hash functions.

Course Outcome 3 (CO3):

- 1. Intercept the message 'FBRTLWUGATEPHBNXSW' which was encoded using a Hill Cipher System with a 3 X 3 key matrix in a 26 letter alphabetic system. The last nine letters are the sender's signature 'JAMESBOND'. Find the enciphering matrix, deciphering matrix and read the message.
- 2. Can the following matrix be used as key in Hill cipher? Justify your answer. {1,2,3; 4,5,6; 7,8,9}
- 3. John is reading a mystery book involving cryptography. In one part of the book, the author gives a cipher text "CIW" and two paragraphs later the author tells the reader that this is a Caesar cipher and the plain test is "yes", In the next chapter the hero found a tablet in a cave with "XVIEWYWI" engraved on it. John immediately found the actual meaning of the cipher text, what type of attack did John launch here? What is the plain text?

Course Outcome 4 (CO4):

- 1. Compare and contrast biometric authentication vs. cryptographic authentication.
- 2. Explore the various ways of distribution of public keys.
- 3. Enlist the various parameters present in a digital certificate.

Course Outcome 5 (CO5):

- An organization allows its employees a remote login facility through an IPsec based VPN. With the help of neat sketches, show different possible placements of VPN terminator with respect to organization firewalls. Discuss the pros and cons of each placement.
- 2. Compare the packet marking versus packet logging schemes for IP trace back in respect to the probability of success, cost, and ease of deployment and performance overheads.
- 3. How are the following supported in electronic passport? (i)Detection of fake passports, (ii) Detection of stolen passports, (iii) Prevention of passport skimming attacks, (iv) Prevention of eaves dropping on passport to reader communications.

Course Outcome 6 (CO6):

 Is it possible to design a protocol that accomplishes both authentication and session key exchange with only two messages and without timestamps? Consider each of the following two cases separately.

The two parties share a long term secret.

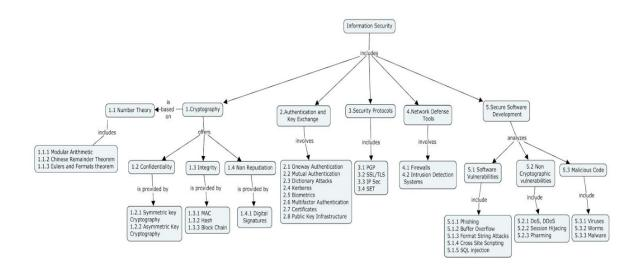
Both communicating parties have a public key – private key pair. Each party knows other's public key.

- 2. Prepare a security analysis report on the threats and vulnerabilities involved in an online examination system.
- 3. Examine the feasibility of launching an offline dictionary attack on the electronic passport with the goal of obtaining certain fields in it such as the Date of Birth. Let S represent the concatenation of three fields –DOB, expiry date and passport number.

Assuming each character is possible and equally likely, calculats the total number of possible values of S.

Recalculate the total number of possible values of S under the following assumptions: (i) The holder of the passport being targeted is less than 80 years old. (ii) The passport validity period is 5 years. (iii) The passport number uses numeric characters only. (iv) About 1 million passports have been issued in India and the passport numbers are aligned in sequence.

Concept Map



Syllabus

Basics of Information Security – Perspectives and Impact, Threats and vulnerabilities, Attacks, Security Services -CIA Triad and Security Models, Internet Law and Cyber Crimes

Cryptography - Mathematics for Cryptography - Number Theory - Modulo Arithmetic - Euclidean and extended Euclidean Theorem - Chinese Remainder Theorem - Euler and Fermat theorem , Symmetric Key Cryptosystems -Hill Cipher, Data Encryption Standard and Advanced Encryption Standard, Public Key Cryptography - RSA , Elliptic Curve Cryptosystems , Integrity - Message Authentication Code and Hash, Block Chain Technology, Digital Signatures.

Authentication of Key Exchange – One way Authentication- Mutual Authentication- Dictionary Attacks- Kerberos- Biometrics- Multifactor Authentication. Key management – Digital certificates- Public Key Infrastructure.

Security Protocols Security at Application Layer – PGP, Security at Transport Layer –SSL and TLS, Security at Network layer –IP Sec, Electronic Payments – SET

Network Defense Tools -Firewalls, Intrusion Prevention and Detection Systems

Secure Software Development -Software Vulnerabilities – Phishing, Buffer Overflows, Format String Attacks, Cross Site Scripting, SQL injection.

Non cryptographic Protocol Vulnerabilities –DoS, DDoS, Session Hijacking and Pharming Attacks. Viruses, Worms and Malware Analysis- Case Studies

Learning Resources

- Behrouz. A. Foruzan and Debdeep Mukhopadhyay, "Cryptography and Network Security", Tata McGraw Hill, Third Edition, 2016.
- William Stallings, "Cryptography and Network Security: Principles and Practice", Prentice Hall, Seventh Edition, 2017.
- Bernard L Menezes, and Ravinder Kumar "Cryptography, Network Security and Cyber Laws", Cengage Learning India Pvt Limited, 2018.
- Charlie Kaufman and Radia Perlman, Mike Speciner, "Network Security, Private Communication in Public World", Prentice Hall India, Second Edition, 2002.
- William Stallings, "Network Security Essentials: Applications and Standards", Prentice Hall, Sixth Edition, 2016.
- Man Young Rhee, "Internet Security Cryptographic Principles, Algorithms and Protocols", Wiley, First Edition, 2003.
- Douglas R. Stinson, "Cryptography Theory and Practice", Third Edition, Chapman & Hall/CRC, 2006.
- http://cse.iitkgp.ac.in/~debdeep/courses_iitkgp/Crypto/index.htm
- http://nptel.ac.in/courses/106105031/
- https://canvas.uw.edu/courses/1064488

Course Contents and Lecture Schedule

Module No.	Topic	No. of Lectures	COs
0	BASICS OF INFORMATION SECURITY		
0.1	Perspectives and Impact, Attacks, Threats and vulnerabilities	1	CO1
0.2	Security Services -CIA Triad and Security Models		
0.3	Internet Law and Cyber Crimes	1	CO1
1	CRYPTOGRAPHY	•	
1.1	Mathematics for Cryptography- Number Theory	1	CO1
1.1.1.	Modulo Arithmetic - Euclidean and extended Euclidean Theorem		
1.1.2	Chinese Remainder Theorem	1	CO1
1.1.3	Euler and Fermat theorem		
1.2.1	Symmetric Key Cryptography	1	CO1/CO3
1.2.1.1	Hill Cipher		
1.2.1.2	Data Encryption Standard	2	CO1/CO3
1.2.1.2	Advanced Encryption Standard	2	CO1/CO3
1.2.2	Public Key Cryptography	2	CO1/CO3
1.2.2.1	RSA		
1.2.2.2	Elliptic Curve Cryptosystems	2	CO1/CO3

1.3	Integrity	1	CO2
1.3.1	Message Authentication Code and Hash		
1.3.2	SHA -512	1	CO2/CO3
1.3.3	Block Chain Technology	1	CO2
1.4	Digital Signatures	1	CO2/CO3
1.4.1	Digital Signature Standard		
2	AUTHENTICATION AND KEY EXCHANGE		
2.1	One way Authentication	1	CO4
2.2	Mutual Authentication		
2.3	Dictionary Attacks	1	CO4
2.4	Kerberos	1	CO4
2.5	Biometrics	1	CO4
2.6	Multifactor Authentication.	1	CO4
2.7	Key management –Digital certificates	1	CO4
2.8	Public Key Infrastructure	1	CO4
3	SECURITY PROTOCOLS		
3.1	Security at Application Layer – PGP	1	CO5
3.2	Security at Transport Layer –SSL and TLS	1	CO5
3.3	Security at Network layer –IP Sec	1	CO5
3.4	Electronic Payments – SET	1	CO5
4	NETWORK DEFENSE TOOLS:		
4.1	Firewalls	1	CO6
4.2	Intrusion Prevention and Detection Systems	1	CO6
5	SECURE SOFTWARE DEVELOPMENT		
5.1	Software Vulnerabilities	1	CO6
5.1.1	Phishing		
5.1.2	Buffer Overflows		
5.1.3	Format String Attacks	1	CO6
5.1.4	Cross Site Scripting		
5.1.5	SQL injection.		
5.2	Non cryptographic Protocol Vulnerabilities	1	CO6
5.2.1	DoS, DDoS		
5.2.2	Session Hijacking	1	CO6
5.2.3	Pharming Attacks		
5.3	Malicious Code	2	CO6
	Viruses, Worms and Malware Analysis - Case Studies		

Course Designers:

C.Jeyamala jeyamala@tce.edu
 S.Sujitha sujithait@tce.edu

18IT530	DATA MINING	Category	L	Т	Р	Credit
		PC	3	0	0	3

Preamble

The course on data mining provides an emphasis on data processing techniques, rule mining, classification, clustering and in the development of prediction models. It also facilitates the student by interpreting the real world problems by examining with appropriate mining tools.

Prerequisite

Nil

Course Outcomes

On successful completion of the course, students will be able to

Course	Outcomes	Weightage in %
CO1	11	
CO2	Apply appropriate data pre-processing techniques for the given dataset.	22
CO3	Produce Association rules using algorithms like Apriori and Frequent Pattern tree for the given problem.	16
CO4	Demonstrate the performance of different Classification algorithms (decision tree algorithms, naïve bayes., support vector machines and Neural Networks) and prediction algorithms (Linear Models and Logistic Regression) to solve the real world problem.	24
CO5	Illustrate various clustering and outlier techniques for grouping the given data.	17
CO6	Experiment various data pre-processing and mining techniques for the given application using Python, R, Weka and Rapid Miner etc.	10

CO Mapping with CDIO Curriculum Framework

CO	TCE	Learr	ning Domair	n Level	CDIO Curricular Components
#	Proficiency	Cognitive	Affective	Psychomotor	(X.Y.Z)
	Scale				
CO1	TPS2	Understand	Respond		1.2,2.3.1,2.3.2
CO2	TPS3	Apply	Value	Mechanism	1.2, 2.2, 2.3.1, 2.3.2, 3.1.4,
COZ	1133	Дрріу	value	Medianism	3.1.5
CO3	TPS3	Apply	Value	Mechanism	1.2, 2.2, 2.3.1, 2.3.2, 3.1.4,
		Apply	value	Medianism	3.1.5
CO4	TPS3	Apply	Value	Mechanism	1.2, 2.3.1, 2.3.2, 2.3.3, 4.4.1,
		Apply	value	Medianism	4.5.3, 4.5.5
CO5	TPS3	Apply	Value	Mechanism	1.2, 4.3.4, 4.6.1
				Complex	1.2,2.3.1, 2.3.2, 2.5.1, 3.1,
CO6	TPS4	Analyse	Organise	Overt	3.2.5, 4.1.2, 4.3.4, 4.4.1,4.4.2,
				Responses	4.5.3, 4.5.6, 4.6.1

Mapping with Programme Outcomes and Programme Specific Outcomes

Cos	PO1	PO2	PO3	PO4	PO5	PO6	P07	PO8	PO9	PO10	PO11	PO12	PSO1	PSO2	PSO3
CO1	М	L											L		
CO2	S	М	L										М		
CO3	S	М	L		L							L	М	L	L
CO4	S	М	L		L							L	М	L	L
CO5	S	М	L		L							L	М	L	L
CO6	S	S	М	L	S	М		L	М			S	S	S	L

S- Strong; M-Medium; L-Low

Assessment Pattern: Cognitive Domain

Cognitive Levels	Continu	ous Asse Tests	A	ssignme	Terminal Examination		
	1	2	3	1	2	3	
Remember	30	20	20	0	0	0	20
Understand	20	20	20	0	0	0	20
Apply	50	60	60	100	100	60	60
Analyze	0	0	0	0	0	40	0
Evaluate	0	0	0	0	0	0	0
Create	0	0	0	0	0	0	0

Assessment Pattern: Psychomotor

Psychomotor Skill	Mini project /Assignment/Practical Component
Perception	-
Set	-
Guided Response	-
Mechanism	60
Complex Overt Responses	40
Adaptation	-
Origination	-

Sample Questions for Course Outcome Assessment

Course Outcome 1 (CO1):

- 1. Discuss the Issues and challenges in Data Mining.
- 2. Describe different types of data and give an example for each.
- **3.** Explain various stages of KDD.

^{*}CO6 will be assessed through Mini Project / Assignment

Course Outcome 2 (CO2):

1. Predict min – max normalization for the variable call duration and transform it to the range between [0.0 ,0.1]

User Id	Calls Duration	SMS	Data Counter
1	25000	24	4
2	49000	27	5
3	55000	32	7
4	27000	25	6
5	53000	30	5

- 2. Suppose that the data for analysis includes the attribute age. The age values for the data tuples are 75, 63, 55, 47, 77, 48, 63, 54, 60, 38, and 54.
 - a. Find the mean, median and mid-range of the data.
 - b. Can you find (roughly) the first quartile (Q1) and the third quartile (Q3) of the data?
 - c. What is the mode of the data? Comment on the data's modality (i.e., bimodal, trimodal, etc.).
 - d. Show a boxplot of the data.
 - e. How is a quantile-quantile plot different from a quantile plot?
- 3. In a certain town, there are about one million eligible voters. A simple random sample of 10000 eligible voters was chosen to study the relationship between sex and participation in the last election. The results are summarized in the following 2 x 2 (read two by two) contingency table: check whether a man or a woman (columns) is independent of having voted in the last election (rows). In other words is "sex and voting independent"?

	Men	Women
Voted	2792	3591
Didn't Vote	1486	2131

Course Outcome 3 (CO3):

1. Take a look at the following table, where *T1*, *T2*, *T3*, *T4*, *T5*, and *T6* are the transaction ID's, and *A*, *B*, *C*, *D*, and *E* are the item ID's. Let the min_support = 20% and min_conf = 60%. Find all frequent item set using Apriori Algorithm and List all the strong association rules.

Transaction ID	List of Item ID's
T1	A, B, E
T2	B, C, D
<i>T</i> 3	B, D, E
T4	C, D, E
T5	B, C, D, E
T6	B, C, E

- 2. A Database has seven transactions. Let *min_sup*=30% and *min_conf*=80%. Find all the frequent itemset using FP tree algorithm. Also list all the strong association rules.
 - T1: Beef, Chicken, Milk
 - T2: Beef, Cheese
 - T3: Cheese, Boots
 - T4: Beef, Chicken, Cheese
 - T5: Beef, Chicken, Clothes, Cheese, Milk
 - T6: Chicken, Clothes, Milk
 - T7: Chicken, Milk, Clothes
- 3. Illustrate how minimum support thresholds are defined at each level of abstraction, such as uniform support, reduced support, and group-based support. Explain multi dimensional and cluster based association rule mining.

Course Outcome 4 (CO4):

1. Consider the following phone purchasing database, let's phone_category is the class label. Construct the Decision Tree Using 'Gain Ratio' attribute selection Measures.

Screen	SIM	Camera	RAM	Class: Phone_ Category	Screen	SIM	Camera	RAM	Class : Phone_ Category
5.2 inch	Single	12 MP	2GB	Cheap	5.1 inch	Dual	12 MP	4 GB	Costly
5.7 inch	Single	16 MP	4GB	Costly	5.1 inch	Dual	16 MP	3GB	Costly
5.7 inch	Single	12MP	2GB	Cheap	5.7 inch	Single	16 MP	3GB	Costly
5.5 inch	Single	12 MP	4 GB	Cheap	5.5 inch	Dual	16 MP	4GB	Costly

2. Compute the value of 'Profit' attribute for the following test tuple using Naïve bayes Classification. X = (Age = Middle-aged, Competition = Yes, Type = Hardware, Profit = ?)

Age	Competition	Туре	Profit
Senior	Yes	Software	Down
Senior	No	Software	Down
Senior	No	Hardware	Down
Middle-aged	Yes	Software	Down
Middle-aged	Yes	Hardware	Down
Middle-aged	No	Hardware	Up
Middle-aged	No	Software	Up
Youth	Yes	Software	Up
Youth	No	Hardware	Up

3. Let x_i indicates Height and y_i indicates weight. What linear regression equation best predicts Weight based on Height?

 X_i =Height (in cm): 160,151, 174, 138, 186, 136, 179, 163, 152,170

Y_i=Weight (in kg): 55, 63, 81, 56, 91, 57, 76, 72, 62,73

If a person has i) 155cm height ii) 139cm height iii) 190cm height, what weight would we expect? Also recall when linear regression and logistic regressions are used?

Course Outcome 5 (CO5):

1. Cluster the following flower data set into 3 clusters. The distance function is Euclidean distance. Use K-Means algorithm to show the final three clusters

Flower No	Sepal Length	Sepal Width	Petal Length	Petal Width
1.	5.1	3.5	1.3	0.2
2.	4.6	3.1	1.4	0.2
3.	4.5	2.3	1.5	0.2
4.	7.0	3.2	1.7	0.4
5.	5.2	2.7	1.4	0.1
6.	5.7	2.8	1.5	0.3
7.	6.5	3.0	1.7	0.2
8.	6.9	3.1	1.4	0.3

- 2. Consider ε = 3 units and Minpts = 4. Apply the DBSCAN algorithm to cluster the following points: A(2,2), B(3,1), C(3,4), D(5,3), E(9,8), F(10,7), G(10,10), H(12,8), I(3,14), J(10,14), K(11,13), L(12,15), M(14,15).
- 3. Apply COBWEB Algorithm to cluster the following dataset. Also Analyze in what way, the working of COBWEB algorithm is differed from Partition and Hierarchical Clustering Algorithms.

Object Identifier	Gender	Fever	Cough
Α	Male	Υ	N
В	Female	N	N
С	Male	Υ	Υ
D	Female	Υ	N

Course Outcome 6 (CO6):

*CO6 will be assessed through Mini Project / Assignment

Guidelines for the Mini-Project:

Group formation: Students are split into project groups with around 3 members in each group. A team can execute the project using appropriate data mining algorithms and improve the efficiency of the algorithm by pre-processing methods using any of the data mining software like R tool, Rapid Miner and python etc.

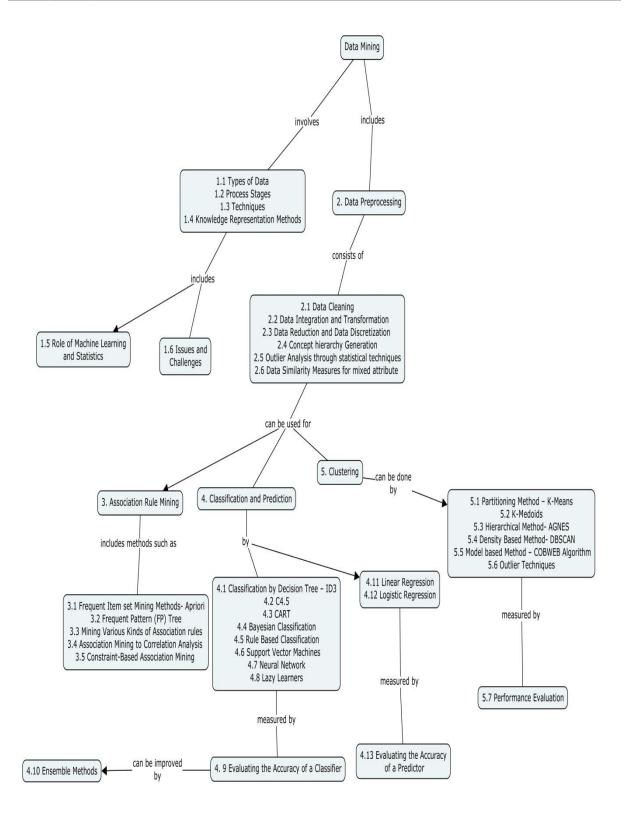
At the end of the semester, the team members have to present their project, submit their report and share their lessons learnt/best practices with other teams. Some of the activities may include: (but not limited to)

- ✓Application identification and data set collection
- ✓Selecting relevant data mining algorithm to extract knowledge from the data set
- ✓Design diagram / Data Modeling
- ✓Results and performance analysis for the chosen data mining technique
- ✓Documentation

Some of the Mini-project titles may include: (but not limited to)

- Financial Data Analysis
- Retail Industry
- Telecommunication Industry
- Biological Data Analysis
- Other Scientific Applications
- Intrusion Detection
- Healthcare
- Market Basket Analysis
- Education
- CRM- Customer Relationship Management

Concept Map



Syllabus

Module		No. of	Course
No	Topic	Lecture	Outcome
140		Hours	

Data Mining: Types of Data - Process Stages - Techniques - Knowledge Representation Methods - Role of machine learning and statistics - Issues and challenges in Data Mining.

Data Pre-processing: Data Cleaning - Data Integration and Transformation - Data Reduction and Data Discretization - Concept hierarchy Generation - Outlier Analysis through statistical techniques - Data Similarity Measures for mixed attribute - Case Study.

Association Rule Mining: Frequent Item set Mining Methods- Apriori, Frequent Pattern (FP) Tree - Mining Various Kinds of Association rules - Association Mining to Correlation Analysis - Constraint-Based Association Mining—Case Study.

Classification: Classification by Decision Tree – ID3, C4.5, CART - Bayesian Classification, Laplacian Correction in Bayesian algorithm - Rule Based Classification - Support Vector Machines - Neural Network - Lazy learners - Evaluating the Accuracy of a Classifier-Ensemble Methods- Case Study.

Prediction: Linear Regression - Logistic Regression model - Evaluating the Accuracy of a Predictor -Case Study.

Clustering: Partitioning Method – K-Means, K-Medoids - Hierarchical Method- AGNES, Density Based Method- DBSCAN - Model based Method – COBWEB Algorithm - Outlier Techniques - Performance Evaluation - Case Study.

Learning Resources

- Jiawei Han, Micheline Kamper, Jian Pei, "Data Mining: Concepts and Techniques", Morgan Kaufman, Third Edition, 2011.
- Parteek Bhatia, "Data Mining and Data Warehousing: Principles and Practical Techniques", Cambridge University Press, First Edition, 2019.
- ArunK.Pujari, "Data Mining Techniques", Universities Press, Third Edition, 2013.
- Ian H.Witten, Eibe Frank, Mark.A. Hall, "Data Mining Practical Machine Learning Tools and Techniques", Elsevier, Fourth Edition, 2016.
- AdelchiAzzalini, Bruno Scarpa, "Data Analysis and Data Mining: An Introduction", Oxford University Press, Third Edition, 2012.
- G. K. Gupta, "Introduction to Data Mining with Case Studies", Easter Economy Edition, Prentice Hall India Learning Private Limited, Second edition, 2011.
- https://nptel.ac.in/courses/106/105/106105174/
 Data Mining by Prof. Pabitra Mitra, IIT Kharagpur.

Course Contents and Lecture Schedule

1	DATA MINING		
1.1	Types of Data	1	
1.2	Process Stages		
1.3	Data Mining Techniques	1	
1.4	Knowledge Representation Methods	1	CO1
1.5	Role of machine learning and statistics		
1.6	Issues and challenges in Data Mining	1	
2	DATA PREPROCESSING		
2.1	Data Cleaning	1	CO2
2.2	Data Integration and Transformation	2	
2.3	Data Reduction and Data Discretization	1	
2.4	Concept hierarchy Generation	1	
2.5	Outlier Analysis through statistical techniques	1	
2.6	Data Similarity Measures for mixed attribute	2	
3	ASSOCIATION RULE MINING		
3.1	Frequent Item set Mining Methods- Apriori	2	
3.2	Frequent Pattern (FP) Tree	2	
3.3	Mining Various Kinds of Association rules	1	CO3
3.4	Association Mining to Correlation Analysis	2	
3.5	Constraint-Based Association Mining		
4	CLASSIFICATION AND PREDICTION		
4.1	Classification by Decision Tree – ID3	1	
4.2	C 4 .5	1	
4.3	CART	1	_
4.4	Bayesian Classification, Laplacian Correction in Bayesian algorithm	1	CO4
4.5	Rule Based Classification	1	
4.6	Support Vector Machines		
4.7	Neural Network	1	
4.8	Lazy learners	<u>1</u> 1	CO6
4.9	Evaluating the Accuracy of a Classifier	ı	000
4.10 4.11	Ensemble Methods Linear Regression	2	CO4
4.12	Logistic Regression model	۷	004
4.13	Evaluating the Accuracy of a Predictor		CO6
5	CLUSTERING		•
5.1	Partitioning Method – K-Means	1	
5.2	K-Medoids	1	
5.3	Hierarchical Method- AGNES	1	CO5
5.4	Density Based Method- DBSCAN		_
5.5 5.6	Model based Method – COBWEB Algorithm Outlier Techniques	2	
5.7	Outlier Techniques Performance Evaluation	1	CO6

Course Designers:

1.S. Sridevisridevi@tce.edu2.A. Sheik Abdullahasait@tce.edu3.E. Ramanujamerit@tce.edu

18IT540 ACCOUNTING AND FINANCE

Category	L	Т	Р	Credit
HSS	3	0	0	3

Preamble

Engineering profession involves lots of decision making. The decisions may range from operation to non-operation. For taking decisions of these kinds, an engineer needs among other data about the organization routine operations and non-routine operations. Accounting is a science which provides all the data by recording, classifying, summarizing and interpreting the various transactions taking place in an organization and thereby helps an engineer in taking vital decisions in an effective manner. Finance is an allied but a separate field relying on accounting and enables engineers in taking useful financial and cost related decisions by providing well defined concepts, tools and techniques

Prerequisite

Nil

Course Outcomes

On the successful completion of the course students will be able to

CO Number	Course Outcome Statement	Weightage*** in %
CO1	Prepare financial statements, common size statements and comparative statements.	20
CO2	Perform cost sheet, depreciation and its applications in business.	15
CO3	Compute various types of budgets in an organization	15
CO4	Practice break even analysis and activity based costing systems for a business applications.	15
CO5	Compute working capital requirements and long term investment decisions.	20
CO6	Apply the appropriate sources of finance and mobilize the right quantum of finance and use them in most profitable investment avenues	15

CO Mapping with CDIO Curriculum Framework

CO	TCE	Lea	rning Doma	in Level	CDIO Curricular Components
#	Proficiency	Cognitive	Affective	Psychomotor	(X.Y.Z)
	Scale				
CO1	TPS3	Apply	Value	Mechanism	1.1, 1.2, 2.1,3.2, 4.1.1, 4.1.2,
					4.4.5, 4.6.5
CO2	TPS3	Apply	Value	Mechanism	1.1, 1.2, 2.1,3.2, 4.1.1, 4.1.2,
					4.4.5, 4.6.5
CO3	TPS3	Apply	Value	Mechanism	1.1, 1.2, 2.1,3.2, 4.1.1, 4.1.2,
					4.4.5, 4.6.5
CO4	TPS3	Apply	Value	Mechanism	1.1, 1.2, 2.1,3.2, 4.1.1, 4.1.2,
					4.4.5, 4.6.5
CO5	TPS3	Apply	Value	Mechanism	1.1, 1.2, 2.1,3.2, 4.1.1, 4.1.2,
					4.4.5, 4.6.5
CO6	TPS3	Apply	Value	Mechanism	1.1, 1.2, 2.1,3.2, 4.1.1, 4.1.2,
					4.4.5, 4.6.5

Mapping with Programme Outcomes and Programme Specific Outcomes

Cos	PO1	PO2	PO3	PO4	PO5	PO6	PO7	PO8	PO9	PO10	PO11	PO12	PSO1	PSO2
CO1	М	М	L	-	-	М	S	М	S	S	S	S	М	М
CO2	S	М	L	-	-	-	М	М	S	S	S	М	М	М
CO3	S	М	L	-	-	-	-	S	S	S	S	S	М	М
CO4	М	М	L	-	М	М	L	S	S	S	S	М	-	S
CO5	М	М	L	-	S	М	М	S	S	S	М	М	-	-
CO6	L	М	L	-	-	М	М	S	М	М	М	S	М	М

S- Strong; M-Medium; L-Low

Assessment Pattern: Cognitive Domain							
Cognitive	Conf	sessment	Assignment			Termi	
Levels	1	2	3	1	2	3	nal Exami nation
Remember	20	20	20	-	-	-	20
Understand	30	30	30	-	-	-	20
Apply	50	50	50	100	100	100	60
Analyse	-	-	-	1	1	1	-
Evaluate	-	-	-	-	•		-
Create	-	-	-	-	-	-	-

Assessment Pattern: Psychomotor				
Psychomotor Skill	Mini project/Assignment/Practical Component			
Perception				
Set				
Guided Response				
Mechanism	Assignment			
Complex Overt Responses				
Adaptation				
Origination				

Sample Questions for Course Outcome Assessment**

Course Outcome 1(CO1):

1. Prepare Trading Account, Profit and Loss Account and Balance Sheet from the following

S.NO	PARTICULARS	Debit balances (in	Credit balances(in
		Rs)	Rs)
1	Capital		300000
2	Bank	15000	
3	Plant and machinery	40000	
4	Land and building	60000	
5	Debtors	20000	
6	Creditors		40000
7	Cash	70000	
8	Purchases and sales	35000	50000

9	Purchase returns and	7000	4000
	sales returns		
10	Bills receivable	3000	
11	Bills payable		5000
12	Wages	40000	
13	Salaries	30000	
14	Discount		4000
15	Stock on Jan 2017	10000	
16	Furniture	7000	
17	Carriage inwards	5000	
18	Carriage outwards	6000	
19	Advertising	10000	
20	Travelling expense	3000	
21	Loans		60000
22	Vans	100000	
23	Telephone	2000	
	Total	463000	463000

2. From the following particulars, prepare comparative balance sheet of Malar Ltd as on 31st March 2017 and 31st March 2018.

Particulars	31 st March 2017	31 st March 2018
I EQUITY AND LIABILITIES		
1. Shareholders' fund		
a) Share capital		
b) Reserves and surplus	2,00,000	2,50,000
2. Non-current liabilities	50,000	50,000
Long-term borrowings		
3. Current liabilities	30,000	60,000
Trade payables		
	20,000	60,000
Total	3,00,000	4,20,000
II ASSETS		
Non-current assets		
a) Fixed assets	1,00,000	1,50,000
b) Non - current investments	50,000	75,000
2. Current assets		
a)Inventories	75,000	1,50,000
b) Cash and cash equivalents	75,000	45,000
Total	3,00,000	4,20,000

Course Outcome 2(CO2):

- 1. Classify the cost according to function.
- 2. Prepare cost sheet in the book of Vimi from the following particulars.

Opening stock: - Raw material Rs 5,000 = Rs 4,000 Finished goods = Closing stock: Raw material Rs 4,000 Finished goods Rs 5,000 Raw material purchased = Rs 50,000 Wages paid to laboures Rs 20,000 = Chargeable expenses Rs 2,000 Rent and Taxes Rs 7,400 Power Rs 3,000 Experimental expenses Rs 600

Sale of wastage of material = Rs 200

Office management salary = Rs 4,000

Office printing & stationery = Rs 200

Salaries to salesman = Rs 2,000

Commission to traveling agents = Rs 1,000

Sales = Rs 1,000

Course Outcome 3(CO3):

- 1. Explain the advantages and applications of budgetary control.
- 2. From the forecast of income and expenditure prepare a cash budget for the months from April to June 2019.

Month	Sales	Purchases	Wages	Office	Selling
	Rs	Rs	Rs	expenses	expenses
				Rs	Rs
Feb	70,000	45,000	4,500	2,700	1,800
Mar	72,000	43,000	4,700	3,000	2,000
Apr	75,000	44,000	4,900	2,900	2,200
May	71,000	40,000	5,000	3,000	2,100
Jun	70,000	42,000	5,000	2,800	1,900

- Plant worth Rs25, 000 purchased in June. 40% payable immediately and the remaining in two equal instalments in subsequent months.
- o Advance tax payable in April Rs 4500
- Period of credit allowed
 - By suppliers 2 months
 - To customer 1 month
- o Dividend payable Rs 7000 in June
- Delay in payment of wages and office expenses 1 month and selling expenses 1 month. Expected cash balance on 1st April Rs 30,000

Machinery expected to sell on May is Rs 20,000

Course Outcome 4 (CO4):

1.

From the following information calculate the Breakeven point in terms of units and breakeven point in terms of sales. Sales....Rs.10,000, Variable costs Rs.6,000,fixed costs Rs.2000:profit Rs.2,000;No. Of units produced 1,000 units.

2. Calculate the breakeven point and margin of safety from the following information Fixed cost .Rs.10,000, sales in Rs.25,000,selling price per unit Rs.30; variablecost per unit Rs.10.

Course Outcome 5(CO5):

1. From the following information extracted from the books of a manufacturing company, compute the operating cycle in days and the amount of working capital required:

Period Covered 365 days
Average period of credit allowed by suppliers 16 days
Average Total of Debtors Outstanding 480
Raw Material Consumption 4,400

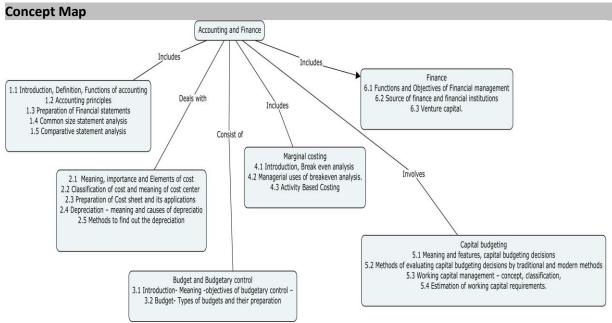
Total Production Cost	10,000
Total Cost of Sales	10,500
Sales for the year	16,000
Value of Average Stock maintained:	
Raw Material	320
Work-in-progress	350
Finished Goods	260

2. From the following data of a project, Calculate IRR and suggest whether the project is to be undertaken or not if the cut off rate is 9%.

Cash Out	1,50,000	
	Year 1	41,000
Cash Inflow(Rs.)	Year 2	50,000
Casii iiiiow(Ns.)	Year 3	50,000
	Year 4	42,000

Course Outcome 6(CO6):

- 1. Analyse the sources of finance to start small scale business.
- 2. Suggest suitable sources of finance to start a business with a capital of 60 crores.



Syllabus

Accounting Introduction definition, functions of accounting, accounting principles. Preparation of financial statements and study them with common size and comparative statements.

Cost Accounting - Meaning and importance -Elements of cost- classification of cost- Cost centre, Preparation of cost sheet and its applications .Depreciation – meaning and causes of depreciation, Methods to find out the depreciation

 ${\bf Budget}$ and Budgetary control- Introduction-Meaning -objectives of budgetary control – Budget-Types of budgets and their preparation.

Marginal costing- Introduction, Break even analysis –Managerial of breakeven analysis. Activity based Costing.

Capital budgeting- Meaning and features, capital budgeting decisions, Methods of

evaluating capital budgeting decisions by traditional and modern methods. Working capital management - concept, classification, and Estimation of working capital requirements.

Finance: Functions, Objectives of financial management and Sources of finance and financial institutions, Venture capital.

Module No	Topic	No. of Lectures	Cos
1	Accounting		
1.1	Introduction, Definition, Functions of accounting	1	
1.2	Accounting principles	1	
1.3	Preparation of Financial statements	3	CO1
1.4	Common size statement analysis	1	
1.5	Comparative statement analysis	1	
2	Cost Accounting		
2.1	Meaning, importance and Elements of cost	1	CO2
2.2	classification of cost and meaning of Cost centre,	1	
2.3	Preparation of Cost sheet and its applications	3	
2.4	Depreciation – meaning and causes of depreciation	1	
2.5	Methods to find out the depreciation	2	
3	Budget and Budgetary control		CO3
3.1	Introduction- Meaning -objectives of budgetary control -	1	
3.2	Budget- Types of budgets and their preparation	4	
4	Marginal costing		
4.1	Introduction, Break even analysis	2	CO4
4.2	Managerial uses of breakeven analysis.	1	
4.3	Activity Based Costing	2	
5	Capital budgeting		
5.1	Meaning and features, capital budgeting decisions	1	
5.2	Methods of evaluating capital budgeting decisions by traditional and modern methods	4	CO5
5.3	Working capital management – concept, classification,	1	
5.4	Estimation of working capital requirements.	1	
6	Finance		
6.1	Functions and Objectives of Financial management	1	CO6
6.2	Sources of finance and financial institutions	3	1
6.3	Venture capital.	1	1
	Total	36 hrs	

Learning Resources

- M.C.Shukla, T.S.Grewal, "AdvancedAccounts-Volume-I,2010 Reprint, S. Chand & company Ltd., 2010.
- 2. Prasanna Chandra, "Financial Management-Theory and practice" seventh Reprint, Tata McGraw-Hill publishing company Limited, 2010.
- 3. P.S.BoopathiManickam "Financial and Management Accounting" PSG publications 2009.
- 4. Don R. Hansen and Maryanne M. Mowen "Cost Management: Accounting and Control, Fifth Edition" Thomson, 2006.
- 5. Michael C . Ehrhardt and Eugene F . Brigham, "Financial Management: Theory and Practice -thirteenth edition" South-Western cengage learning, 2011
- 6. Pandey, "Financial Management", Vikas Publishing House Pvt. Ltd., 2007
- 7. Paramasivan.C, Subramanian.T, "Financial management" New Age international Publishers, 2014.

- 8. https://nptel.ac.in/courses/110/106/110106135/: Decision making using financial accounting, Prof. G Arun Kumar, IIT Madras
- 9. https://nptel.ac.in/courses/110/101/110101131/: Financial Accounting, Dr. Varadraj Bapat, IIT Bombay.
- 10. https://nptel.ac.in/courses/110/107/110107127/: Management Accounting, Prof. Anil K. Sharma, IIT Roorkee.
- 11. https://www.youtube.com/watch?v=P9JIBbZas3w: Introduction to accounting, Dr.S.Vaidhyasubramanian, Adjunct professor, Sastra University.

Course Designers:

1.	Mr.B.Brucelee	bbmech@tce.edu
2.	Dr.R.Sivasankaran	rssmech@tce.edu
3.	Mr.S.Raikumar	srmech@tce.edu

18IT580	INFORMATION SECURITY LAB	Category	L	Т	Р	С
1011300	IN ORMATION OLOGRITT LAD	PC	0	0	2	1

Preamble

The laboratory course on Information security aims to provide hands on experience in using various crypto libraries for securing computer applications. Practical exposure on usage of various network security tools for analyzing security vulnerabilities and protection is provided.

Course Outcomes

On the successful completion of the course students will be able to

CO Number	Course Outcome Statement	Weightage in %
CO1	Utilize symmetric and public key cryptography to offer confidentiality in simple application development	21
CO2	Perform message and entity authentication using hashing and digital signatures	13
CO3	Use standard crypto libraries for crypt analysis	12
CO4	Configure and manage network defense tools like Firewalls and Intrusion Detection Systems	21
CO5	Identify software vulnerabilities such as SQL injection and provide solutions for prevention and detection	12
CO6	Analyze the network attacks and identify the malwares in the network	21

CO Ma	CO Mapping with CDIO Curriculum Framework												
CO	TCE	Lea	rning Doma	in Level	CDIO Curricular Components								
#	Proficiency	Cognitiv	Affective	Psychomoto	(X.Y.Z)								
	Scale	е		r									
CO1	TPS3	Apply	Value	Mechanism	1.2, 2.1.1, 2.1.2, 2.1.5, 2.3.1,								
					2.5.1, 3.1.1, 3.2.2, 3.2.3								
CO2	TPS3	Apply	Value	Mechanism	1.2, 2.1.1, 2.1.2, 2.1.5, 2.3.1,								
					2.5.1, 3.1.1, 3.2.2, 3.2.3								
CO3	TPS4	Analyze	Organiz	Complex	1.2, 2.1.1, 2.1.2, 2.1.5, 213,								
			е	Overt	2.4.4, 2.5.1, 3.1.1, 3.2.2, 3.2.3								
				Response									
CO4	TPS3	Apply	Value	Mechanism	1.2, 2.1.1, 2.2.3, 2.3.1, 2.4.1,								
					2.5.1, 2.5.2, 3.1.1, 3.1.2, 3.2.3,								
					4.1.1, 4.2.2, 4.5.5								
CO5	TPS4	Analyze	Organiz	Complex	1.2, 2.1.1, 2.1.2, 2.1.5, 2.3.1,								
			е	Overt	2.4.4, 2.5.1, 3.1.1, 3.2.2, 3.2.3								
				Response									
CO6	TPS4	Analyze	Organiz	Complex	1.2, 2.1.1, 2.1.2, 2.1.5, 2.3.1,								
			е	Overt	2.4.4, 2.5.1, 3.1.1, 3.2.2, 3.2.3								
				Response									

	Mapping with Programme Outcomes and Programme Specific OutcomesCosPOPOPOPOPOPOPOPOPOPOPOPOPOPOPO															
Г	Cos	PO	PO1	PO1	PO1	PSO	PSO	PSO3								
		1	2	3	4	5	6	7	8	9	0	1	2	1	2	
													4.1			

CO 1	S	М	L		М		М	L		М	М	М	L
CO 2	S	М	L		М		М	L		М	М	М	L
CO 3	S	S	М	L	М		М	L		М	S	М	L
CO 4	S	М	L		М		М	L		М	М	М	L
CO 5	S	S	М	L	М		М	L	L	М	S	М	L
CO 6	S	S	М	L	М		М	L	L	М	S	М	L

S- Strong; M-Medium; L-Low
Assessment Pattern: Cognitive Domain

Cognitive Levels	Model Examination	Terminal Examination
Remember		
Understand		
Apply	60	60
Analyse	40	40
Evaluate		
Create		

Assessment Pattern: Psychomotor

Assessment Fattern. Psycholic	JUI
Psychomotor Skill	Miniproject /Practical Component/Observation
Perception	
Set	
Guided Response	
Mechanism	50
Complex Overt Responses	50
Adaptation	
Origination	

List of Experiments/Activities with CO Mapping

	Liperinients/Activities with 60 mapping		
Exp No.	Торіс	No. of Lab Hours	COs
1	Implementation and Crypt analysis of Hill Cipher	2	CO1/ CO3
2	Develop a secure client server communication using symmetric key algorithms (Use Standard crypto Libraries)	2	CO1/C O3
3	Implement RSA cryptosystem with key management	2	CO1/ CO3
4	Verify integrity of client server communication using Hashing techniques	3	CO2
5	Perform Man in the middle attack in Diffie Hellman Key Exchange protocol	2	CO1
6	Perform password extraction, cracking and recovery from target system	1	CO4
7	Simulation of SQL Injection attack - Testing Web applications for SQL injection vulnerabilities, Scanning web servers, analyzing logs, Securing web application	3	CO5
8	Configuration of Firewalls in system environment / using OPNET or	1	CO4

	equivalent tool.		
9	Simulation of Virtual Private Network using OPNET or equivalent tool.	1	CO4
10	Security analysis of network traffic using Wireshark or equivalent tool.	1	CO4
11	Configure Intrusion Detection System tool for monitoring events in a host to detect malicious activities.	1	CO4
12	Creation, Detection and Prevention of Buffer overflow attack	1	CO6
13	Post attack analysis as Incidence Response	1	CO6
14	Study on detection and analyzes of Malwares	1	CO6
15	Study on software tool used to validate Internet Security Protocols and Applications (AVISPA or equivalent tools)	2	CO6
	Total Lab Hours	24	

Learning Resources

- Michael Gregg, "The Network Security Test Lab", Wiley Publication, 2015.
 Randall Boyle, Jeffery G.Proudfoot, "Applied Information Security", Second Edition, Pearson Publication, 2013.

Course Designers

C.Jeyamala jeyamala@tce.edu 1. 2. M.Thangavel mtit@tce.edu sujithait@tce.edu 3. S.Sujitha

18ES590	SYSTEM THINKING

Category	L	Т	Р	Credit
ES	1	-	1	2

Preamble

Systems thinking is the integrated paradigm for systems science and system approaches to practice. It is concerned with understanding or intervening in problem situations, based on the principles and concepts of the system model. It can help to provide a common language and an intellectual foundation and make practical system concepts, principles, patterns and tools accessible to systems engineering. System thinking considers the similarities between systems from different domains in terms of a set of common systems concepts, principles, and patterns. The scope of systems thinking is a starting point for dealing with real-world situations using a set of related systems concept. The system thinking is viewed as both a set of founding ideas for the development of systems theories and practices and also as a pervasive way of thinking need by those developing and applying them. This systems approach is a way of tackling real-world problems and making use of the concepts, principle, patterns of systems thinking to enable the systems to be engineered and used.

Prerequisite

Nil

Course Outcomes

On the successful completion of the course students will be able to

CO	Course Outcome Statement	Weightage
Number		in %
CO1	Explain the concepts of systems thinking, System engineering	10
	and Systems Life Cycle	
CO2	Identify system elements, interactions, boundary and	20
	environment for the given system descriptions	
CO3	Develop a functional architecture with appropriate primary	10
	function(s) and sub-functions of the identified system	
CO4	Develop a physical architecture with appropriate sub-systems	10
	and components of the identified system	
CO5	Prepare a system requirement specification review documents	20
	for the various stages of acquisition phase of the identified	
	system	
CO6	Develop a system model with logical and physical architecture	30
	using system modelling tool like SysML	

CO Mapping with CDIO Curriculum Framework

CC IVI	CO Mapping with Colo Curriculum Framework											
CO	TCE	Lea	rning Domain	Level	CDIO Curricular Components							
#	Proficiency	Cognitive	Affective	Psychomotor	(X.Y.Z)							
	Scale			,								
CO1	TPS2	Understand	Respond	-	1.1, 2.3.1, 2.3.2							
CO2	TPS3	Apply	Value	-	1.1, 2.1.1, 2.3.1,2.3.2, 2.3.3,							
					2.3.4, 2.4.4, 4.3.1,							
CO3	TPS3	Apply	Value	Mechanism	1.1, 2.1.1, 2.3.1,2.3.2, 2.3.3,							
					2.3.4, 2.4.4, 3.1.2, 3.2.3, 3.2.4,							
					3.2.5, 3.2.6, 4.3.1, 4.3.2, 4.3.3,							
					4.4.5, 4.5.1							
CO4	TPS3	Apply	Value	Mechanism	1.1, 2.1.1, 2.3.1,2.3.2, 2.3.3,							
					2.3.4, 2.4.4, 3.1.2, 3.2.3, 3.2.4,							
					3.2.5, 3.2.6, 4.3.1, 4.3.2, 4.3.3,							
					4.4.5, 4.5.1							
CO5	TPS3	Apply	Value	Mechanism	1.1, 2.1.1, 2.3.1,2.3.2, 2.3.3,							

					2.3.4, 2.4.4, 3.1.2, 3.2.3, 3.2.4, 3.2.5, 3.2.6, 4.3.1, 4.3.2, 4.3.3, 4.4.5, 4.5.1
CO6	TPS3	Apply	Value	Mechanism	1.1, 2.1.1, 2.3.1,2.3.2, 2.3.3, 2.3.4, 2.4.4, 3.1.2, 3.2.3, 3.2.4, 3.2.5, 3.2.6, 4.3.1, 4.3.2, 4.3.3, 4.4.5, 4.5.1

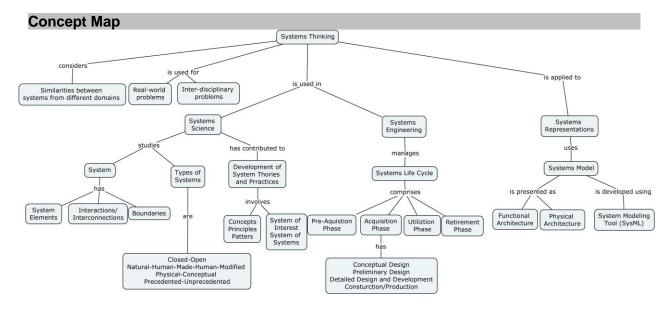
Mappin	g with	Progra	amme	Outcor	nes an	d Prog	gramm	e Spec	ific Ou	tcomes		
COs	PO1	PO2	PO3	PO4	PO5	PO6	PO7	PO8	PO9	PO10	PO11	PO12
CO1	М	L	-	-	-	-	-	-	-	-	-	-
CO2	S	М	L	1	1	L	L	L	L	L	-	М
CO3	S	М	L	1	ı	М	М	М	L	М	М	S
CO4	S	М	L	ı	ı	М	М	М	L	М	М	S
CO5	S	М	L	ı	ı	М	М	М	L	М	М	S
CO6	S	М	L	-	S	М	М	М	Ĺ	М	М	S

S- Strong; M-Medium; L-Low

Assessment Pattern: Cognitive Domain	
Cognitive Levels	Continuous Assessment Test -2
Remember	20
Understand	40
Apply	40
Analyse	-
Evaluate	-
Create	-

Phases	Deliverables	Marks	Course Outcomes
	Continuous Assessme	nt	
Continuous Assessment Test-2	Summative Assessment Report	10	CO1 and CO2
Review 1 – Functional & Physical Architecture and System Requirement Specification	Technical Report	25	CO3, CO4 and CO5
Review 2 – Systems Modeling	Technical Report	15	CO6
En	d-Semester Examination	on	
Demonstration	Virtual Prototype with simulation	60	CO1, CO2, CO3, CO4 CO5 and
Poster Presentation	Poster	40	CO6

- Reports are to be submitted at each review. The report and presentation will be evaluated based on Rubrics
- Demonstration of Virtual Prototype with simulation and Poster presentation will be evaluated by two faculty members nominated by their respective Head of the Department.



Syllabus

- **1.0 Systems Fundamentals:** System Definition, System Elements, Interactions, System Boundary, Types of Systems: Closed-Open, Natural-Human-Made-Human-Modified, Physical-Conceptual and Precedented-Unprecedented. Systems science Systems approaches. Systems Thinking: Concepts, principles and pattens. System of Interest Systems of System. Systems Engineering: Product, Service, Enterprise. System Life Cycle: Pre-acquisition phase, Acquisition Phase, Utilization Phase and Retirement Phase.
- **2.0 Acquisition Phase:** Conceptual Design: Business needs and requirements, Stakeholder needs and requirements, System Requirement Specification, Functional Base Line, System Requirement Review Functional Architecture. Preliminary Design: Configuration items, Allocated Baseline, Preliminary Design Review Physical Architecture. Detailed Design and Development: System Modeling, Product Base Line, Critical Design Review. Construction/Production: Formal Qualification Review, Acceptance Test and Evaluation.
- **3.0 Systems Modeling:** System Model Types of models System Modeling Concepts Modeling Standards. System Architecture: Logical Architecture Model Physical Architecture Model. Systems Life Cycle Process Model: Vee model.

Learning Resources

- A Guide to Guide to the Systems Engineering Body of Knowledge (SEBoK), version 2.2, INCOSE Systems Engineering Research Center and IEEE Computer Society, Released 31 October 2019 – https://www.sebokwiki.org/w/images/sebokwikifarm!w/8/8b/SEBoK_v2.1.pdf
- 2. Systems Engineering Handbook, A Guide for Systems Life Cycle Processes and Activities, 4th Edition, INCOSE-TP-2003-002-04, 2015.
- 3. R. Ian Faulconbridge, Michael Ryan, "Systems Engineering Practice", Argos Argos Press, 2014.
- 4. Jon Holt and Simon Perry, "SysML for systems engineering", The Institution of Engineering and Technology, London, United Kingdom, 2008.
- 5. Sanford Friedenthal, Alan Moore and Rick Steiner, "A Practical Guide To SysML: The Systems Modeling Language, Third edition, Morgan Kaufmann, an imprint of Elsevier, 2015
- Coursera course on Introduction to Systems Engineering R. Ian Faulconbridge, Michael Ryan of The University of New South Wales, Sydney.
- 7. NPTEL Course: Systems Engineering Theory and Practice IIT Kanpur Prof. Deepu Philip (Last offered in 2019) https://nptel.ac.in/courses/110/104/110104074/

Course Contents and Lecture Schedule

Module	Topic		f Hours	Course
No.		In-Class	Hands-on	Outcome
1.	1.0 Systems Fundamentals: System - Definition, System Elements, Interactions, System Boundary	1	-	CO1
1.1	Types of Systems: Closed-Open, Natural-Human-Made-Human-Modified, Physical-Conceptual and Precedented-Unprecedented.	1	2	CO1
1.2	Systems science - Systems approaches.	1	-	CO1
1.3	Systems Thinking: Concepts, principles and pattens.	1	-	CO1
1.4	System of Interest - Systems of System. Systems Engineering: Product, Service, Enterprise System Life Cycle: Pre-acquisition phase, Acquisition Phase, Utilization Phase and Retirement Phase.	2	2	CO2
2.	Acquisition Phase			
2.1	Conceptual Design: Business needs and requirements, Stakeholder needs and requirements, System Requirement Specification, Functional Base Line, System Requirement Review – Functional Architecture.	1	4	CO3
2.2	Preliminary Design: Configuration items, Allocated Baseline, Preliminary Design Review – Physical Architecture.	1	4	CO3
2.3	Detailed Design and Development: System Modeling, Product Base Line, Critical Design Review.	1	4	CO4
2.4	Construction/Production: Formal Qualification Review, Acceptance Test and Evaluation.	1	2	CO5
3.	Systems Modeling			
3.1	System Model - Types of models - System Modeling Concepts - Modeling Standards.	1	2	CO6
3.2	System Architecture: Logical Architecture Model – Physical Architecture Model.	1	6	CO6
3.3	Systems Life Cycle Process Model: Vee model.	1	2	CO6
	Total	14	28	

Course Designers:

Dr.S.J.Thiruvengadam
 Dr.S.Saravana Perumaal
 Dr.C.Jeyamala
 sjtece@tce.edu
 sspmech@tce.edu
 jeyamala@tce.edu

CURRICULUM AND DETAILED SYLLABI FOR

B.TECH. INFORMATION TECHNOLOGY DEGREE PROGRAMME SIXTH SEMESTER

FOR THE STUDENTS ADMITTED IN THE ACADEMIC YEAR 2018-19 ONWARDS

THIAGARAJAR COLLEGE OF ENGINEERING

(A GOVERNMENT AIDED ISO 9001:2008 CERTIFIED AUTONOMOUS INSTITUTION AFFILIATED TO ANNA UNIVERSITY)

MADURAI – 625 015, TAMILNADU

PHONE: 0452 – 2482240, 41 FAX: 0452 2483427 WEB: WWW.TCE.EDU

THIAGARAJAR COLLEGE OF ENGINEERING: MADURAI – 625 015 B.Tech. Information Technology Degree Programme

COURSES OF STUDY

(For the candidates admitted from 2018-19 onwards)

SIXTH SEMESTER

Course Code	Name of the Course	Category		. of leek	Hours	credits
			L	Т	Р	
THEORY						
18IT610	Cloud Computing	PC	3	-	-	3
18YYEX0	Engineering Science Elective	ES	3	-	-	3
18ITPX0	Programme Elective	PE	3	-	-	3
18XXGX0	Open Elective	FE/GE	3	-	-	3
THEORY CUM	I PRACTICAL					
18IT630	Programming for Internet of	ES	2	-	2	3
	Things					
18IT660	Mobile Application Development	PC	2	-	2	3
PRACTICAL						
18IT670	Cloud Computing Lab.	PC	-	-	2	1
18ES690	Engineering Design Project	Project	-	-	6	3
Total		•	10	6 -	12	22

BS : Basic Science

HSS: Humanities and Social Science

ES : Engineering Science

PC : Program Core
PE : Program Elective
GE : General Elective
AC :Audit Course

L : Lecture
T : Tutorial
P : Practical

Note

- 1 Hour Lecture is equivalent to 1 credit
- 2 Hours Tutorial is equivalent to 1 credit
- 2 Hours Practical is equivalent to 1 credit

THIAGARAJAR COLLEGE OF ENGINEERING: MADURAI – 625 015 B.Tech. Information Technology Degree Programme

Scheme of Examinations

(For the candidates admitted from 2018-19 onwards)

SIXTH SEMESTER

S.No.	Course Code	Name of the Course	Durati on of		Marks		Minimum for Pa	
	Odde		Termi nal Exam. in Hrs.	Contin uous Asses sment	Termin al Exam **	Max. Mark s	Terminal Exam	Total
THEOR	Y			l				
1	18IT610	Cloud Computing	3	50	50	100	25	50
2	18IT620	Data Analytics	3	50	50	100	25	50
3	18ITPX0	Programme Elective	3	50	50	100	25	50
4	18XXGX0	Open Elective	3	50	50	100	25	50
THEOR	Y CUM PRA	CTICAL						
5	18IT630	Programming for Internet of	f 3	50	50	100	25	50
6	18IT660	Mobile Application	3	50	50	100	25	50
PRACT	ICAL							
7	18IT670	Cloud Computing Lab.	3	50	50	100	25	50
8	18ES690	Engineering Design Project	-	50	50	100	25	50

^{*} CA evaluation pattern will differ from course to course and for different tests. This will have to be declared in advance to students. The department will put a process in place to ensure that the actual test paper follow the declared pattern.

^{**} Terminal Examination will be conducted for maximum marks of 100 and subsequently be reduced to 50 marks for the award of terminal examination marks

18IT610	CLOUD COMPUTING	Category	L	Т	Р	Credit
		PC	3	0	0	3

Preamble

Cloud computing paradigm covers a range of distributed computing, hosting and access solutions, including service-based computing. The objective of the course is to provide comprehensive view of cloud computing concepts, technologies, architecture, security breaches, corrective measures, deploying applications and researching state-of-the-art in Cloud Computing fundamental issues, technologies, applications and deployments

Prerequisite

NIL

Course Outcomes

On the successful completion of the course students will be able to

CO Number	Course Outcome Statement	Weightage*** in %
CO1	Explain the key technologies, strengths, limitations and applications of cloud computing	11
CO2	Apply suitable virtualization concept for the given scenario	17
CO3	Categorize the cloud service types, architecture, contract negotiations needed for cloud service delivery and cloud software development	25
CO4	Identify the necessity, appropriate cloud architecture/model for deploying an application in a cloud environment based on the given requirements	22
CO5	Develop a cloud application with a user interface and diagnose the suitable data components	17
CO6	Outline the emerging technologies in cloud computing platforms	8

^{***} Weightage depends on Bloom's Level, number of contact hours,

CO Mapping with CDIO Curriculum Framework

CO	TCE	Lear	ning Domai	n Level	CDIO Curricular Components
#	Proficiency	Cognitive	Affective Psychomoto		(X.Y.Z)
	Scale			-	
CO1	TPS2	Understand	Respond	Guided	1.2, 2.3.1, 2.4.6
				Response	
CO2	TPS2	Apply	Value	Mechanism	1.2, 2.3.1, 2.3.2, 2.3.4
CO3	TPS4	Analyze	Organize	Complex	1.2, 2.4.5, 2.4.6, 3.2.1 -3.2.6,
				Overt	4.3.1, 4.3.2
				Response	
CO4	TPS3	Apply	Value	Mechanism	1.2, 2.4.5, 2.4.6, 2.5.1, 3.1.1,
					3.2.1 – 3.2.6, 4.5.3, 4.5.5
CO5	TPS3	Apply	Value	Mechanism	1.2, 2.4.5, 2.4.6, 2.5.1, 3.1.1,
					3.2.1 – 3.2.6, 4.5.3, 4.5.5
CO6	TPS2	Understand	Respond	Guided	1.2, 2.3.1, 2.4.6
				Response	

Ma	oping w	∕ith Pr	ogran	nme (Dutco	mes a	nd Pr	ogram	me Sp	pecific	C Outo	comes	;	
Co	s PO	PO	РО	PO	РО	РО	РО	PO8	PO	РО	PO	PO	PSO1	PS

Cos	PO	PO8	PO	PO	PO	PO	PSO1	PSO	PSO						
	1	2	3	4	5	6	7		9	10	11	12		2	3
CO1	М	L											L		
CO2	S	М	L		S	L			S	S			М	М	L
CO3	S	S	М	L					S	S		М	М		М
CO4	S	М	L			L			S	S	L	М	М	L	S
CO5	S	М	L		S	М	L	L	S	S	М	S	M	S	S
CO6	М	L											L		

S- Strong; M-Medium; L-Low

Evaluate Create

CO4 and CO5 partially evaluated through assignments/min projects

Cognitive	Cont	nuous As Tests	sessment		Termin		
Levels	1	2	3	1	2	3	al Examin ation
Remember	10	10	10				10
Understand	30	30	20				20
Apply	40	60	60	50	50	100	60
Analyse	20		10	50	50		10

Assessment Pattern: Psychomotor								
Psychomotor Skill	Miniproject /Assignment/Practical Component							
Perception								
Set								
Guided Response								
Mechanism	80							
Complex Overt Responses	20							
Adaptation								
Origination								

Sample Questions for Course Outcome Assessment**

** (2 to 3 at the cognitive level of course outcome)

Course Outcome 1(CO1):

- 1. Define Cloud computing and explain essential characteristics of cloud computing.
- 2. What is self service provisioning?
- 3. Discuss the benefits of cloud computing with respect to conventional computing.

Course Outcome 2(CO2):

- 1. Explain some of the common pitfalls that come with virtualization.
- 2. Show the difference between process virtual machines, host VMMs and native VMMs.

3. Contrast the virtual machine as perceived by a traditional operating system processes and a system VM.

Course Outcome 3(CO3):

- 1. Explain the services provided by the Amazon infrastructure cloud from a user perspective.
- 2. What is cloud computing? Enlist and explain three service models, and four deployment models of cloud computing.
- 3. How to deploy a web application in a Google App Engine? Explain

Course Outcome 4 (CO4):

- 1. Identify when to use cloud application and explain how architecture affects the performance
- 2. Compare the differences between an internal application and a cloud application.
- 3. Propose several samples of risk/benefit assessments when selecting applications

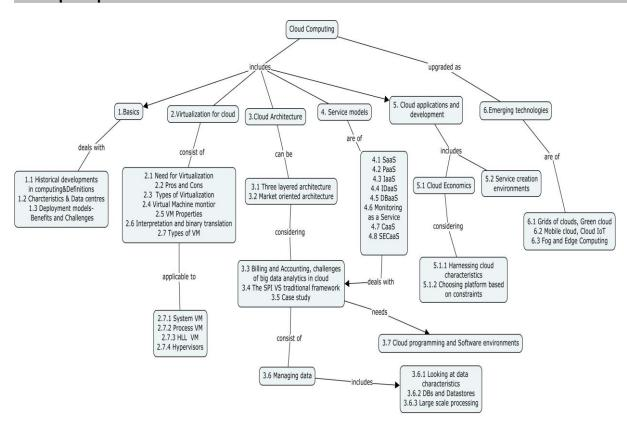
Course Outcome 5 (CO5):

- 1. Deploy cloud application with user interface that to be used on a smart phone
- 2. Adapt suitable data component for E-Governance applications
- 3. Design an interface for rural development system using suitable cloud platform

Course Outcome 6(CO6):

- 1. Compare the difference between fog and edge computing
- 2. Outline the benefits of cloud in IoT applications
- 3. Explain the key characteristics of mobile cloud computing
- 4. Infer the role of using green cloud in IT services

Concept Map



Syllabus

Basics of Cloud: Historical developments in computing- Definition of Cloud Computing, Essential Characteristics- Data centres-Cloud deployment models-benefits and challenges

Virtualization for cloud

Need for Virtualization, Pros and cons of Virtualization, Types of Virtualization, Virtual Machine monitor, Virtual machine properties, Interpretation and binary translation, Types of VM: System VM, Process VM, , HLL VM, Hypervisors : Xen, KVM, VMWare, Virtual Box, Hyper-V.

Cloud architecture

Three layer cloud architecture-market oriented cloud architecture ,SLA-billing and Accounting, challenges of big data analytics in cloud-The SPI Framework vs. the Traditional IT Model-Case study: Openstack, Nimbus, Microsoft Azure-Managing Data: Looking at Data, Scalability & Cloud Services-Database & Data Stores in Cloud-Large Scale Data Processing- cloud programming and software environments- Hadoop, GFS, Spark, map reduce, Big Table, Hbase, Libvirt ,openVswitch-.

Service Models

SaaS – Multi-tenant, OpenSaaS, SOA. PaaS – IT Evolution, Benefits, Disadvantages. IaaS – Improving performance, System and storage redundancy, Cloud based NAS devices, Advantages, Server types. IDaaS – Single Sign-on, OpenID. Database as a Service, Monitoring as a Service, Communication as services- Security as a Service (SECaaS)-ISO/IEC Standards

Cloud applications and development

Cloud Economics-Harnessing cloud characteristics in application design- Cloud Economics of choosing a Cloud platform for an organization, based on application requirements, economic constraints and business needs-Service creation environments to develop cloud based application-Case study: Meghdoot, Amazon, Azure, Google App, Docker, IBM, Sales force.

Emerging technologies

Grid of Clouds, Green Cloud- Mobile cloud Computing, Cloud in IoT applications, Fog and Edge computing

Learning Resources

- John Rittinghouse& James Ransome, "Cloud Computing, Implementation, Management and Strategy", CRC Press, 2010.
- Cloud Computing Principles and Paradigms, RajkumarBuyya,JamesBroberg, AndrzejGoscinski, Wiley Publishers,2011
- Cloud Security and Privacy: An Enterprise Perspective on Risks and Compliance, Tim Mather, SubraKumaraswamy, ShahedLatif, O'Reill, 2010.
- RajkumarBuyya, Christian Vecchiola, S.ThamaraiSelvi, "Mastering cloud computing", Morgan Kaufman. 2013.
- Dr. Kris Jamsa, "Cloud Computing: SaaS, PaaS, IaaS, Virtualization, Business Models, Mobile, Security and More", Jones and Bartlett learning, First edition, 2013.
- ArshdeepBahga, Vijay Madisetti, "Cloud Computing: A Hands-On Approach", CreateSpace Independent Publishing Platform, 1st edition, 2013.
- Massimo Cafaro (Editor), Giovanni Aloisio (Editor), "Grids, Clouds and Virtualization"
 Springer; edition, 2011.
- GautamShroff, "Enterprise Cloud Computing Technology Architecture Applications", Cambridge University Press; 1 edition, 2010.
- Barrie Sosinsky, "Cloud Computing Bible" John Wiley & Sons, 2010
- Cloud Security Alliance, "Security Guidance for Critical Areas of Focus in Cloud Computing" 2011

- Cloud Security Alliance, "Top Threats to Cloud Computing", 2013.
- http://nptel.ac.in/courses/106105167/

Module	Topic	No. of	Course
No.	Topio	Hours	Outcome
1.	Basics of Cloud	110010	Galoonio
1.1	Historical developments in Computing, Definition of Cloud	1	CO1
	Computing		
1.2	Essential Characteristics, Data centres	1	
1.3	Deployment models -Benefits, Challenges	2	
2.	Virtualization for cloud		CO2
2.1	Need for Virtualization	1	
2.2	Pros and cons of Virtualization	•	
2.3	Types of Virtualization	1	
2.4	Virtual Machine monitor		
2.5	Virtual machine properties	2	
2.6	Interpretation and binary translation	_	
2.7	Types of VM		
2.7.1	System VM	1	
2.7.2	Process VM	•	
2.7.3	HLL VM		
2.7.4	Hypervisors :Xen, KVM , VMWare, Virtual Box, Hyper-V.	1	
3.	Cloud architecture	•	
3.1	Three layer cloud architecture	2	CO4
3.2	Market oriented cloud architecture, SLA	_	00.
3.3	Billing and Accounting, Challenges of big data analytics	1	
0.0	in cloud	•	
3.4	The SPI Framework vs. the Traditional IT Model	2	
3.5	Case study : Eucalyptus, Nimbus, Microsoft Azure	_	
3.6	Managing Data		
3.6.1	Looking at Data, Scalability & Cloud Services	1	
3.6.2	Database & Data Stores in Cloud	1	
3.6.3	Large Scale Data Processing	1	
3.7	Cloud programming and software environments	-	
4.	Service models		CO3
4.1	SaaS - Multitenant, OpenSaaS, SOA	1	
4.2	PaaS – IT Evolution, Benefits, Disadvantages	2	
4.3	laaS - Improving performance, System and storage	2	
	redundancy, Cloud based NAS devices, Advantages,		
	Server types		
4.4	IDaaS – Single Sign-on, OpenID.	1	
4.5	Database as a Service	1	
4.6	Monitoring as a Service	1	
4.7	Communication as services	1	
4.8	SECaaS-ISO/IEC Standards		
5.	Cloud applications and development		CO5
5.1	Cloud Economics	2	
5.1.1	Harnessing cloud characteristics in application design		
5.1.2	Cloud Economics of choosing a Cloud platform for an	2	
	organization, based on application requirements,		
	economic constraints and business needs		
5.2	Service creation environments to develop cloud based	2	
	applications—Meghdoot, Amazon, Azure, Google App,		

	Docker, IBM, Sales force		
6.	Emerging technologies		CO6
6.1	Grid of Clouds, Green Cloud	1	
6.2	Mobile cloud Computing, Cloud in IoT	1	
6.3	Fog and Edge computing	1	
	Total Lectures	36	

Course Designers:

1. Dr.S.Padmavathi spmcse@tce.edu

CURRICULUM AND DETAILED SYLLABI FOR

B.Tech. INFORMATION TECHNOLOGY DEGREE PROGRAMME

ENGINEERING SCIENCE ELECTIVE

FOR THE STUDENTS ADMITTED IN THE ACADEMIC YEAR 2018-19 ONWARDS

THIAGARAJAR COLLEGE OF ENGINEERING

(A Government Aided ISO 9001:2008 certified Autonomous Institution affiliated to Anna University)

MADURAI – 625 015, TAMILNADU

Phone: 0452 – 2482240, 41 Fax: 0452 2483427 Web: <u>www.tce.edu</u>

THIAGARAJAR COLLEGE OF ENGINEERING: MADURAI – 625 015 B.Tech. Information Technology Degree Programme

List of Engineering Science Electives

(For the candidates admitted from 2018-19 onwards)

COURSE CODE	COURSE NAME
18ITEAO	DATA ANALYTICS

Note:

- 1 Hour Lecture is equivalent to 1 credit
- 2 Hours Tutorial is equivalent to 1 credit
- 2 Hours Practical is equivalent to 1 credit



18ITEA0	DATA ANALYTICS	Category	L	Т	Р	Credit
		ES	3	0	0	3

Preamble

This course provides an in-depth knowledge on managing, handling and analysing structured or unstructured data. The course focuses on concepts, methods, principles, techniques, tools applicable to any technology environment and establishes a baseline that can be enhanced by practice and additional real-world experience.

Prerequisite

Nil

Course Outcomes

On the successful completion of the course students will be able to

CO	Course Outcome Statement	Weightage***
Number		in %
CO1	Explain the analytic process model and perform suitable statistical test for the processed data.	20
CO2	Implement statistical modelling and make inferences for real time applications.	20
CO3	Apply predictive modelling using regression analysis, ensemble methods and descriptive modelling using sequence rules, segmentation for any given data.	15
CO4	Examine the type of unstructured data, content analysis, frequency analysis with lexical relations and sentiment analysis.	15
CO5	Illustrate the use of survival analytics models, measurements and its evaluation to real time applications.	10
CO6	Demonstrate big data analytics platform such as Hadoop, No SQL with a key understanding on quality, standards and ethical guidelines.	10
CO7	Develop simple applications using big data analytic platform, data modelling methods and data analytic tools.	10

CO Mapping with CDIO Curriculum Framework

СО	TCE	Lea	rning Domain L	_evel	CDIO Curricular
#	Proficiency	Cognitive	Affective	Psychomotor	Components
	Scale				(X.Y.Z)
CO1	TPS2	Understand	Respond	Guided	1.3
				Response	
CO2	TPS3	Apply	Value	Mechanism	1.3,2.1.2,2.1.3
CO3	TPS3	Apply	Value	Mechanism	1.3, 2.1.2,
CO4	TPS4	Analyse	Organise	Complex	1.3,2.2.3,2.2.4
				Overt	
				Responses	
CO5	TPS3	Apply	Value	Mechanism	1.3, 2.1.2,2.1.3
CO6	TPS2	Understand	Respond	Guided	1.3,2.2.3
				Response	
CO7	TPS6	Apply	Value	Mechanism	1.3, 2.1.2,2.2.3, 2.2.4,3.1.2,
					4.1, 4.2, 4.5

Mapping with Programme Outcomes and Programme Specific Outcomes

Cos	PO1	PO2	PO3	PO4	PO5	PO6	PO7	PO8	PO9	PO10	PO11	PO12	PSO1	PSO2	PSO3
CO1	M	L											L		
CO2	S	М	L		S	М		M				М	М	S	L
CO3	S	М	L		S	M		M				М	М	S	L
CO4	S	S	M	L	S	S		M	М			М	М	S	L
CO5	S	М	L		L	L		L				М	М	L	L
CO6	М	L			L	M		L				L	L	М	
CO7	S	М	L		S	S		S	S	S		S	М	S	М

S- Strong; M-Medium; L-Low

AssessmentPattern: Cognitive Domain

ASSESSMEN	Contin	Terminal					
Cognitive Levels	1	2	3	Ass 1	ssignment Mini Project		Examination
Remember	20	20	10	-	-	-	10
Understand	20	20	20	-	-	-	30
Apply	60	50	60	100	50	50	50
Analyse	-	10	10	-	50	50	10
Evaluate	-	-	-	-	-	-	-
Create	-	-	-	-	-		-

AssessmentPattern: Psychomotor

Assessmenti attern. i sycholilotor	
Psychomotor Skill	Mini project/Assignment/Practical Component
Perception	-
Set	20
Guided Response	20
Mechanism	60
Complex Overt Responses	-
Adaptation	-
Origination	

Sample Questions for Course Outcome Assessment** Course Outcome1 (CO1):

- 1. Explain Analytics Process Model with suitable examples.
- 2. Describe about analytical model requirements.
- 3. Prepare about the methods of scaling a variable and clearly justify with your reasons why scaling is important and Infer the concepts related to coarse classification. Give an example.

Course Outcome2 (CO2):

1. Two samples are drawn from two normal populations. compute whether the two samples have same variance at 5% level.

I	60	65	71	74	76	82	85	87	-	-
II	64	66	67	85	78	88	86	85	63	91

- Organize null and alternate hypothesis and compute the degrees of freedom.
- Solve for F Test-Statistic
- Use the following critical value of F at 0.05 for various degrees of freedom.

2. Lin Xiang, a young banker, has moved from Saskatoon, Saskatchewan, to Winnipeg, Manitoba, where she has recently been promoted and made the manager of City Bank, a newly established bank in Winnipeg with branches across the Prairies. After a few weeks, she has discovered that maintaining the correct number of tellers seems to be more difficult than it was when she was a branch assistant manager in Saskatoon. Some days, the lines are very long, but on other days, the tellers seem to have little to do. She wonders if the number of customers at her new branch is simply more variable than the number of customers at the branch where she used to work. Because tellers work for a whole day or half a day (morning or afternoon), she collects the following data on the number of transactions in a half day from her branch and the branch where she used to work:

Winnipeg branch: 156, 278, 134, 202, 236, 198, 187, 199, 143, 165, 223

Saskatoon branch: 345, 332, 309, 367, 388, 312, 355, 363, 381

Consider the scenario, Perform F-Test statistic and also test whether the two Winnipeg and Saskatoon attributes have same variance.

3. For the above given scenario, organize null and alternate hypothesis and compute the degrees of freedom.

Course Outcome 3 (CO3):

Consider the assumptions of linearity for a curvature using various plots.

- Scatter plot of residuals versus the fitted values
- Scatter plot for residuals versus each predictor

The plot for residuals versus the predictor suggests that there is a non-linear relationship.

- 1. Identify the type of regression analysis model that suits best for the above problem
- 2. Differentiate Hierarchical and non-hierarchical segmentation models with an illustrative example.
- 3. Elaborate the algorithmic steps of the regression model.
- 4. Consider there are about 1000 tuples of record with binary class labels. Out of 1000 data tuples 580 belongs to class A and 420 data tuples belongs to class B. The data records have been trained and tested over Neural Network algorithm. The confusion matrix shows that out of 1000 tuples of records only 620 records has been correctly classified by the classifier which then corresponds 341 of class A and 279 of class B.

Calculate the following:

- Classification Accuracy
- Error Rate
- Sensitivity
- Specificity
- Precision

Course Outcome 4 (CO4):

- 1. Consider a set of unstructured textual data given for analysis. Summarize the sub tasks and components in which a text analysis process must contain. Make use of tagging and annotation for the textual data analysis process.
- 2. Consider the logical view of a document from a full text to a set of index terms and compute the following for text processing:
 - (a) Parts of speech tagging
 - (b) Tokenization
 - (c) Stemming
- 3. Produce the pseudo code for computing tokenization, stemming using any text processing language for the below.

I love this movie! It's sweet, but with satirical humor. The dialogue is great and the adventure scenes are fun... It manages to be whimsical and romantic while laughing at the conventions of the fairy tale genre. I would recommend it to just about anyone. I've seen it several times, and I'm always happy to see it again whenever I have a friend who hasn't seen it yet!

Course Outcome 5 (CO5):

1. Consider 200 subjects of certain types were tracked over a period of time to determine how many survived for one year, two years, and so forth. If all the subjects remained accessible throughout the entire length of the study, the estimation of survival probabilities for subjects would be easy. Calculate the Kaplan Meier Survival probability estimate for the data provided and find the total number of subjects at risk during the end of sixth year.

Time period	At Risk	Become Unavailable (censored)	Died	Survived
Year 1	200	6	10	?
Year 2	?	6	20	?
Year 3	?	6	30	?
Year 4	?	6	40	?
Year 5	?	6	50	?
Year 6	?	6	60	?

2. Apply the following data for non-parametric maximum likelihood estimator for the variable S(t). Incorporate the concepts of censoring and no censoring with respect to the total number of individuals d_i , for an event to occur.

Suppose there are 10 customers of a certain type who were tracked over a a period of time to determine how many have churned, censored and at risk $t(n_t)$. out of 10 customers at the beginning of the study, the following conditions holds with respect to the time of the event S(t):

Time	Customers at risk $t(n_t)$	Customers churned $t(d_t)$	Customers censored at t
0	10	0	0
3	?	1	1
6	?	1	0
9	?	0	1
12	?	3	0
15	?	1	1
18	?	0	1

- (i) Derive the KM estimator for S(t).
- (ii) Find the total number of customers who are at risk at the end of the time period, say
- 3. Relate the concept of product limit estimator for s(t) with censoring for churn prediction with 10 individuals and compute the following for the data provided:
 - (i) Examine when the customers churn.
 - (ii) Interpret the data when customers make next purchase.
 - (iii) Solve for s(t) when customers are in default state.

Customer	Time of churn	Churn or censored
C1	6	Churn
C2	3	Censored
C3	12	Churn
C4	15	Censored
C5	18	Censored
C6	12	Churn

C7	3	Churn
C8	12	Churn
C9	9	Censored
C10	15	Churn

Course Outcome 6 (CO6):

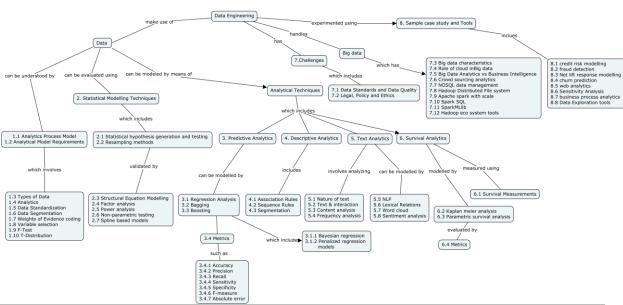
- 1. Describe data replication for HDFS with replica selection and placement.
- 2. Illustrate the working paradigm of map reduce programming for a simple word count program. Clearly state the map, shuffle and reduce phase with an example.
- 3. Illustrate the concept of anatomy of map reduce with the code determining the execution of map and reduce jobs separately. Mention the steps corresponding to each map phase during execution. The execution workflow must contain the following:
 - What does the user gives?
 - How many map and reduce task?
 - How to launch map task?
 - Mention the flow of execution timeline.

Course Outcome 7 (CO7):

CO7 would be evaluated through Mini-project implementation using tools and case study presentation that may include but not limited to the following topics:

- 1. Credit risk Prediction
- 2. Fraud detection
- 3. Churn prediction

Concept Map



Syllabus

Data Analytics - Analytics Process Model - Analytical Model Requirements - Types of Data - Analytics - Standardizing and categorizing - Data Segmentation - weights of evidence coding – variable selection - F-Test –T-Distribution.

Statistical modelling – Statistical hypothesis generation and testing - Resampling methods - Structural Equation Modelling - Factor analysis - Power analysis - Non-parametric testing

- Spline based models.

Predictive Analytics – Target definition – Regression Analysis –Bayesian regression – Penalized regression models – Improvisation methods- Evaluating Predictive Models

Descriptive Analytics – Association Rules – Sequence rules – segmentation.

Text Analytics –Nature of text – text & interaction – content analysis – frequency analysis – NLP - lexical relations and topics – word cloud – sentiment analysis.

Survival Analytics – survival analysis measurements – Kaplan meier analysis – parametric survival analysis – evaluating survival analysis models.

Data Engineering and its challenges: Data Standards and Data Quality - Legal, Policy and Ethics. Big data characteristics – Role of cloud inBig data – Big Data Analytics vs Business Intelligence -crowd sourcing analytics – NOSQL data management – Hadoop Distributed File system – Apache spark with scala - Spark SQL – SparkMLlib - Hadoop eco system tools.

Case Study and Tools: Credit risk modelling – Fraud detection – Net lift response modelling – churn prediction – web analytics – Sensitivity Analysis - business process analytics-Data exploration Tools: Hadoop and its platforms -R tool-Rapid miner-Mongo DB-POS taggers.

Learning Resources

1.Bart Baesens, "Analytics in a Big Data World", The Essential Guide to Data Science and its Applications, Wiley, First edition,

2014.

- 2. Kevin P. Murphy, "Machine Learning: A Probabilistic Perspective", Massachusetts Institute of Technology, 2012.
- 3. Trevor Hastie and Robert Tibshirani and Friedman, "The Elements of Statistical Learning: Data Mining, Inference, and

Prediction, Second Edition", Secon edition, Springer, 2017.

4. Michael Minelli, Michelle Chambers, and Ambiga Dhiraj, "Big Data, Big Analytics: Emerging Business Intelligence and Analytic

Trends for Today's Businesses", Wiley, 2013.

5. Tom White, "Hadoop: The Definitive Guide", Third Edition, O'Reilley, 2012. Eric Sammer, "Hadoop Operations", O'Reilley,

2012.

6. Thomas H. Davenport, Jeanne G. Harris, "Competing on Analytics: The New Science of Winning", Harvard Business Review

Press ,First edition,2007

- 7. Paul C. Zikopoulos, Chris Eaton, "Understanding Big Data", McGraw-Hill, 2012 (eBook from IBM).
- 8. https://www.edx.org/learn/data-analysis
- 9. https://www.coursera.org/browse/data-science/data-analysis
- 10.https://www.udemy.com/courses/business/data-and-analytics/
- 11.https://online-learning.harvard.edu/subject/data-analysis

Course Contents and Lecture Schedule

Module	Topic	No. of	Course
No.		Hours	Outcome
1.	Data Analytics		
1.1	Analytics Process Model		
1.2	Analytical Model Requirements	1	CO1
1.3	Types of Data	1	COI
1.4	Analytics		

1.5	Standardizing and categorizing	1	
1.6	Data Segmentation		
1.7	weights of evidence coding		1
1.8	variable selection	1	
1.9	F-Test	1	1
1.10	T-Distribution.	1	1
2.	Statistical modelling		
2.1	Statistical hypothesis generation and testing	1	
2.1	Resampling methods	1	-
2.3	Structural Equation Modelling	<u></u>	-
2.4	Factor analysis	1	CO2
2.5	Power analysis	'	COZ
2.6		1	1
2.6	Non-parametric testing	<u> </u>	_
	Spline based models	<u>'</u>	
3.	Predictive Analytics	4	
3.1	Target definition	1	-
3.2	Regression Analysis – Bayesian regression,	1	
0.0	Penalized regression analysis.	4	-
3.3	Improvisation Methods	1	CO3
3.4	Evaluating Predictive Models	11	_
4.	Descriptive Analytics		-
4.1	Association rules	1	1
4.2	Sequence rules	1	
4.3	Segmentation		
4.	Text Analytics		_
4.1	Nature of text	1	
4.2	Text & interaction		004
4.3	Content analysis		CO4
4.4	Frequency analysis	1	
4.5	NLP		_
4.6	Lexical relations	1	
4.7	Word cloud		_
4.8	Sentiment analysis	0.5	
5.	Survival Analytics		
5.1	Survival analysis measurements	1	
5.2	Kaplan meier analysis	1	
5.3	Parametric survival analysis	1	CO5
5.4	Evaluating survival analysis models.	0.5	
6	Data Engineering and its challenges		
6.1	Data Standards and Data Quality	1	
6.2	Legal, Policy and Ethics]
6.3	Big data characteristics	1	225
6.4	Role of cloud in Big data		CO6
6.5	Big Data Analytics vs Business Intelligence	1	
6.6	Crowd sourcing analytics		
6.7	NOSQL data management	1	
6.8	Hadoop Distributed File system]
6.9	Apache spark with scala	1	
6.10	Spark SQL		
6.11	SparkMLlib		
6.12	Hadoop eco system tools.	1	<u> </u>
7	Case Study and Tools:		
7.1	Credit risk modelling	3	

7.2	Fraud detection		
7.3	Net lift response modelling		
7.4	churn prediction		
7.5	web analytics		CO7
7.6	Sensitivity Analysis		
7.7	business process analytics		
7.8	Data Exploration Tools: Hadoop and its platforms –R	2	
	tool-Rapid miner-Mongo DB-POS taggers.		
	Total no. of contact hrs.	36	

Course Designers:

A.Sheik Abdullah asait@tce.edu
 S.Pudumalar spmit@tce.edu

18IT630	PROGRAMMING FOR INTERNET OF	Category	L	Т	Р	Credit
	THINGS	ES	2	0	2	3

Preamble

This course aims at providing basic knowledge and skills to engage in innovative design anddevelopment of IoT solutions. The IoT encompasses broader spectrum of technologies, It is not only to identify the things, rather than they participate in computations, connections and also sense the environment to react with the real world. It also aims at giving the students a view, connect and actuate the sensor through powerful interfaces and programs.

Prerequisite

- 14IT430 Computer Networks
- Any Programming Language

Course Outcomes

On the successful completion of the course students will be able to

CO	Course Outcome Statement	Weightage***
Number		in %
CO1	Examine the evolution of IoT, its architecture and their protocols.	10%
CO2	Identify the domain-specific building blocks of IoT enabling technologies and characteristics and similarities.	10%
CO3	Exemplify IoT design methodology and System management.	20%
CO4	Apply logical design using pragmatic techniques for designing an IoT System	20%
CO5	Recommend cloud offerings and data analytics on IoT using case studies	20%
CO6	Build state of the art IoT architecture to solve the real world constraints.	20%

^{***} Weightage depends on Bloom's Level, number of contact hours,

CO Mapping with CDIO Curriculum Framework

CO	TCE	Lea	arning Domain I	_evel	CDIO Curricular
#	Proficiency	Cognitive	Affective	Psychomotor	Components
	Scale				(X.Y.Z)
CO1	TPS2	Understand	Respond	Guided	1.2
		Onderstand		Response	
CO2	TPS2	Understand	Respond	Guided	1.2
		Understand		Response	
CO3	TPS3	Apply	Value	Mechanism	1.2, 2.1.1,2.1.2,2.1.5
CO4	TPS3	Apply	Value	Mechanism	1.2,2.1.1,2.1.2,2.1.5
CO5	TPS4	Analyse	Organise	Complex	1.2, 2.4, 2.5, 3.1.1, 3.1.2,
				Overt	3.2, 4.1.1, 4.2.1, 4.3.1,
				Responses	4.3.2, 4.4.1 – 4.4.3, 4.5.1,
					4.5.3, 4.5.5
CO6	TPS5	Create	Characterize	Origination	1.2, 2.4, 2.5, 3.1.1, 3.1.2,
					3.2, 4.1.1, 4.2.1, 4.3.1,
					4.3.2, 4.4.1 – 4.4.3, 4.5.1,
					4.5.3, 4.5.5

Mapping with Programme Outcomes and Programme Specific Outcomes

Cos	PO1	PO2	PO3	PO4	PO5	PO6	PO7	PO8	PO9	PO10	PO11	PO12	PSO1	PSO2	PSO3
CO1	М	L											L		
CO2	М	L											L		
CO3	S	М	М	М	S								М	S	
CO4	S	М	М	М	S								М	S	
CO5	S	S	М	L	М	S	S	S	S	S	S	S	М	L	М
CO6	S	S	S	S	S	S	S	S	S	S	S	S	S	S	S

S- Strong; M-Medium; L-Low

AssessmentPattern: Cognitive Domain								
Cognitive		ontinu essme	ious nt Tests		Assignme	Terminal		
Levels	1	2	3	1	2	3	Examinati on	
Remember	20	20	0	-	-	-	20	
Understand	30	30	20	-	20	-	30	
Apply	50	50	80	100	50	50	50	
Analyse	0	0	0	-	-	25	-	
Evaluate	0	0	0	-	-	-	-	
Create	0	0	0	-	10	25	-	

 Psychomotor Skill
 Miniproject/Assignment/Practical Component

 Perception

 Set

 Guided Response
 40

 Mechanism
 40

 Complex Overt Responses
 10

 Adaptation

 Origination
 10

Course Level Assessment Questions CO5 & CO6 are assessed through Mini -Project. **Mini Project Details**

- Team formation (Team size: 3)
- Problem identification on various IT, societal, business and environmental needs
- Identify the appropriate components needed to build the microcontroller board.
- Assemble the components and program the board.
- Test the board with sample input.

Course Level Assessment Questions

Course Outcome 1 (CO1):

- 1. Discuss the Evolution of IoT.
- 2. Label the architecture of IoT with a neat diagram
- 3. List the some of the protocols involved in IoT.
- 1. Describe web view 3.0

Course Outcome 2 (CO2):

- 1. Use Appropriate sensors to code for Motion Detection
- 2. Experiment various sensors and Actuators
- 3. Illustrate the usage of Drones for any specific problem
- 4. Demonstrate the Anatomy of Sensors and Actuators

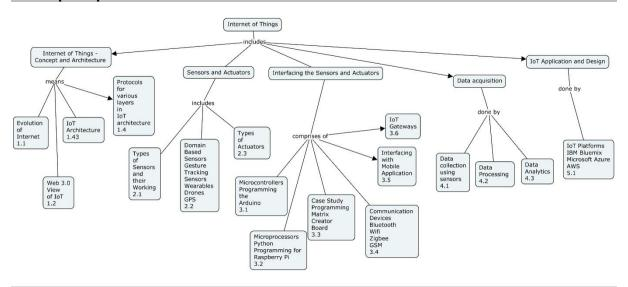
Course Outcome 3 (CO3):

- 1. Write a program for glowing an LED.
- 2. Write a program to automate electric appliances in a room using a microcontroller.
- 3. Simulate water overflow detection using a suitable microprocessor of your choice
- 4. Explain the interfacing of sensors and actuators to the controllers.

Course Outcome 4 (CO4):

- 1. Develop an IoT application to solve anomaly detection issue
- 2. Experiment various IoT platforms
- 3. Construct an IoT application for a societal problem of your choice
- 4. Show the connectivity of microcontroller with Bluetooth and USB

Concept Map



Syllabus

Internet of Things - Concept and Architecture: Evolution of Internet, Web 3.0 View of IoT, IoT Architecture, Protocols for various layers in IoT architecture

Sensors and Actuators: Types of Sensors and their Working, Domain Based Sensor: Gesture Tracking Sensors , Wearables , Drones, GPS, Types of Actuators

Interfacing the Sensors and Actuators: Microcontrollers: Programming the Arduino, Microprocessors: Python Programming for Raspberry Pi, Case Study: Programming Matrix Creator Board, Communication Devices: Bluetooth, Wifi, Zigbee, GSM, Interfacing with Mobile Application, IoT Gateways.

Data acquisition: Data collection using sensors, Data Processing, Data Analytics

IoT Application and Design: IoT Platforms: IBM Bluemix, Microsoft Azure, AWS,Case Studies :Industrial Revolution 4,Smart Energy Systems,Digital Food ,Smart Entertainment,SmartManufacturing,Mini Project

Text Books

- RajkumarBuyya, Amir VahidDastjerdi, "Internet of Things Principles and Paradigms", Elsevier, First edition, 2016
- ArshdeepBahga, Vijay Madisetti, "Internet of Things, A Hands-on Approach", Universities Press, First Edition, 2015

References

- https://www.edx.org/course/introduction-to-the-internet-of-things-iot
- http://www.instructables.com/technology/
- https://aws.amazon.com/iot/
- https://azure.microsoft.com/en-in/services/iot-hub/
- https://www.ibm.com/cloud/internet-of-things

Course Contents and Lecture Schedule

Module No	Topic	No. of Lecture Hours
1	Internet of Things - Concept and Architecture	
1.1	Evolution of Internet	
1.2	Web 3.0 View of IoT	1
1.3	IoT Architecture	1
1.4	Protocols for various layers in IoT architecture	2
2	Sensors and Actuators	
2.1	Types of Sensors and their Working	2
2.2	Domain Based Sensors: Gesture Tracking Sensors , Wearables , Drones, GPS	2
2.3	Types of Actuators	1
3	Interfacing the Sensors and Actuators	
3.1	Microcontrollers: Programming the Arduino	2
3.2	Microprocessors : Python Programming for Raspberry Pi	2
3.3	Case Study: Programming Matrix Creator Board	1
3.4	Communication Devices : Bluetooth, Wifi , Zigbee , GSM	2
3.5	Interfacing with Mobile Application	2
3.6	IoT Gateways	1
4	Data acquisition	
4.1	Data collection using sensors	1
4.2	Data Processing	1
4.3	Data Analytics	1
5	IoT Application and Design	
5.1	IoT Platforms: IBM Bluemix, Microsoft Azure,AWS	1
5.2	Case Study : Industrial Revolution 4,Smart Energy systems,Digital Food ,Smart Entertainment,Smart Manufacturing	1
	Total Lectures	24

List of Experiments

Exp. No.	Topic	No of Practical Hours
1	Installation of Arduino Ide and Environment Setup	2
2	Implement simple programs using Arduino	
3	Data Collection and storage from PIR Sensor, Temperature Sensor	2
4	Data Collection and storage from Ultrasonic sensor, Moisture sensor and Water level sensor	2
4	Experiment with GPS,RFID	2
5	Practice Interfacing of GSM and Bluetooth with Mobile Application	2
6	Practice Interfacing with Zigbee Shield	2
7	Installation of OS in Raspberry pi	0
8	Implement simple programs using Raspberry Pi	2
9	Interfacing sensor with Raspberry Pi	2
10	Interfacing Communication Device with Raspberry Pi	2
11	Storing and Retrieving Data From Cloud(Wifi)	2
12	Mini Project Review I,II,III	4
	Total Lectures	24

Course Designers

1. Ms.C.V.Nisha Angeline

2. Mr.M.Manikanda Kumar

cvnait@tce.edu

18IT660 WIODILE APPLICATION	Category	L	Т	Р	Credit	
	DEVELOPMENT	PC	2	0	2	3

Preamble

This course provides knowledge and skill on recent technologies in mobile application development. It includes APIs for UI design, location based services, storage mechanism, multimedia, camera, Bluetooth, WiFi, sensor and Gesture support.

Prerequisite

• 18IT320 Object Oriented Programming

Course Outcomes

On the successful completion of the course students will be able to

CO	Course Outcome Statement	Weightage
Number		in %
CO1	Apply the UI components and location based services for the given	40
	problem	
CO2	Choose the suitable storage mechanisms such as shared preferences,	12
	files, SQLite database for the given requirements	
CO3	Apply multimedia, graphics and animation Application Programming	10
	Interfaces (APIs) for the suitable problems	
CO4	Produce applications with the support of Camera, Bluetooth, WiFi and	10
	Sensor	
CO5	Examine the usage of XML parsing, JSON parsing, Web services,	12
	Kotlin, React Native, Material Design and RSSFeedReader in	
	application development	
CO6	Develop a mobile application with appropriate API based on the	16
	societal or business requirements	

CO Mapping with CDIO Curriculum Framework

	oo mapping man object commonstration on the control of the control							
CO	TCE	Lea	arning Doma	ain Level	CDIO Curricular Components			
#	Proficiency	Cognitive	Affective	Psychomotor	(X.Y.Z)			
	Scale			,	,			
CO1	TPS3	Apply	Value	Mechanism	1.2, 3.2, 4.4.1 – 4.4.3			
CO2	TPS3	Apply	Value	Mechanism	1.2, 3.2, 4.4.1 – 4.4.3			
CO3	TPS3	Apply	Value	Mechanism	1.2, 3.2, 4.4.1 – 4.4.3			
CO4	TPS3	Apply	Value	Mechanism	1.2, 3.2, 4.4.1 – 4.4.3			
CO5	TPS4	Analyse	Organise	Complex Overt	1.2, 2.4, 2.5, 3.1.1, 3.1.2, 3.2,			
				Responses	4.1.1, 4.2.1, 4.3.1, 4.3.2, 4.4.1			
					- 4.4.3, 4.5.1, 4.5.3, 4.5.5			
CO6	TPS6	Create	Characte	Origination	1.2, 2.4, 2.5, 3.1.1, 3.1.2, 3.2,			
			rize		4.1.1, 4.2.1, 4.3.1, 4.3.2, 4.4.1			
					<i>–</i> 4.4.3, 4.5.1, 4.5.3, 4.5.5			

Map	Mapping with Programme Outcomesand Programme Specific Outcomes														
CO s	PO 1	PO 2	PO 3	PO 4	PO 5	PO 6	PO 7	PO 8	PO 9	PO1 0	PO1 1	PO1 2	PSO 1	PSO 2	PSO 3
CO 1	S	М	L		М			L	L	L		L	M	L	L
CO 2	S	М	L		М			L	L	L		L	М	L	L
CO 3	S	М	L		М			L	L	L		L	M	L	L

CO 4	S	М	L		М		L	L	L	L	М	L	L
CO 5	S	S	М	L	М		М	М	М	S	М	L	М
CO 6	S	S	S	М	М		S	S	S	S	S	S	S

S- Strong; M-Medium; L-Low

Assessment Pattern: Cognitive Domain								
Cognitive	Continuous Assessment Test				Terminal			
Levels	CAT 1	Lab Test 2	Lab Test3	Review 1	Review 2	Review 3	Laboratory Examination	
Remember	20	-	-	30	-	-	-	
Understand	60	20	20	40	20	-	40	
Apply	20	80	80	30	50	50	40	
Analyze	-	-	-	-	20	25	20	
Evaluate		-	-	-	10	15	-	
Create	-	-	-	-	-	10	-	

CO6 will be assessed only through Mini Project.

Assessment	Pattern:	PS	ychomot	or

Psychomotor Skill	Mini project/ Assignment/ Practical Component
Perception	-
Set	-
Guided Response	20
Mechanism	50
Complex Overt Responses	10
Adaptation	10
Origination	10

Sample Questions for Course Outcome Assessment

Course Outcome 1 (CO1):

- 1. Write an android code for generate a notification when the particular location reached.
- 2. Design a Feedback form of an event and perform validation. Write code.
- 3. Design two activities to with proper navigation mechanisms such as link, button, menu etc. Write code.

Course Outcome 2 (CO2):

- 1. Design an app to enter the Name of the book and ISBN number and click on Add Book. Write code.
- 2. Design an app to click on Show Books to view the contents added so far.
- 3. Design an app to search for a book from querying author details.

Course Outcome 3 (CO3):

- 1. Design an app with music player.
- 2. Design an app to play, stop, and pause a video.

3. Design an animated app for demonstrating the working principle of an algorithm.

Course Outcome 4 (CO4):

- 1. Implement a camera enabled application for capturing video or image.
- 2. Implement a Bluetooth enabled application for controlling a system.
- 3. Design an app with WiFi support API for transmitting signals to a system.

Course Outcome 5 (CO5):

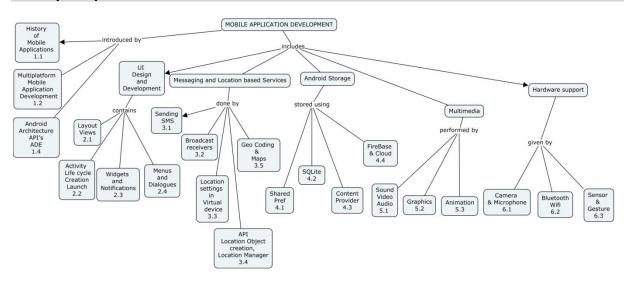
- 1. Outline a web service for providing a hall booking service in a company.
- 2. Illustrate JSON parsing of a book store application.
- 3. Experiment XML parsing for a bus reservation application.

Course Outcome 6 (CO6):

Mini-Project

- Form a team of 2/3 persons
- Pick-up a societal, business problem
- As per the design thinking process, develop a design
- Implement and test the problem
- Upload the basic version of the application in playstore

Concept Map



Syllabus

Introduction - History of Mobile Applications - Multiplatform Mobile Application Development Android Architecture, API's, ADE

UI Design and Development - Layout, Views - Activity - Lifecycle, creation, launch - Widgets & Notifications, Menus & Dialogues

Messaging andLocation based Services - Sending SMS - Broad cast receivers- Location settings in virtual devices - API - Location Object creation, Location manager -Geo Coding & Maps

Android Storage - Shared Pref – SQLite – Content provider - FireBase& Cloud **Multimedia** - Sound - Video – Audio– Graphics - Animation

Hardware Support - Camera & Microphone - Bluetooth - Wifi - Sensor - Gesture

Case Study –Xml Parsing, JSON Parsing,RSSFeedReader,Web Services, Kotlin, React Native, Material Design, Android Game Development

Learning Resources

- 1. RetoMeier, "Professional Android Application Development 4", Wrox, 2012.
- 2. Dawn Griffiths, David Griffiths, "Head First Android Development", Shroff/O'Reilly 2nd Edition, 2017.
- 3. https://developer.android.com

Course Contents and Lecture Schedule

Module No	Topic	No. of Lecture Hours	Course Outcome
1	Introduction		
1.1	History of Mobile Applications	1	
1.2	Multiplatform Mobile Application Development	1	
1.3	Android Architecture , API's , ADE	1	
2	UI Design and Development		
2.1	Layout, Views	1	
2.2	Activity - Life cycle, Creation, Launch	l	
2.3	Widgets and Notifications	2	CO1
2.4	Menus and Dialogues	2	
3	Messaging and Location based Services		
3.1	Sending SMS	1	
3.2	Broad cast receivers	1	
3.3	Location settings in Virtual device	1	
3.4	API - Location Object creation, Location Manager	1	
3.5	Geo Coding &Maps	1	
4	Android Storage		
4.1	Shared Preferences	1	
4.2	SQLite	1	CO2
4.3	Content Provider	1	
4.4	FireBase& Cloud	1	
5	Multimedia		
5.1	Sound, Video, Audio	1	
5.2	Graphics	1	CO3
5.3	Animation	1	
6	Hardware support		
6.1	Camera & Microphone	1	7
6.2	Bluetooth, Wifi	1	CO4
6.3	Sensor & Gesture	1	
7	Case Study		
7.1	Xml Parsing, JSON Parsing	4	
7.2	RSS FeedReader,Web Services	1	CO5
7.3	Kotlin, React Native	4	
7.4	Material Design, Android Game Development	1	
	Total Hours	24	

Exp No	Topic	No. of Practical Hours	Course Outcome
Prob	lem and requirements identification in team	2	CO6
1	UI Design with Layout, Activity and Widgets	2	CO1
Mini	project Review 1		CO6

2	Notifications, Menu and Dialogues	2	CO1
3	Location based services	2	CO1
4	Data storage	2	CO2
5	Multimedia	2	CO3
Mini	project Review 2	2	CO6
6	Graphics and Animation	2	CO3
7	Hardware support - Camera/Bluetooth/WiFi/Sensor	2	CO4
8	Case Study – XML Parsing, JSON Parsing	2	CO5
9	Case Study – RSS FeedReader, Web Services etc	2	CO5
Mini demo	project Review 3 - Complete project onstration	2	CO6
	Total Hours	24	

Course Designers:

Dr.P.Karthikeyan

2. Mrs.C.V.Nisha Angeline

karthikit@tce.edu cvnait@gmail.com

18IT670	CLOUD COMPUTING LAB	Category	L	Т	Р	Credit
	0_000 00000 00000 0000	PC	0	0	2	1

Preamble

This laboratory course will make the students to experience the key techniques and concepts of cloud computing such as live migration, configuring the Virtual machines on different platforms and container technology. The students will be competent with the design, programming and application of cloud computing systems through hands-on experience.

Prerequisite

NIL

Course Outcomes

On the successful completion of the course students will be able to

Of the successful completion of the course students will be able to						
CO	Course Outcome Statement	Weightage***				
Number		in %				
CO1	Examine system requirements for the cloud deployment and application development.	29				
CO2	Implement virtualization techniques for the data intensive computing applications	25				
CO3	Develop and Implement applications using Dockers Containers	8				
CO4	Develop and Deploy cloud applications on mobile devices	9				
CO5	Design and Deploy a web application in PaaS environment	17				
CO6	Simulate a cloud environment to implement new schedulers by analyzing the parameters affecting performance	12				

^{***} Weightage depends on Bloom's Level, number of contact hours,

CO Mapping with CDIO Curriculum Framework

CO	TCE	Le	earning Domain Level		CDIO Curricular Components
#	Proficiency Scale	Cognitive	Affective	Psychomotor	(X.Y.Z)
CO1	TPS4	Analyze	Organise	Complex Overt Response	1.2, 2.1.1, 2.1.2, 2.1.3, 2.1.5, 2.2.3, 2.3.3, 2.3.4,3.2.3, 3.2.6
CO2	TPS3	Apply	Value	Mechanism	1.2, 2.1.5, 2.3.4, 2.2.3, 3.2.3, 3.2.6
CO3	TPS3	Apply	Value	Mechanism	1.2, 2.1.1, 2.1.2, 2.2.3, 2.3.1, 3.1.1, 3.2.3, 3.2.6
CO4	TPS3	Apply	Value	Mechanism	1.2, 2.1.1, 2.1.2, 2.2.3, 2.3.1, 3.1.1, 3.2.3, 3.2.6
CO5	TPS6	Create	Characterize	Origination	1.2, 2.1.1, 2.1.2, 2.2.3, 2.3.1, 3.1.1, 3.2.3, 3.2.6
CO6	TPS4	Analyze	Organise	Complex Overt response	1.2, 3.1.5, 2.3.3, 2.3.4, 3.2.3, 2.2.3, 3.2.6

Mappi	Mapping with Programme Outcomes and Programme Specific Outcomes														
Cos	PO	РО	Р	PO	РО	Р	PO	РО	РО	РО	РО	PO1	PS	PSO	PS
	1	2	0	4	5	0	7	8	9	10	11	2	O1	2	O3
			3			6									
CO1	S	S	М	L					S	S		М	S		М
CO2	S	М	L		S	L			S	S			M	M	L
CO3	S	М	Ш			М			S	S	М	М	М	L	М
CO4	S	М	Ш		S	М			S	ഗ	L	┙	М	S	М
CO5	S	S	S	S	S	М	L	L	S	S	M	М	S	S	М
CO6	S	S	М	Ĺ	S				S	S	L	L	S	М	М

S- Strong; M-Medium; L-Low

Assessment Pattern: Cognitive Domain									
Cognitive Levels	Model Examination	Terminal Examination							
Remember	-								
Understand	-								
Apply	50	50							
Analyse	30	30							
Evaluate									
Create	20	20							

Assessment Pattern: Psychomotor							
Psychomotor Skill	Miniproject /Practical Component/Observation						
Perception							
Set							
Guided Response							
Mechanism	50						
Complex Overt Responses	30						
Adaptation							
Origination	20						

List of Experiments/Activities with CO Mapping

S.No	List of experiments	Course Outcomes	Total lecture hours
1.	Virtual Machine Management using Hypervisor i. VM-VM Ping ii. VM-External Host Ping iii. VM migration	CO2	2
2.	Implementation of Para Virtualization using virtualization tools i. Windows over Linux Platforms ii. Linux over windows platform	CO2	2
3.	Creating Azure Cloud Virtual Machines	CO1	2

4.	Launch a web application in PaaS environment such as IBM Bluemix, Google App Engine	CO5 (Upto Apply level)	2
5.	Open stack Installation and VM Configuration	CO1,CO2	2
6	Cloud Stack Installation and VM Configuration	CO1,CO2	2
7	Hadoop Installation and Configuration and Implementing a simple Program using Map Reduce Framework.	CO1	3
8	Develop any one cloud application using smartphones.	CO4	2
9	Deploy an application in a Docker container	CO3	2
10	Simulate a cloud scenario using CloudSim and run a new scheduling algorithm	CO6	2
11	Case Study based on the real time applications using Amazon Web Services, IBM Blue mix etc	CO1-CO6	1
12	Mini project	CO5	2
	Total lab ho	ours	24

The project/ Case study (on the topic of choice of the student) will require possibly the implementation of a real/simulated system, a writer report, and an oral presentation. Projects/ Case study can fall in a number of different areas, which are related to data intensive distributed computing.

Some of the data intensive computing applications like (not limited to),

- Distributed file system
- Data ware scheduling algorithms
- Distributed Job management systems
- Distributed Monitoring systems

Some of the real time applications like (not limited to)

- E-Health care management system
- Library Management system
- Ticket booking system
- Online survey consolidation system
- E-Learning
- Tracking system

Software's that need to be considered for the specific project area are (not limited to),

- Operating systems: Linux, Windows
- Programming models: MapReduce (Hadoop)
- Cloud Middleware: Nimbus, OpenStack, Owncloud, Cloudstack
- Virtualization: VMWare, KVM, Zen

Learning Resources

1. ArshdeepBahga, Vijay Madisetti, "Cloud Computing: A Hands-On Approach", CreateSpace Independent Publishing Platform, 1st edition, 2013

- 2. John Rittinghouse& James Ransome, "Cloud Computing, Implementation, Management and Strategy", CRC Press, 2010.
- 3. Barrie Sosinsky, "Cloud Computing Bible" John Wiley & Sons, 2010

Course Designers:

1. Dr.S.Padmavathi spmcse@tce.edu

CURRICULUM AND DETAILED SYLLABI FOR

B.TECH. INFORMATION TECHNOLOGY DEGREE PROGRAMME SEVENTH SEMESTER

FOR THE STUDENTS ADMITTED IN THE ACADEMIC YEAR 2018-19 ONWARDS

THIAGARAJAR COLLEGE OF ENGINEERING

(A GOVERNMENT AIDED ISO 9001:2008 CERTIFIED AUTONOMOUS INSTITUTION AFFILIATED TO ANNA UNIVERSITY)

MADURAI – 625 015, TAMILNADU

PHONE: 0452 – 2482240, 41 FAX: 0452 2483427 WEB: <u>WWW.TCE.EDU</u>

THIAGARAJAR COLLEGE OF ENGINEERING: MADURAI – 625 015 B.Tech. Information Technology Degree Programme

COURSES OF STUDY

(For the candidates admitted from 2018-19 onwards)

SEVENTH SEMESTER

Course Code	Name of the Course	Category		No. of Hours / Week		credits
			L	Т	Р	
THEORY						
18IT710	Human Computer Interaction	PC	3	-	-	3
18ITPX0	Programme Elective	PE	3	-	-	3
18ITPX0	Programme Elective	PE	3	-	-	3
18ITPX0	Programme Elective	PE	3	-	-	3
18ITPX0	Programme Elective	PE	3	-	-	3
PRACTICAL						
18IT770	Virtual Platforms Lab.	PC	-	-	2	1
18IT780	Human Computer Interaction Lab	PC	-	-	2	1
18ES790	Capstone Design Project	ES	-	-	4	2
Total		•	1	5 -	8	19

BS: Basic Science

HSS: Humanities and Social Science

ES : Engineering Science

PC : Program Core
PE : Program Elective
GE : General Elective
AC :Audit Course

L : Lecture T : Tutorial P : Practical

Note:

- 1 Hour Lecture is equivalent to 1 credit
- 2 Hours Tutorial is equivalent to 1 credit
- 2 Hours Practical is equivalent to 1 credit

THIAGARAJAR COLLEGE OF ENGINEERING: MADURAI – 625 015 B.Tech. Information Technology Degree Programme

Scheme of Examinations

(For the candidates admitted from 2018-19 onwards)

SIXTH SEMESTER

S.No.	Course Code	Name of the Course	Durati on of		Marks		Minimum for P	
			Termi	Contin	Termin	Max.	Terminal	Total
			nal	uous	al	Mark	Exam	
			Exam.	Asses	Exam	s		
			in Hrs.	sment	**			
				*				
THEOR	1	1		<u> </u>	1	1	1	
1	18IT710	Human Computer	3	50	50	100	25	50
		Interaction						
2	18ITPX0	Programme Elective	3	50	50	100	25	50
3	18ITPX0	Programme Elective	3	50	50	100	25	50
4	18ITPX0	Programme Elective	3	50	50	100	25	50
5	18ITPX0	Programme Elective						
PRACT	ICAL							
7	18IT770	Virtual Platforms Lab.	3	50	50	100	25	50
8	18IT780	Human Computer	3	50	50	100	25	50
		Interaction Lab						
9	18ES790	System Thinking	-	50	50	100	25	50

^{*} CA evaluation pattern will differ from course to course and for different tests. This will have to be declared in advance to students. The department will put a process in place to ensure that the actual test paper follow the declared pattern.

^{**} Terminal Examination will be conducted for maximum marks of 100 and subsequently be reduced to 50 marks for the award of terminal examination marks

18IT610	CLOUD COMPUTING	Category	L	Т	Р	Credit
		PC	3	0	0	3

Preamble

Cloud computing paradigm covers a range of distributed computing, hosting and access solutions, including service-based computing. The objective of the course is to provide comprehensive view of cloud computing concepts, technologies, architecture, security breaches, corrective measures, deploying applications and researching state-of-the-art in Cloud Computing fundamental issues, technologies, applications and deployments

Prerequisite

NIL

Course Outcomes

On the successful completion of the course students will be able to

CO Number	Course Outcome Statement	Weightage*** in %
CO1	Explain the key technologies, strengths, limitations and applications of cloud computing	11
CO2	Apply suitable virtualization concept for the given scenario	17
CO3	Categorize the cloud service types, architecture, contract negotiations needed for cloud service delivery and cloud software development	25
CO4	Identify the necessity, appropriate cloud architecture/model for deploying an application in a cloud environment based on the given requirements	22
CO5	Develop a cloud application with a user interface and diagnose the suitable data components	17
CO6	Outline the emerging technologies in cloud computing platforms	8

^{***} Weightage depends on Bloom's Level, number of contact hours,

CO Mapping with CDIO Curriculum Framework

CO	TCE	Learning Domain Level			CDIO Curricular Components
#	Proficiency	Cognitive	Affective	Psychomotor	(X.Y.Z)
	Scale			-	
CO1	TPS2	Understand	Respond	Guided	1.2, 2.3.1, 2.4.6
				Response	
CO2	TPS2	Apply	Value	Mechanism	1.2, 2.3.1, 2.3.2, 2.3.4
CO3	TPS4	Analyze	Organize	Complex	1.2, 2.4.5, 2.4.6, 3.2.1 -3.2.6,
				Overt	4.3.1, 4.3.2
				Response	
CO4	TPS3	Apply	Value	Mechanism	1.2, 2.4.5, 2.4.6, 2.5.1, 3.1.1,
					3.2.1 – 3.2.6, 4.5.3, 4.5.5
CO5	TPS3	Apply	Value	Mechanism	1.2, 2.4.5, 2.4.6, 2.5.1, 3.1.1,
					3.2.1 – 3.2.6, 4.5.3, 4.5.5
CO6	TPS2	Understand	Respond	Guided	1.2, 2.3.1, 2.4.6
				Response	

Mapping with Programme Outcomes and Programme Specific Outcomes															
Cos	PO	РО	PO	РО	РО	РО	РО	PO8	PO	РО	РО	PO	PSO1	PSO	PSO
	1	2	3	4	5	6	7		9	10	11	12		2	3
CO1	М	L											L		
CO2	S	М	L		S	L			S	S			М	М	L
CO3	S	S	М	L					S	S		М	M		М
CO4	S	М	L			L			S	S	L	М	М	L	S
CO5	S	М	L		S	М	L	L	S	S	М	S	М	S	S
CO6	М	L											L		

S- Strong; M-Medium; L-Low

• CO4 and CO5 partially evaluated through assignments/min projects

Assessment Pattern: Cognitive Domain							
Cognitive	Con	tinuous As Tests	sessment		Termin		
Levels	1	2	3	1	2	3	al Examin ation
Remember	10	10	10				10
Understand	30	30	20				20
Apply	40	60	60	50	50	100	60
Analyse	20		10	50	50		10
Evaluate							
Create							

Assessment Pattern: Psychomotor						
Psychomotor Skill	Miniproject /Assignment/Practical Component					
Perception						
Set						
Guided Response						
Mechanism	80					
Complex Overt Responses	20					
Adaptation						
Origination						

Sample Questions for Course Outcome Assessment**

** (2 to 3 at the cognitive level of course outcome)

Course Outcome 1(CO1):

- 1. Define Cloud computing and explain essential characteristics of cloud computing.
- 2. What is self service provisioning?
- 3. Discuss the benefits of cloud computing with respect to conventional computing.

Course Outcome 2(CO2):

- 1. Explain some of the common pitfalls that come with virtualization.
- 2. Show the difference between process virtual machines, host VMMs and native VMMs.

3. Contrast the virtual machine as perceived by a traditional operating system processes and a system VM.

Course Outcome 3(CO3):

- 1. Explain the services provided by the Amazon infrastructure cloud from a user perspective.
- 2. What is cloud computing? Enlist and explain three service models, and four deployment models of cloud computing.
- 3. How to deploy a web application in a Google App Engine? Explain

Course Outcome 4 (CO4):

- 1. Identify when to use cloud application and explain how architecture affects the performance
- 2. Compare the differences between an internal application and a cloud application.
- 3. Propose several samples of risk/benefit assessments when selecting applications

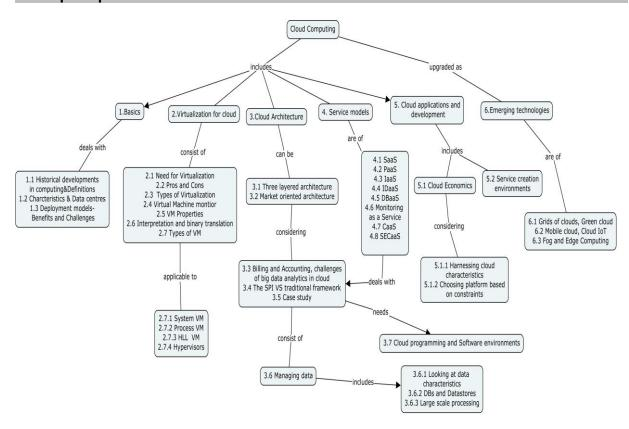
Course Outcome 5 (CO5):

- 1. Deploy cloud application with user interface that to be used on a smart phone
- 2. Adapt suitable data component for E-Governance applications
- 3. Design an interface for rural development system using suitable cloud platform

Course Outcome 6(CO6):

- 1. Compare the difference between fog and edge computing
- 2. Outline the benefits of cloud in IoT applications
- 3. Explain the key characteristics of mobile cloud computing
- 4. Infer the role of using green cloud in IT services

Concept Map



Syllabus

Basics of Cloud: Historical developments in computing- Definition of Cloud Computing, Essential Characteristics- Data centres-Cloud deployment models-benefits and challenges

Virtualization for cloud

Need for Virtualization, Pros and cons of Virtualization, Types of Virtualization, Virtual Machine monitor, Virtual machine properties, Interpretation and binary translation, Types of VM: System VM, Process VM, , HLL VM, Hypervisors : Xen, KVM, VMWare, Virtual Box, Hyper-V.

Cloud architecture

Three layer cloud architecture-market oriented cloud architecture ,SLA-billing and Accounting, challenges of big data analytics in cloud-The SPI Framework vs. the Traditional IT Model-Case study: Openstack, Nimbus, Microsoft Azure-Managing Data: Looking at Data, Scalability & Cloud Services-Database & Data Stores in Cloud-Large Scale Data Processing- cloud programming and software environments- Hadoop, GFS, Spark, map reduce, Big Table, Hbase, Libvirt ,openVswitch-.

Service Models

SaaS – Multi-tenant, OpenSaaS, SOA. PaaS – IT Evolution, Benefits, Disadvantages. IaaS – Improving performance, System and storage redundancy, Cloud based NAS devices, Advantages, Server types. IDaaS – Single Sign-on, OpenID. Database as a Service, Monitoring as a Service, Communication as services- Security as a Service (SECaaS)-ISO/IEC Standards

Cloud applications and development

Cloud Economics-Harnessing cloud characteristics in application design- Cloud Economics of choosing a Cloud platform for an organization, based on application requirements, economic constraints and business needs-Service creation environments to develop cloud based application-Case study: Meghdoot, Amazon, Azure, Google App, Docker, IBM, Sales force.

Emerging technologies

Grid of Clouds, Green Cloud- Mobile cloud Computing, Cloud in IoT applications, Fog and Edge computing

Learning Resources

- John Rittinghouse& James Ransome, "Cloud Computing, Implementation, Management and Strategy", CRC Press, 2010.
- Cloud Computing Principles and Paradigms, RajkumarBuyya,JamesBroberg, AndrzejGoscinski, Wiley Publishers,2011
- Cloud Security and Privacy: An Enterprise Perspective on Risks and Compliance, Tim Mather, SubraKumaraswamy, ShahedLatif, O'Reill, 2010.
- RajkumarBuyya, Christian Vecchiola, S.ThamaraiSelvi, "Mastering cloud computing", Morgan Kaufman. 2013.
- Dr. Kris Jamsa, "Cloud Computing: SaaS, PaaS, IaaS, Virtualization, Business Models, Mobile, Security and More", Jones and Bartlett learning, First edition, 2013.
- ArshdeepBahga, Vijay Madisetti, "Cloud Computing: A Hands-On Approach", CreateSpace Independent Publishing Platform, 1st edition, 2013.
- Massimo Cafaro (Editor), Giovanni Aloisio (Editor), "Grids, Clouds and Virtualization"
 Springer; edition, 2011.
- GautamShroff, "Enterprise Cloud Computing Technology Architecture Applications", Cambridge University Press; 1 edition, 2010.
- Barrie Sosinsky, "Cloud Computing Bible" John Wiley & Sons, 2010
- Cloud Security Alliance, "Security Guidance for Critical Areas of Focus in Cloud Computing" 2011

- Cloud Security Alliance, "Top Threats to Cloud Computing", 2013.
- http://nptel.ac.in/courses/106105167/

Module	Topic	No. of	Course
No.	1 opio	Hours	Outcome
1.	Basics of Cloud	110010	Galoonio
1.1	Historical developments in Computing, Definition of Cloud	1	CO1
	Computing		
1.2	Essential Characteristics, Data centres	1	
1.3	Deployment models -Benefits, Challenges	2	
2.	Virtualization for cloud		CO2
2.1	Need for Virtualization	1	
2.2	Pros and cons of Virtualization	•	
2.3	Types of Virtualization	1	
2.4	Virtual Machine monitor		
2.5	Virtual machine properties	2	
2.6	Interpretation and binary translation	_	
2.7	Types of VM		
2.7.1	System VM	1	
2.7.2	Process VM	•	
2.7.3	HLL VM		
2.7.4	Hypervisors :Xen, KVM , VMWare, Virtual Box, Hyper-V.	1	
3.	Cloud architecture	•	
3.1	Three layer cloud architecture	2	CO4
3.2	Market oriented cloud architecture, SLA	_	00.
3.3	Billing and Accounting, Challenges of big data analytics	1	
0.0	in cloud	•	
3.4	The SPI Framework vs. the Traditional IT Model	2	
3.5	Case study : Eucalyptus, Nimbus, Microsoft Azure	_	
3.6	Managing Data		
3.6.1	Looking at Data, Scalability & Cloud Services	1	
3.6.2	Database & Data Stores in Cloud	1	
3.6.3	Large Scale Data Processing	1	
3.7	Cloud programming and software environments	-	
4.	Service models		CO3
4.1	SaaS - Multitenant, OpenSaaS, SOA	1	
4.2	PaaS – IT Evolution, Benefits, Disadvantages	2	
4.3	laaS - Improving performance, System and storage	2	
	redundancy, Cloud based NAS devices, Advantages,		
	Server types		
4.4	IDaaS – Single Sign-on, OpenID.	1	
4.5	Database as a Service	1	
4.6	Monitoring as a Service	1	
4.7	Communication as services	1	
4.8	SECaaS-ISO/IEC Standards		
5.	Cloud applications and development		CO5
5.1	Cloud Economics	2	
5.1.1	Harnessing cloud characteristics in application design		
5.1.2	Cloud Economics of choosing a Cloud platform for an	2	
	organization, based on application requirements,		
	economic constraints and business needs		
5.2	Service creation environments to develop cloud based	2	
	applications—Meghdoot, Amazon, Azure, Google App,		

	Docker, IBM, Sales force		
6.	Emerging technologies		CO6
6.1	Grid of Clouds, Green Cloud	1	
6.2	Mobile cloud Computing, Cloud in IoT	1	
6.3	Fog and Edge computing	1	
	Total Lectures	36	

Course Designers:

1. Dr.S.Padmavathi spmcse@tce.edu

CURRICULUM AND DETAILED SYLLABI FOR

B.TECH. INFORMATION TECHNOLOGY DEGREE PROGRAMME

EIGHTH SEMESTER

FOR THE STUDENTS ADMITTED IN THE ACADEMIC YEAR 2018-19 ONWARDS

THIAGARAJAR COLLEGE OF ENGINEERING

(A GOVERNMENT AIDED ISO 9001:2008 CERTIFIED AUTONOMOUS INSTITUTION AFFILIATED TO ANNA UNIVERSITY)

MADURAI – 625 015, TAMILNADU

PHONE: 0452 – 2482240, 41 FAX: 0452 2483427 WEB: <u>WWW.TCE.EDU</u>

THIAGARAJAR COLLEGE OF ENGINEERING: MADURAI – 625 015 B.Tech. Information Technology Degree Programme

COURSES OF STUDY

(For the candidates admitted from 2018-19 onwards)

EIGHTH SEMESTER

Course Code	Name of the Course	Category	No. o	f Hours	credits				
			L T	Р					
THEORY									
18ITPX0	Programme Elective	PE	3 -	-	3				
18ITPX0	Programme Elective	PE	3 -	-	3				
PRACTICAL	PRACTICAL								
18IT810	PROJECT	PC		18	9				
Total		_	6 -	18	15				

BS : Basic Science

HSS : Humanities and Social Science

ES : Engineering Science

PC : Program Core
PE : Program Elective
GE : General Elective
AC :Audit Course

L : Lecture
T : Tutorial
P : Practical

Note:

- 1 Hour Lecture is equivalent to 1 credit
- 2 Hours Tutorial is equivalent to 1 credit
- 2 Hours Practical is equivalent to 1 credit

THIAGARAJAR COLLEGE OF ENGINEERING: MADURAI – 625 015 B.Tech. Information Technology Degree Programme

Scheme of Examinations

(For the candidates admitted from 2018-19 onwards)

EIGHTH SEMESTER

S.No.	Course Code	Name of the Course	Durati on of					Minimum Marks for Pass		
			Termi nal Exam. in Hrs.	Contin uous Asses sment	Termin al Exam **	Max. Mark s	Terminal Exam	Total		
THEOR	Υ		1	1						
1	18ITPX0	Programme Elective	3	50	50	100	25	50		
2	18ITPX0	Programme Elective	3	50	50	100	25	50		
PRACT	PRACTICAL									
3	18IT810	Project	-	50	50	100	25	50		

^{*} CA evaluation pattern will differ from course to course and for different tests. This will have to be declared in advance to students. The department will put a process in place to ensure that the actual test paper follow the declared pattern.

^{**} Terminal Examination will be conducted for maximum marks of 100 and subsequently be reduced to 50 marks for the award of terminal examination marks

18IT780	Human Computer Interaction Lab	Category	L	Т	Р	Credit
		PC	0	0	2	1

Preamble

This laboratory course will make the students to design the user interface with required ethical standards and principles. The students will be competent in storyboarding the design and doing usability testing. They can also visualize the data acquired during research visit in the specific real world domains.

Prerequisite

Nil

Course Outcomes

On the successful completion of the course students will be able to

CO	Course Outcome Statement	Weightage
Number		in %
CO1	Design the interface with story boarding and interaction model	25
	considering the context, ergonomics, experience and engagement	
CO2	Develop the prototype for the chosen problem	12.5
CO3	Visualize the Information using Information visualization tool.	12.5
CO4	Examine the societal, economic influences for the given problem	12.5
CO5	Analyse the design issues with user experience and usability testing	25
CO6	Report all the research findings with genuine design and development.	12.5

CO M	lapping_with	CDIO Curri	iculum Frame	work	
#	Proficiency Scale	Cognitive	Affective	Psychomotor	(X.Y.Z)
CO1	TPS3	Apply	Value	Mechanism	1.2, 2.1.1, 2.1.2, 2.1.3, 2.1.5, 2.2.3, 2.3.3, 2.3.4, 3.2.3, 3.2.6
CO2	TPS3	Apply	Value	Mechanism	1.2, 2.1.5, 2.3.4, 2.2.3, 3.2.3, 3.2.6
CO3	TPS4	Analyze	Organize	Complex Overt Responses	1.2, 2.1.1, 2.1.2, 2.2.3, 2.3.1, 3.1.1, 3.2.3, 3.2.6
CO4	TPS4	Analyze	Organize	Complex Overt Responses	1.2, 2.1.1, 2.1.2, 2.2.3, 2.3.1, 3.1.1, 3.2.3, 3.2.6
CO5	TPS5	Evaluate	Organize	Adaptation	1.2, 2.1.1, 2.1.2, 2.2.3, 2.3.1, 3.1.1, 3.2.3, 3.2.6
CO6	TPS6	Create	Characterize	Origination	1.2, 2.1.1, 2.1.2, 2.2.3, 2.3.1, 3.1.1, 3.2.3, 3.2.6

Mapping with Programme Outcomes and Programme Specific Outcomes

Cos	PO1	PO2	PO3	PO4	PO5	P06	PO7	PO8	PO9	PO10	PO11	PO12	PSO1	PSO2	PSO3
CO1	S	М	L		М			М	L			М	M	L	L
CO2	S	М	L		M			М	L			М	М	L	L
CO3	S	S	М	L	M			М	L			М	М	L	L
CO4	S	S	М	L	M			М	L			М	М	L	L
CO5	S	S	М	L	M			М	L			М	L	L	L
CO6	S	S	M	L	М			M	L			M	L	L	L

S- Strong; M-Medium; L-Low

Assessment Pattern: Cognitive Domain

Cognitive Levels	Model Examination	Terminal Examination
Remember	-	
Understand	-	
Apply	20	20
Analyse	20	20
Evaluate	30	30
Create	30	30

Assessment Pattern: Psychomotor

Accessment i attern: i cycnometer							
Psychomotor Skill	Miniproject/Practical Component/Observation						
Perception	-						
Set	-						
Guided Response	-						
Mechanism	20						
Complex Overt Responses	20						
Adaptation	30						
Origination	30						

List of Experiments/Activities with CO Mapping

S.No.	List of Experiments	No. of Lecture	Course Outcomes	
		Hours	Outcomes	
1	Gather useful information about users and activities through asking, looking, learning, and trying	2	CO1	
2	Organize information about users into useful summaries with affinity diagrams – Chart, Software	2		
3	User research findings with personas and scenarios	2		
4	Sketching as a process for user experience design – Chart, Software	2	CO2	
5	Give and accept critiques of design ideas in a constructive manner – Peer Review	1		
6	Visualize the data gathered through any information visualization tool.	3	CO3	
7	Demonstrate skills for low-fidelity prototyping and describe the strengths and weaknesses of a variety of prototyping methods – Software	2	CO4	
8	Appreciate the process of user experience design as a-cyclical, iterative process	1		
9	Understand the differences between usability and user experience.	2	CO5	
10	Analyze an interaction design problem and propose a user- centred process, justifying the process and identifying the trade-offs	2		
11	Development of accessible, Gesture and user-adapted interfaces for people with sensory, motor/physical and	2		

B.Tech Information Technology 2018-19-Programme Core

	cognitive/language impairments.		
12	Prepare high quality, professional documentation and artifacts relating to the design process for preparation for a professional portfolio	3	CO6
	Total Hours	24	

Course Designers

Dr.D.Tamilselvi Mrs.T.Manju dtamilselvi@tce.edu tmanju@tce.edu

18IT770	MULTIMEDIA LAB	С
		P

Category	L	Т	Р	Credit
PC	0	0	2	1

Preamble

The objective of this laboratory is to motivate the students to acquire knowledge and skills in various photo editing features, 2D, 3D animation techniques, AR with HTML5 and demonstrate proficiency in developing multimedia presentation. This course emphasizes the students to implement their own ideas with more creativity for real time applications

Prerequisite

NIL

Course Outcomes

On the successful completion of the course students will be able to

CO Number	Course Outcome Statement	Weightage in %		
CO1	Demonstrate the knowledge of fundamental requirements of multimedia systems and various file formats	10		
CO2	Demonstrate photo editing techniques using Image manipulation tools			
CO3	Apply various visual effects using audio editing tools for any application	15		
CO4	Apply 2D and 3D animation tools for any application	20		
CO5	Create short films / advertisement using AR animations	20		
CO6	Design any applications (Web/ Mobile/ Gaming) using AR with HTML 5	20		

CO Mapping with CDIO Curriculum Framework

CO	TCE	Learning D	omain Leve		CDIO Curricular Components
#	Proficiency	Cognitive	Affective	Psychomotor	(X.Y.Z)
	Scale				
CO1	TPS3	Apply	Value	Mechanism	1.2, 1.3, 2.1.1, 2.1.2, 2.1.3,
					2.1.5, 2.2.3, 2.3.3, 2.3.4, 3.2.3
CO2	TPS3	Apply	Value	Mechanism	1.2, 2.1.5, 2.3.4, 2.3.3, 3.2.3
CO3	TPS3	Apply	Value	Mechanism	1.2, 2.1.1, 2.1.2, 2.2.3, 2.3.1,
					3.1.1, 3.2.3
CO4	TPS3	Apply	Value	Mechanism	1.2, 2.1.1, 2.1.2, 2.2.3, 2.3.1,
					3.1.1, 3.2.3
CO5	TPS3	Apply	Value	Mechanism	1.2, 2.1.1, 2.1.2, 2.2.3, 2.3.1,
					3.1.1, 3.2.3
CO6	TPS4	Analyze	Organize	Complex	1.2, 3.1.5, 2.3.3, 2.3.4, 3.2.3,
				Overt	2.2.3, 3.2.6
				Responses	

Mapping with Programme Outcomesand Programme Specific Outcomes P01 PO2 PO3 PO4 PO₅ **PO6 PO7** PO8 PO9 PO10 PO12 **PSO1** PSO₂ PSO₃ Cos PO11 S S S CO1 Μ L L M M CO2 S S Μ L M Μ M M L CO3 S S S Μ Μ L M L M Μ L L CO4 S Μ L Μ Μ Μ Μ L L M CO5 S S Μ Μ Μ Μ Μ L

S

S

S

S

Μ

Μ

Μ

S- Strong; M-Medium; L-Low

L

Μ

CO6

S

S

AssessmentPattern: Cognitive Domain

S

Μ

tern. Cognitive Bonium						
Cognitive Levels	Model Examination	Terminal Examination				
Remember	-	-				
Understand	-	-				
Apply	50	50				
Analyze	20	20				
Evaluate	-	-				
Create	30	30				

AssessmentPattern: Psychomotor

	.0.01
Psychomotor Skill	Mini project/Assignment/Practical Component
Perception	-
Set	-
Guided Response	10
Mechanism	50
Complex Overt Responses	20
Adaptation	10
Origination	10

Lab Content and Schedule

S.No	List of Experiments	Course Outcomes	No. Of Sessions
1	Study about basics of multimedia and its applications	CO1	2
2	Implementation of Image manipulation using Photoshop /GIMP / Inskcape	CO2	2
3	Implementation of audio editing/ mixing of sound files by Wave surfer	CO3	2
4	Study about various 2D animation tools like Ajax Animator, Toon Boom, Adobe Flash Professional and 3D and 3D animation tools like Blender, Art of illusion, Maya.	CO4	2
5	Use of 2D animation tool to create animations for web applications, mobile applications, gaming applications etc	CO4	4
6	Create a short film / Game development using any 3D	CO4	4

	tool - Blender		
7	Design an advertisement using AR animation	CO5	4
8	Design any web applications or mobile applications or gaming applications using AR with HTML5.	CO6	4
			24

Learning Resources

- 1. Steve Robets, "Character Animation: 2D Skills for better 3D", Focal Press, Second Edition, 2007.
- 2. Rick Parent, "Computer Animation: Algorithm and Techniques", Elsevier, Third Edition, 2012
- 3. Park, John Edgar, "Understanding 3DAnimation using Maya", Springer Publications, Eighth Edition, 2005
- 4. IssacKeriow, "The Art of 3D Computer Animation and Effects", Wiley Publications, 4th Edition, 2009.

Course Designers:

1. Dr.R.Suganya

2. Ms. S.Karthiga

rsuganya@tce.edu skait@tce.edu 18ES790

CAPSTONE DESIGN PROJECT (COMMON TO B.E./B.TECH PROGRAMMES)

Category	L	Т	Р	Credit
Project	0	0	6	3

Preamble

Capstone Design Project is a culminating course where students work in teams to design, build, and test prototypes with real world applications. The Capstone Design course provides students an opportunity to work with real-world, open-ended, interdisciplinary challenges proposed by industrial and research project sponsors. They learn and apply the engineering design process: defining functional requirements, conceptualization, analysis, identifying risks and countermeasures, selection, and physical prototyping. Student teams design and build working, physical prototypes to validate their solutions. The course reemphasizes teamwork, project management, research and development.

Prerequisite

NIL

Course Outcomes

On the successful completion of the course students will be able to

CO Number	Course Outcome Statement
CO1	Apply prior knowledge, independent research, published information, patents, and original ideas in addressing complex engineering problems and generating solutions.
CO2	Make design decisions based on product design requirements, product lifecycle considerations, resource availability, and associated risks
CO3	Develop design solutions in addressing performance requirements while satisfying relevant societal/industrial and professional constraints.
CO4	Demonstrate effective use of contemporary tools for engineering analysis, fabrication, testing, and design communication.
CO5	Plan, monitor, and manage project schedule, resources, and work assignments to ensure timely and within-budget completion.
CO6	Test and defend performance of a design product with respect to at least one primary design requirement.
CO7	Perform professionally—exhibiting integrity, accepting responsibility, taking initiative, and providing leadership necessary to ensure project success.
CO8	Use formal and informal communications with team, advisor, and clients to document and facilitate progress

^{*} Weightage needs to be assigned based on the customized domain-specific rubrics

CO Mapping with CDIO Curriculum Framework

TCE CO# Proficiency		Learning Domain Level			CDIO Curricular Components (X.Y.Z)
	Scale	Cognitive	Affective	Psychomotor	
CO1	TPS3	Apply	Value	Mechanism	1.1, 1.2,1.3, 2.1, 2.2, 2.4, 3.1, 3.2, 4.1, 4.2, 4.3, 4.4, 4.5
CO2	TPS5	Evaluate	Organise	Adaptation	4.1.1, 4.1.2, 4.1.3, 4.1.4, 4.1.5, 4.1.6, 4.2.1, 4.2.2, 4.2.3, 4.2.4
CO3	TPS3	Apply	Value	Mechanism	4.4.1, 4.4.2, 4.4.3, 4.4.4, 4.4.5
CO4	TPS4	Analyse	Organise	Complex Overt	4.5.1, 4.5.2, 4.5.3, 4.5.4, 4.5.5

				Response	
CO5	TPS4	Analyse	Organise	Complex Overt	4.3.1, 4.3.2, 4.3.3, 4.3.4
	• .	7 ii laiy 00	Organico	Response	, , , , , , , , , , , , , , , , , , , ,
CO6	TPS4	Analyse	Organise	Complex Overt	4.5.1, 4.5.2, 4.5.3, 4.5.4, 4.5.5
000	11.04	Allalyse	Organise	Response	4.5.1, 4.5.2, 4.5.5, 4.5.4, 4.5.5
CO7	TPS3	Apply	Value	Mechanism	2.5.1, 2.5.2
CO8	TDCa	A	\/-!	Maahaniana	3.2.1, 3.2.2, 3.2.3, 3.2.4, 3.2.5,
CO8	TPS3	Apply	Value	Mechanism	3.2.6

Mappir	Mapping with Programme Outcomes and Programme Specific Outcomes												
COs	PO1	PO2	PO3	PO4	PO5	PO6	PO7	PO8	PO9	PO10	PO11	PO12	
CO1	S	М	L	-	-	M	M	S	S	М	М	S	
CO2	S	S	М	L	S	M	M	M	S	М	М	S	
CO3	S	М	L	-	-	M	M	M	S	М	М	S	
CO4	S	S	М	L	М	M	M	M	S	М	М	S	
CO5	S	S	М	L	М	M	M	M	S	М	S	S	
CO6	S	S	М	L	М	M	M	M	S	М	М	S	
CO7	S	М	L	-	-	М	М	S	S	S	М	S	
CO8	S	М	L	-	-	М	М	S	S	S	М	S	

S- Strong; M-Medium; L-Low

Assessment Pattern: Cognitive Domain										
Phases	Deliverables	Marks	Course Outcomes							
Continuous Assessment										
Comprehensive Test on disciplinary knowledge*	MCQ format	20	CO1							
Review 1 – Capstone Project Selection, functional decomposition and Technical Specification	Technical Report & Presentation	25	CO1, CO2, CO7, CO8							
Review 2 – Evaluation of Design Approaches, Project planning and modern tool usage	Technical Report & Presentation	30	CO3, CO4, CO5, CO7, CO8							
Review 3 – Evaluation of Testing and Validation, Documentation	Technical Report & Presentation	25	CO5, CO6, CO7, CO8							
End-Se	mester Examinatio	n								
Demonstration of the product	Presentation & Viva -voce	60	CO1, CO2, CO3, CO4 CO5, CO6, CO7, CO8							
Poster Presentation	Poster	40								

- Reports are to be submitted at each review. The report and presentation will be evaluated based on customized domain-specific rubrics for periodic reviews.
- Demonstration and Poster presentation will be evaluated by two faculty members nominated by their respective Head of the Department.
- * The content for comprehensive test on disciplinary knowledge shall be decided by the committee at department level.

Course Designers:

Dr.S.J. Thiruvengadam
 Dr.S.Saravana Perumaal
 Dr. C.Jeyamala
 Sitece@tce.edu
 sspmech@tce.edu
 jeyamala@tce.edu

CURRICULUM AND DETAILED SYLLABI FOR

B.Tech. INFORMATION TECHNOLOGY DEGREE PROGRAMME PROGRAMME ELECTIVES

FOR THE STUDENTS ADMITTED IN THE ACADEMIC YEAR 2018-19 ONWARDS

THIAGARAJAR COLLEGE OF ENGINEERING

(A Government Aided ISO 9001:2008 certified Autonomous Institution affiliated to Anna University)

MADURAI – 625 015, TAMILNADU

Phone: 0452 – 2482240, 41 Fax: 0452 2483427 Web: <u>www.tce.edu</u>

THIAGARAJAR COLLEGE OF ENGINEERING: MADURAI – 625 015 B.Tech. Information Technology Degree Programme

List of Electives

(For the candidates admitted from 2018-19 onwards)

COURSE CODE	COURSE NAME
18ITPA0	Machine Learning
18ITPB0	Deep Learning
18ITPC0	Information Retrieval
18ITPD0	Distributed Application Development
18ITPE0	Fog Computing
18ITPF0	Software Defined Networks
18ITPG0	Services Oriented computing
18ITPH0	Computer Vision
18ITPJ0	Wireless and Mobile Communication
18ITPL0	Cyber Physical Systems
18ITPM0	Ethical Hacking
18ITPN0	Cyber forensics
18ITPP0	Block chain Technologies
18ITPQ0	Software Testing
18ITPR0	C# and .NET Programming
18ITPS0	Theory of Computation
18ITPT0	Principles of Compiler Design

PE: Program Elective

Note:

1 Hour Lecture is equivalent to 1 credit

2 Hours Tutorial is equivalent to 1 credit

2 Hours Practical is equivalent to 1 credit



18ITPA0	MACHINE LEARNING	Category	L	Т	Ъ	Credit
		PE	თ	0	0	3

Preamble

The course on machine learning provides an emphasis on data dimensionality reduction techniques, supervised, unsupervised and reinforcement learning models. It also facilitates the student by interpreting the real world problems by examining with appropriate machine learning tools.

Prerequisite

18IT530 - Data Mining

Course Outcomes

On successful completion of the course, students will be able to

Course	Outcomes	Weightage in %
CO1	Describe theory underlying machine learning concepts and techniques.	11
CO2	Apply suitable dimensionality reduction techniques to select the features from the given dataset.	17
CO3	Construct algorithms to learn linear and non-linear classification and Regression models.	26
CO4	Implement data clustering algorithms such as Hierarchical Clustering, Gaussian Mixture Models, Expected Maximization and Hidden Markov Model to cluster the given dataset and hence identity the outliers.	15
CO5	Apply reinforcement learning techniques for real life problems especially medical data set.	17
CO6	Analyze the performance of various classifiers, regression models, clustering and reinforcement algorithms in terms of time and space complexity.	14

CO Mapping with CDIO Curriculum Framework

CO	TCE	Learr	ning Domain	Level	CDIO Curricular
#	Proficiency	Cognitive	Affective	Psychomotor	Components
	Scale			-	(X.Y.Z)
CO1	TPS2	Understand	Respond		1.3,2.3.1,2.3.2
CO2	TPS3	Apply	Value	Mechanism	1.3, 2.3.1, 2.3.2,
002	11 00	Дрріу	value	Wedianism	3.1.2,4.4.1,4.5.3
CO3	TPS3	Apply	Value	Mechanism	1.3, 2.3.1, 2.3.2,
CO3	11 00	Дрріу	value	Wedianism	3.1.2,4.4.1,4.5.3
CO4	TPS3	Apply	Value	Mechanism	1.3, 2.3.1, 2.3.2, 3.1.2,
CO4	17 33	Дрріу	value	IVICUIAIIISIII	4.4.1, 4.5.3
CO5	TPS3	Apply	Value	Mechanism	1.3, 2.3.1,2.3.2, 3.1.2,
COS	11 33	Дрріу	value	IVICUIAIIISIII	4.4.1,4.5.3
				Complex	1.3, 2.2.1, 2.2.3, 2.2,4,
CO6	TPS4	Analyse	Organise	Overt	2.3.1, 2.3.2, 2.4, 2.5, 3.1,
000	11.04	Alialyse	Organise		3.2 , 4.1.1,4.1.2,4.1.3, 4.3,
				Responses	4.4, 4.5.3, 4.5.5, 4.5.6

Mapping with Programme Outcomes and Programme Specific Outcomes

Cos	PO1	PO2	PO3	PO4	PO5	PO6	PO7	PO8	PO9	PO10	PO11	PO12	PSO1	PSO2	PSO3
CO1	М	L											L		
CO2	S	M	L		М							M	М	L	L
CO3	S	M	L		М							M	М	L	L
CO4	S	M	L		М							M	М	L	L
CO5	S	M	L		М							M	М	L	L
CO6	S	S	M	L	S	M		M	М	М		S	S	S	М

S- Strong; M-Medium; L-Low

Assessment Pattern: Cognitive Domain

Cognitive Levels	Continu	ous Asse Tests	ssment	Α	ssignme	Terminal Examination	
	1	2	3	1	2	3	
Remember	30	20	20	0	0	0	20
Understand	20	20	20	0	0	0	20
Apply	50	60	60	100	60	60	60
Analyze	0	0	0	0	40	40	0
Evaluate	0	0	0	0	0	0	0
Create	0	0	0	0	0	0	0

Assessment Pattern: Psychomotor

Psychomotor Skill	Mini project /Assignment/Practical Component
Perception	-
Set	-
Guided Response	-
Mechanism	60
Complex Overt Responses	40
Adaptation	-
Origination	-

Sample Questions for Course Outcome Assessment

Course Outcome 1 (CO1):

- 1. Describe different types of Learning Models.
- 2. Differentiate supervised, unsupervised and Reinforcement Learning.
- 3. Explain about PAC Framework.

^{*}CO6 will be assessed through Mini Project / Assignment

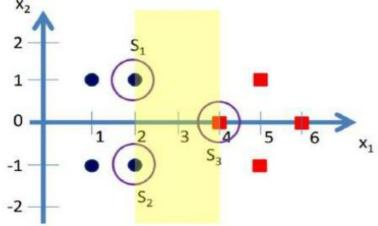
Course Outcome 2 (CO2):

- 1. Compute the Linear Discriminant projection for the following two dimensional dataset. Samples for class $\omega 1$: $X1=(x1,x2)=\{(4,2),(2,4),(2,3),(3,6),(4,4)\}$ Sample for class $\omega 2$: $X2=(x1,x2)=\{(9,10),(6,8),(9,5),(8,7),(10,8)\}$
- 2. Determine the Principal Components for the given 3-Dimensional dataset. (1, 2,4), (2, 4,6), (3, 6,8) (4,8,10) (5,10,12) (6,12,14)
- 3. Apply Partial Least Squares in the following data and write the findings. Let us assume that dependent variables are J1 to J6, Explanatory variables are: Glucose, Fructose, Saccharose and Observation label is: Name of the Orange Juice.

Orange juice	Glucose	Fructose	Saccharose	J1	J2	J3	J4	J5	J6
pampryl amb.	25.32	27.36	36.45	2	1	2	4	2	2
tropicana amb.	17.33	20	44.15	2	3	3	4	3	4
fruvita fr.	23.65	25.65	52.12	3	3	4	4	2	5
joker amb.	32.42	34.54	22.92	2	2	2	2	2	3
tropicana fr.	22.7	25.32	45.8	4	4	3	4	3	3
pampryl fr.	27.16	29.48	38.94	3	1	1	2	2	3

Course Outcome 3 (CO3):

1. Apply SVM algorithm for the data-points and find dimension of hyper plane to classify the data-points for the figure. (assume bias =1)



- 2. Apply KNN classifier to classify the following Breast Cancer Dataset by considering 7 features in to account. Let diagnosis is the class label. Also compute the following
 - a. Leave one cut cross validation error of 1NN
 - b. 3 folded cross validation error of 4NN

diagnosis	radius_	texture_	perimeter_	area_	smoothness_	Concavity_
ulagilosis	mean	mean	mean	mean	mean	mean
М	17.99	10.38	122.8	1001	0.1184	0.3001
М	20.57	17.77	132.9	1326	0.08474	0.0869
М	19.69	21.25	130	1203	0.1096	0.1974
М	11.42	20.38	77.58	386.1	0.1425	0.2414
М	20.29	14.34	135.1	1297	0.1003	0.198

В	13.54	14.36	87.46	566.3	0.09779	0.06664
В	13.08	15.71	85.63	520	0.1075	0.04568
В	9.504	12.44	60.34	273.9	0.1024	0.02956

3. Apply Ridge and Lasso Regression in the '*Motor Trend* US magazine – mtcars' dataset and analyze their performance. The variable mpg - miles per gallon (or fuel efficiency) is the response variable.

model	mpg	cyl	disp	hp	drat	wt	qsec	vs	am	gear	carb
Mazda RX4	21	6	160	110	3.9	2.62	16.46	0	1	4	4
Mazda RX4	0.4		400	440	0.0	0.075	47.00		_	_	4
Wag	21	6	160	110	3.9	2.875	17.02	0	1	4	4
Datsun 710	22.8	4	108	93	3.85	2.32	18.61	1	1	4	1
Hornet 4											
Drive	21.4	6	258	110	3.08	3.215	19.44	1	0	3	1
Hornet											
Sportabout	18.7	8	360	175	3.15	3.44	17.02	0	0	3	2
Valiant	18.1	6	225	105	2.76	3.46	20.22	1	0	3	1
Duster 360	14.3	8	360	245	3.21	3.57	15.84	0	0	3	4
Merc 240D	24.4	4	146.7	62	3.69	3.19	20	1	0	4	2

Course Outcome 4 (CO4):

1. Consider the following matrix and apply the hidden markov model. Class label is Climate A(hot,cold),Temperature is hidden node for climate- B(low,medium,high)

$$\Pi = [0.55, 0.45] \quad A = \begin{bmatrix} 0.1 & 0.9 \\ 0.4 & 0.6 \end{bmatrix} \quad B = \begin{bmatrix} 0.2 & 0.5 & 0.3 \\ 0.4 & 0.3 & 0.2 \end{bmatrix}$$

Find the probability of the 4 years sequence of [hot, cold, hot, hot] for [low, medium, high, medium]

2. Show the hierarchy of clustering created by the single-link clustering and complete-link clustering algorithms.

	P1	P2	Р3	P4	P5	P6
P1	1.00	0.70	0.65	0.40	0.20	0.05
P2	0.70	1.00	0.95	0.70	0.50	0.35

P3	0.65	0.95	1.00	0.75	0.55	0.40
P4	0.40	0.70	0.75	1.00	0.80	0.65
P5	0.20	0.50	0.55	0.80	1.00	0.85
P6	0.05	0.35	0.40	0.65	0.85	1.00

3. Apply LOF (Local Outlier Factor) algorithm in the following dataset to detect the anomaly data.

user_id	load_ video	pause_ video	play_ video	seek_ video	speed_change_ video	stop_ video
0	2	1	4	1	0	1
1	6	14	14	0	0	1
2	1	0	0	0	0	0
3	2	2	2	0	0	1
4	1	3	22	18	0	0
5	4	1	5	9	0	1
6	1	5	9	6	1	1
7	2	1	18	16	0	0
8	3	7	9	2	0	1

Course Outcome 5 (CO5):

- 1. Apply temporal difference learning approach to the tic-tac-toe problem. Suppose that the probability of winning at a particular state is 0.6, the max probability value in the next set of states is 0.8, and based on our exploration policy, we choose a next state which has probability value 0.4. Should you backup the current state's probability value based on this choice of next state (i.e., move probability value 0.6 closer to 0.4) or not, given that the agent never stops exploring (i.e., the agent always makes an explanatory move some fraction of the time)? Justify your answer.
- 2. Suppose we want an RL agent to learn to play the game of golf. For training purposes, we make use of a golf simulator program. Assume that the original reward distribution gives a reward of +10 when the golf ball is hit into the hole and -1 for all other transitions. To aid the agents learning process, we propose to give an additional reward of +3 whenever the ball is within a 1 metre radius of the hole. Is this additional reward a good idea or not? Justify.
- 3. Implement Q- Learning .and SARSA algorithm for developing the game called "cliff". The cliff is a 2D world where a player (blue) has to reach the goal (green) by walking through the world while avoid to fall into the cliff (red).

Course Outcome 6 (CO6):

*CO6 will be assessed through Mini Project / Assignment

Group formation: Students are split into project groups with around 2 or 3 members in each group. A team can execute the project using appropriate Data dimension reduction and Learning algorithms. Students can use the software like R tool, Rapid Miner and python etc.

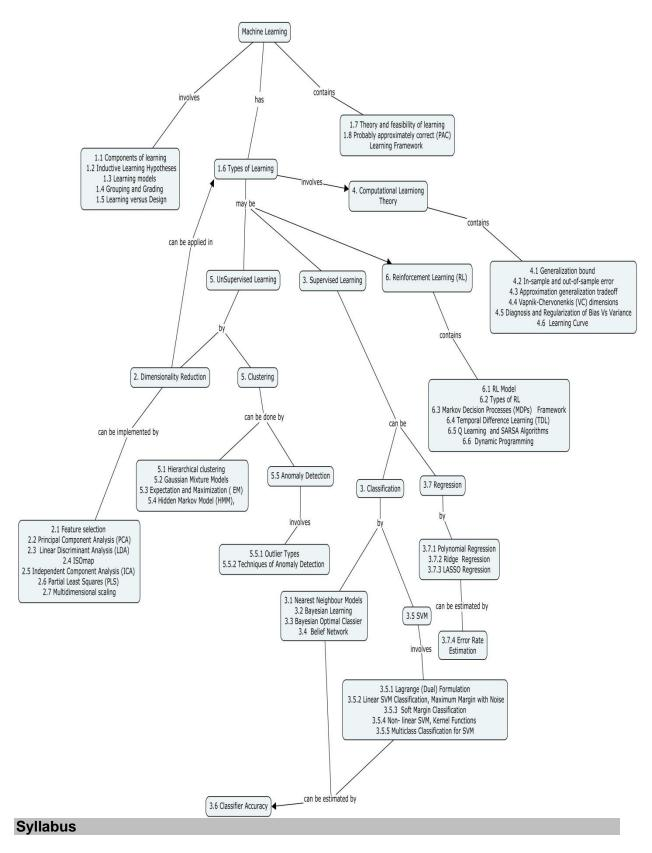
At the end of the semester, the team members have to present their project, submit their report and share their lessons learnt/best practices with other teams. Some of the activities may include: (but not limited to)

- Application identification and data set collection (Collect the real time dataset from Kaggle / UCI Repository / github etc)
- Design diagram or Data Modeling Diagram
- Applying Data dimensionality reduction algorithms
- Selecting relevant Learning algorithm to extract knowledge from the data set
- Execution of the algorithm
- Results and performance analysis
- Documentation

Some of the Mini-project titles may include: (but not limited to)

- Speech Recognition
- Automatic Recognition of Handwritten documents
- Healthcare Dataset
- Biological Data Analysis
- Intrusion Detection
- Internet of Things (IoT),
- Security Applications
- Financial Data Analysis
- Retail Industry
- Telecommunication Industry
- Education
- CRM- Customer Relationship Management

Concept Map



Machine Learning : Components of learning – Inductive Learning Hypotheses- Learning models – geometric models, probabilistic models, logic models – Grouping and Grading –

Learning versus Design – Types of learning – supervised , unsupervised , reinforcement – Theory and feasibility of learning - Probably approximately correct (PAC) Learning Framework

Dimensionality Reduction: Feature selection - Principal Component Analysis (PCA) - Linear Discriminant Analysis (LDA) - ISOmap - Independent Component Analysis (ICA) - Partial Least Squares (PLS) - Multidimensional scaling - Case Study

Supervised learning – Nearest Neighbour Models - Bayesian Learning - Bayesian Optimal Classier - Belief Network - SVM – Lagrange (Dual) Formulation, Linear SVM Classification, Maximum Margin with Noise, Soft Margin Classification, Non- linear SVM, Kernel Functions - Multiclass Classification for SVM - Classifier Accuracy Estimation - Case Study

Regression – Types - Polynomial Regression - Ridge and LASSO (Least Absolute Shrinkage and Selection Operator) Regression - Error Rate Estimation - Case Study

Computational Learning Theory: Generalization bound - In-sample and out-of-sample error - Approximation generalization tradeoff - Vapnik-Chervonenkis (VC) dimensions - Diagnosis and Regularization of Bias Vs Variance - Learning Curve - Case Study

UnSupervised Learning: Hierarchical clustering - Divisive and Agglomerative - Gaussian Mixture Models - Expectation Maximization (EM) algorithm - Hidden Markov Model (HMM), Anomaly Detection - Outlier Types, Techniques of Anomaly Detection - Case Study

Reinforcement Learning (RL): RL Model, Types of RL, Markov Decision Processes (MDPs) Framework, — Temporal Difference Learning (TDL) –Q Learning – SARSA (State-Action-Reward-State-Action) Algorithms – Dynamic Programming - Case Study

The following **use cases** will be applied during the discussion of the different Learning Models:

Speech Recognition, Automatic Recognition of Handwritten documents, Healthcare Dataset, Biological Data Analysis, Intrusion Detection, Internet of Things (IoT), Security Applications. Gaming etc.

Learning Resources

- Tom M Mitchell, "Machine Learning", McGraw-Hill, Indian Edition, 2017.
- Manaranjan Pradhan, U Dinesh Kumar, "Machine Learning using Python", Wiley, First Edition, 2019.
- Y. S. Abu-Mostafa, M. Magdon-Ismail, and H.-T. Lin, "Learning from Data", AML Book Publishers, First Edition, 2012.
- P. Flach, "Machine Learning: The art and science of algorithms that make sense of data", Cambridge University Press, First Edition, 2012.
- K. P. Murphy, "Machine Learning: A probabilistic perspective", MIT Press, First Edition, 2012
- M. Mohri, A. Rostamizadeh, and A. Talwalkar, "Foundations of Machine Learning", MIT Press, First Edition, 2012.
- C. M. Bishop, "Pattern Recognition and Machine Learning", Springer, First Edition, 2007.
- https://nptel.ac.in/courses/106105152/
 Introduction to Machine Learning by Prof. Sudeshna Sarkar, IIT Kharagpur
- https://www.coursera.org/learn/machine-learning Machine Learning by Prof. Andrew Ng, Standford University

Course Co	ontents and Lecture Schedule		
Module No	Topic	No. of Lecture Hours	Course Outcome
1	Machine Learning		
1.1	Components of learning	1	
1.2	Inductive Learning Hypotheses		
1.3	Learning models – geometric models , probabilistic models, logic models	1	
1.4	Grouping and Grading	1	
1.5	Learning Versus Design		CO1
1.6	Types of learning – supervised, unsupervised and reinforcement		
1.7	Theory and feasibility of learning	1	
1.8	Probably approximately correct (PAC) Learning Framework		
2	Dimensionality Reduction	l l	
2.1	Feature selection	1	CO2
2.2	Principal Component Analysis (PCA)	1	
2.3	Linear Discriminant Analysis (LDA)	1	
2.4	ISOmap	1	
2.5	Independent Component Analysis (ICA)		
2.6	Partial Least Squares (PLS)	1	
2.7	Multidimensional Scaling	1	
3	Supervised Learning		
3.1	Nearest Neighbour Models	1	
3.2	Bayesian Learning	1	CO3
3.3	Bayesian Optimal Classier		000
3.4	Belief Network	1	
3.5	SVM		
3.5.1	Lagrange (Dual) Formulation	1	CO3
3.5.2	Linear SVM Classification ,Maximum	1	
	Margin with Noise		
3.5.3	Non- linear SVM	1 1	
3.5.4	Kernel Functions	1	
3.5.5	Multiclass Classification for SVM	1	CO6
3.6	Classifier Accuracy Estimation	ı	COb
3.7	Regression	1	
3.7.1	Types, Polynomial Regression	1	
3.7.2	Ridge Regression LASSO (Least Absolute Shrinkage and	1	CO3
3.7.3	Selection Operator) Regression		
3.7.4	Error Rate Estimation	 	CO6
4	Computational Learning Theory	1	000

4.1	Generalization bound	1	CO6
4.2	In-sample and out-of-sample error		
4.3	Approximation generalization tradeoff	1	
4.4	Vapnik-Chervonenkis (VC) dimensions	1	
4.5	Diagnosis and Regularization of Bias Vs Variance	1	
4.6	Learning Curve		
5	UnSupervised Learning		
5.1	Hierarchical clustering - Divisive and Agglomerative	1	CO4
5.2	Gaussian Mixture Models	1	
5.3	Expectation - Maximization (EM) Algorithm	1	
5.4	Hidden Markov Model (HMM)	1	
5.5	Anomaly Detection		
5.5.1	Outlier Types	1	CO4
5.5.2	Techniques of Anomaly Detection	1	
6	Reinforcement Learning (RL)		
6.1	RL Model	1	
6.2	Types of RL		
6.3	Markov Decision Processes (MDPs) Framework	1	
6.4	Temporal Difference Learning (TDL)	1	CO5
6.5	Q Learning and SARSA (State-Action-Reward-State-Action) Algorithms	1	
6.6	Dynamic Programming	2	
	Total Lectures	36	

Course Designers:

C.Deisy cdcse@tce.edu
 S. Sridevi sridevi@tce.edu

18ITPB0	DEEP LEARNING	Category	L	Т	Р	Credit
		PE	3	0	0	3

Preamble

This course aims to present the mathematical, statistical and computational challenges of building stable representations for high-dimensional data, such as images, text and data. This course highlights machine learning basics, deep learning fundamentals, Deep models and optimization, recent models from supervised and unsupervised learning. Special emphasis will be on Convolutional neural networks, Recurrent neural networks and its applications.

Prerequisite

Probability and Basic Mathematical Foundations

Course Outcomes

On the successful completion of the course students will be able to

CO Number	Course Outcome Statement	Weightage*** in %
CO1	Identify the learning algorithms with appropriate estimation of hyper parameters.	11
CO2	Demonstrate various Architectural design of deep networks with activation functions	11
CO3	Illustrate the tuning of hyperparameters and optimization methods for deep models.	20
CO4	Show the working principle of deep Convolutional network models with appropriate hyperparameters.	25
CO5	Practice the necessity of Recurrent Neural Network for NLP process.	17
CO6	Discover the usage of deep learning models for real world applications using appropriate tools.	16

CO Mapping with CDIO Curriculum Framework

CO	TCE	Lear	ning Domain	Level	
#	Proficie ncy Scale	Cognitive	Affective	Psychomotor	CDIO Curricular Components (X.Y.Z)
CO1	TPS2	Understand	Respond		1.3, 2.3.1, 2.3.2, 2.5, 3.1,3.2
CO2	TPS3	Apply	Value		1.3, 2.2, 2.5, 2.3.1, 2.3.2, 3.1, 3.2, 3.1.4, 3.1.5
CO3	TPS3	Apply	Value		1.3, 2.2, 2.5, 2.3.1, 2.3.2, 3.1, 3.2, 3.1.4, 3.1.5
CO4	TPS3	Apply	Value		1.3, 2.5, 2.3.1, 2.3.2, 2.3.3, 3.1, 3.2, 4.4.1, 4.5.3, 4.5.5
CO5	TPS3	Apply	Value		1.3, 2.5, 3.1, 3.2.4, 3.4, 4.6.1
CO6	TPS4	Analyze	Organize Type y	our text	1.3, 2.5, 3.1, 3.2, 4.3.4, 4.5.3, 4.5.6, 4.6.1

Mapping with Programme Outcomes and Programme Specific Outcomes

COs	PO1	PO2	PO3	PO4	PO5	PO6	PO7	PO8	PO9	PO10	PO11	PO12	PSO1	PSO2	PSO3
CO1	М	L											L		
CO2	S	М	L										М		
CO3	S	М	L		L							L	М	L	L

CO4	S	М	L		L					L	М	L	L
CO5	S	М	L		L					L	М	L	L
CO6	S	S	М	L	S	М	L	M		S	М	L	M

S- Strong; M-Medium; L-Low

Guidelines for the Mini-Project:

Group formation: Students are split into project groups with around 3 members in each group. A team can execute the project using appropriate deep learning techniques/ algorithms and improve the efficiency of the algorithm by any hybridization using any of the deep learning tools (open source) like Theano, Torch, Caffee, Ran Bi, CUDA, and PyLearn2. Students can also deploy some cloud based virtualization techniques to load their dataset (using Amazon AWS etc.,)

At the end of the semester, the team members have to present their project, submit their report and share their lessons learnt/best practices with other teams. Some of the activities may include: (but not limited to)

- ✓ Application identification and data set collection
- ✓ Selecting relevant deep learning technique to extract knowledge from the data set
- ✓ Design diagram of knowledge extraction from raw data
- ✓ Results and performance analysis for the chosen deep learning technique
- ✓ Documentation

Some of the Mini-project titles may include: (but not limited to)

- Face Recognition
- Voice and Speech Recognition
- Audio Recognition and calibration
- Signal processing
- Financial Data Analysis
- Retail Industry
- Telecommunication Industry
- Biological Data Analysis
- Other Scientific Applications
- Intrusion Detection
- Healthcare
- Education

Assessment	Assessment Pattern: Cognitive Domain											
Cognitive	As		nuous ent Tests	А	Assignment							
Levels	1	2	3	1	2	3	Terminal Examination					
Remember	20	20	10				0					
Understand	50	40	30	20			20					
Apply	30	40	40	80	80	80	60					
Analyse	0	0	20		20	20	20					
Evaluate	0	0	0				0					
Create	0	0	0				0					

Assessment Pattern: Psychomotor

Psychomotor Skill	Mini project/Assignment/Practical Component
Perception	-
Set	-
Guided Response	-
Mechanism	-
Complex Overt Responses	-
Adaptation	-
Origination	-

Sample Questions for Course Outcome Assessment**

Course Outcome 1 (CO1):

- 1. Identify the needs for validation test.
- 2. Differentiate the various deep learning networks models highlighting their advantages and disadvantages.
- 3. Explain the roles of gradient based learning.

Course Outcome 2 (CO2):

- 1. Calculate the value of one gotcha with the cross-entropy when y = 0 or 1 for the given expression $-[y \ln a + (1 y) \ln(1 a)]$.
- 2. Compute an example showing explicitly that in a network with a sigmoid output layer, the output activations a_1^L won't always sum to 1.
- 3. Verify $\sigma'(z) = \sigma(z)(1 \sigma(z))$ for the estimator variable in MLE.

Course Outcome 3 (CO3):

- 1. There is a way of determining the bitwise representation of a digit by adding an extra layer to the three-layer deep network. The extra layer converts the output from the previous layer into a binary representation. Find a set of weights and biases for the new output layer. Assume that the first 3 layers of neurons are such that the correct output in the third layer (i.e., the old output layer) has activation at least 0.99, and incorrect outputs have activation less than 0.01.
- 2. Demonstrate a network with just two layers an input and an output layer, no hidden layer with 784 and 10 neurons, respectively. Train the network using stochastic gradient descent. Determine the classification accuracy of any arbitrary dataset.
- 3. Consider *C* is a function of two variables in gradient descent and it may be a combination of more than two variables. Experiment when *C* is a function of just one variable. Provide a geometric interpretation gradient descent in the one-dimensional case.

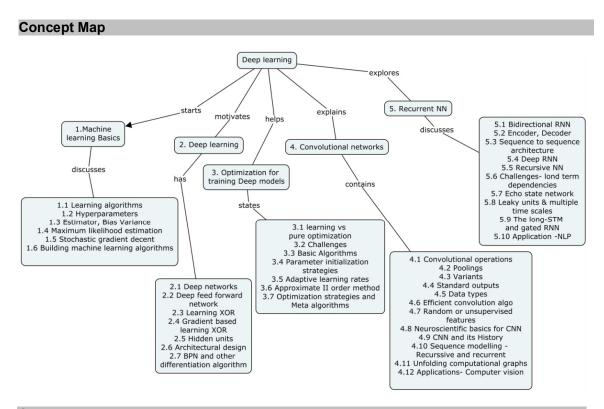
Course Outcome 4 (CO4):

- 1. Add a Network method to return the accuracy on an arbitrary data set. Modify the SGD method to allow the learning rate to be a function of linear Gaussian function.
- 2. The SGD method requires the user to manually choose the number of epochs to train for. Draw the suitable method for automated way of selecting number of epochs to train for, known to be early stopping.

3. In a Sigmoid neurons simulating perceptrons, use all the weights and biases in a network of perceptrons, and multiply them by a positive constant, c>0. Show that the behavior of the network doesn't change or not.

Course Outcome 5 (CO5):

- Suppose we have a network containing a Convolutional layer, a max-pooling layer, and a fully-connected output layer. Show the equations of back propagation modified if the Back propagation is utilized in a Convolutional network.
- 2. Consider classifying iris dataset. Show the classification accuracy of deep Convolutional network if you omit the fully-connected layer, and use the Convolutional-pooling layer and softmax layer. Does the inclusion of the fully-connected layer help?
- One way of expanding the MNIST training data is to use small rotations of training images. Demonstrate the problem that might occur if we allow arbitrarily large rotations of training images.



Syllabus

Introduction -Machine Learning Basics - Learning Algorithms - Hyperparameters and Validation Sets - Estimators, Bias and Variance - Maximum Likelihood Estimation - Stochastic Gradient Descent- Building a Machine Learning Algorithm- Challenges.

Motivating Deep Learning- Deep Networks: Modern Practices - Deep Feed forward Networks - Example: Learning XOR - Gradient-Based Learning- Hidden Units- Architecture Design - Back-Propagation and Other Differentiation Algorithms.

Optimization for Training Deep Models - How Learning Differs from Pure Optimization-Challenges in Neural Network Optimization - Basic Algorithms - Parameter Initialization Strategies- Algorithms with Adaptive Learning Rates- Approximate Second-Order Methods Optimization Strategies and Meta-Algorithms.

Convolutional Networks- The Convolution Operation – Motivation – Pooling - Convolution and Pooling as an Infinitely Strong Prior - Variants of the Basic Convolution Function-Structured Outputs- Data Types- Efficient Convolution Algorithms- Random or Unsupervised Features- The Neuroscientific Basis for Convolutional Networks – Variants of Convolutional Networks - Sequence Modelling: Recurrent and Recursive Nets- Unfolding Computational Graphs- Applications – Computer Vision.

Recurrent Neural Networks- Bidirectional RNNs- Encoder-Decoder Sequence-to-Sequence Architectures - Deep Recurrent Networks - Recursive Neural Networks - The Challenge of Long-Term Dependencies- Echo State Networks- Leaky Units and Other Strategies for Multiple Time Scales- The Long Short-Term Memory and Other Gated RNNs-Applications – NLP.

Deep Learning Tools – Caffee, Theano, Torch, Ran Bi, CUDA, PyLearn2.

Learning Resources

- 1. Bengio, Y., Goodfellow, I., & Courville, A. (2017). Deep learning (Vol. 1). MIT press.
- 2. Francois Chollet, J. J. Allaire, Deep Learning with R (Meap edition), Manning Publications, 2017.
- 3. Francois Chollet, Deep Learning with Python, Manning Publications, 2017.
- 4. Bishop, C.,M., Pattern Recognition and Machine Learning, Springer, 2006.
- 5. Tom M. Mitchell, Machine Learning, McGraw Hill Publishers, 2017.
- NPTEL Online course on Deep Learning IIT Madras https://nptel.ac.in/courses/106106184/
- NPTEL Online course on Deep Learning Part 2 IIT Madras https://nptel.ac.in/courses/106106201/
- 8. Coursera Online course on Deep Learning Standford University https://www.coursera.org/specializations/deep-learning

Course Contents and Lecture Schedule

Module	Topic	No. of	Course		
No.		Hours	Outcome		
1	Introduction -Machine Learning Basics				
1.1	Learning Algorithms	1			
1.2	Hyperparameters and Validation Sets	1			
1.3	Estimators, Bias and Variance	ı			
1.4	Maximum Likelihood Estimation	1	CO1		
1.5	Stochastic Gradient Descent	1			
1.6	Building a Machine Learning Algorithm-	1			
1.0	Challenges.	ı			
2	Motivating Deep Learning				
2.1	Deep Networks: Modern Practices	1	<u> </u>		
2.2	Deep Feed forward Networks - Example				
2.3	Learning XOR	1			
2.4	Gradient-Based Learning	1	CO2		
2.5	Hidden Units	1			
2.6	Architecture Design				
2.7	Back-Propagation and Other Differentiation	1			
2.1	Algorithms.	ı			
3	Optimization for Training Deep Models				
3.1	How Learning Differs from Pure Optimization	1			
3.2	Challenges in Neural Network Optimization	1	CO3		
3.3	Basic Optimization Algorithms	1			
3.4	Parameter Initialization Strategies	1			

		•	
3.5	Algorithms with Adaptive Learning Rates	1	
3.6	Approximate Second-Order Methods	1	
3.7	Optimization Strategies and Meta-Algorithms.	1	
4	Convolutional Networks		
4.1	The Convolution Operation – Motivation		
4.2	Pooling - Convolution and Pooling as an Infinitely Strong Prior	1	
4.3	Variants of the Basic Convolution Function	1	
4.4	Structured Outputs		
4.5	Data Types	1	
4.6	Efficient Convolution Algorithms	1	CO4
4.7	Random or Unsupervised Features	1	004
4.8	The Neuro scientific Basis for Convolutional Networks	1	
4.9	Modelling Convolutional Networks	1	
4.10	Sequence Modelling: Recurrent and Recursive Nets	1	
4.11	Unfolding Computational Graphs	1	
4.12	Applications – Computer Vision.	3	CO6
5.	Recurrent Neural Networks		
5.1	Bidirectional RNNs	1	
5.2	Encoder-Decoder	1]
5.3	Sequence-to-Sequence Architectures	1	
5.4	Deep Recurrent Networks	1	
5.5	Recursive Neural Networks	1	CO5
5.6	The Challenge of Long-Term Dependencies	'	005
5.7	Echo State Networks	1	
5.8	Leaky Units and Other Strategies for Multiple Time Scales	1	
5.9	The Long Short-Term Memory and Other Gated RNNs	'	
5.10	Applications – NLP.	3	CO6
	Total Hours Type your text	36	

Course Designers:

- 1. R.Suganya rsuganya@tce.edu
- 2. E.Ramanujam erit@tce.edu

18ITPC0	INFORMATION RETRIEVAL	Category	L	Т	Р	Credit
		PE	3	0	0	3

Premble

The course focuses on the representation, storage, organization, and access to information items using various IR algorithms and techniques. The course emphasizes the building of information retrieval systems for documents so as to retrieve relevant or useful information from them.

Prerequisite

Nil

Course Outcomes

On the successful completion of the course students will be able to

CO Number	Course Outcome Statement	Weightage in %
CO1	Differentiate different retrieval algorithms and evaluation techniques	22
CO2	Illustrate various Information Retrieval models such as boolean, vector space and probabilistic models with its variants for the given textual data	10
CO3	Examine the performance of the various IR models	20
CO4	Simulate different classification and clustering algorithms for textual data using text operations	20
CO5	Investigate the usage of various text search engines with web crawling and link analysis using suitable tools and techniques	18
CO6	Solve for simple information retrieval systems for applications such as social network analysis, personalization, and recommender systems.	10

CO Mapping with CDIO Curriculum Framework

	oo mapping with object our load and traine work										
	TCE	Lear	ning Domain	Level	CDIO Curricular Components						
CO#	Proficiency Scale	Cognitive	Affective Psychomotor		(X.Y.Z)						
CO1	TPS2	Understand	Resopnd	Guided Response	1.3						
CO2	TPS3	Apply	Value	Mechanism	1.3, 2.2.2						
СОЗ	TPS4	Analyze	Organize	Complex Overt Responses	1.3						
CO4	TPS3	Apply	Value	Mechanism	1.3,2.4.4, 2.4.6, 4.5.3, 4.5.5						
CO5	TPS4	Analyze	Organize	Complex Overt Responses	1.3, 2.4.4, 2.4.6, 4.5.3, 4.5.5						
CO6	TPS3	Apply	Value	Mechanism	1.3, 2.1.1, 2.1.2, 2.1.5, 2.2.2, 2.4.4, 2.4.6, 2.5, 3.1.5, 3.2, 4.5.1, 4.5.3, 4.5.5						

	Mapp														
COs	PO1	PO2	PO3	PO4	PO5	PO6	PO7	PO8	PO9	РО	РО	РО	PSO1	PSO2	

									10	11	12			
CO1	М	L									L	L		L
CO2	S	М	L		S		S				L	М	М	L
CO3	S	S	М	L							L	S		L
CO4	S	М	L		S		S				S	М	М	L
CO5	S	S	М	L	S		S				S	S	М	L
CO6	S	М	L		S	S	S	S	S	S	S	М	S	S

S- Strong; M-Medium; L-Low

Assessment F	Assessment Pattern: Cognitive Domain										
Cognitive	Con	tinuous entTe	Assessm sts		Assignme	Terminal Examination					
Levels	1	2	3	1	2	3					
Remember	30	20	20	-	-	-	20				
Understand	30	40	40	-	-	-	20				
Apply	40	30	30	100	100	50	50				
Analyse	0	10	10	-	-	50	10				
Evaluate	0	0	0	-	-	•	0				
Create	0	0	0	-	-	-	0				

Assessment Pattern: Psychomotor								
Psychomotor Skill	Mini-project/Assignment/Practical Component							
Perception	-							
Set	10							
Guided Response	40							
Mechanism	40							
Complex Overt Responses	10							
Adaptation	-							
Origination	-							

List of topics for Assignments (but not limited to)

Team Assignments

- Literature study on research papers on different IR models and their applications
- IR Model building using Python libraries/packages.
- Mini-project development for real time applications using IR models

Sample Questions for Course Outcome Assessment

Course Outcome1 (CO1):

- 1. Describe the differences between vector space and probabilistic model for the information retrieval of text documents.
- 2. Describe the differences between vector space relevance feedback and probabilistic relevance feedback for the information retrieval of text documents
- 3. Positive feedback is likely to be more useful than negative feedback. Justify

Course Outcome2 (CO2):

- 1. Consider the table of term frequencies for the set of documents. Compute tf-idf weights for the given terms.
- 2. Compute Euclidean normalized document vectors for each of the documents.
- 3. Suppose the query term is not in the document collection, how would one adapt the vector space representation to handle the situation

Course Outcome3 (CO3):

- 1. Explain how the Boolean query x and not y be handled.
- 2. Explain the principled approaches for assigning weights to query terms.
- 3. An IR system returns 8 relevant documents and 10 non relevant documents from the set of 20 documents. Compute precision, recall and F-measure values.

Course Outcome 4 (CO4):

- Classify the given set of documents using Naive Bayes theorem.
- 2. Explain the process of spam filtering in email documents.
- 3. Use k-mean clustering algorithm to group the given set of review documents

Course Outcome 5 (CO5):

- 1. Analyze the reasons why relevance feedback has been little used in web search.
- 2. A user uses links to traverse forward and back button to move backward. Justify whether Markov chain can be used as a model in this case.
- 3. Show that the page rank of every page is at least α/N .

Course Outcome 6(CO6):

1. Development of simple IR system for applications like social network analysis, recommender systems, etc

Concept Map Information Retrieval includes 2. Query 3. Text 5. Web Information 1. Retrieval 4. Indexing Languages Operations Models and Searching Retrieval explains describes explains uses includes 1.1 Basic Concepts 2.1 Keyword 3.1 Data Standards 4.1 Inverted Files 5.1 Search Engines 1.2 Semi-structured based querving and Quality 4.2 Suffix Trees 5.2 Web Crawling and unstructured text 2.2 Query 3.2 Preprocessing 4.3 Boolean Queries 5.3 Link Analysis 1.3 Retrieval Process Operations 3.3 Categorization 4.4 Sequential 5.4 Page Ranking 1.4 Classic Information 2.3 Relevance 3.3.1 NB classifier Searching Retrieval Models Feedback 3.3.2 Spam filtering 4.5 Pattern Matching 1.4.1 Boolean Model 2.4 Local and 3.4 Clustering 4.6 Structural Oueries 1.4.2 Vector Model Global Analysis includes 3.4.1 k-means includes 4.7 Compression 1.4.3 Probabilistic Model clusterina 1.4.4 Vector Space Model 3.4.2 Hierarchical 1.4.6 Latent Semantic agglomerative clustering Indexing model 3.5 Text summarization 5.5 Social Network 5.6 Recommender 1.4.7 Bayesian Networks Analysis Systems 1.5 Retrieval Evaluation 5.5.1 Characteristics 5.6.1 Collaborative 5.5.2 Graph Models Filtering 5.5.3 Strong and 5.6.2 Content based Weak ties recommendation 5.5.4 Powe Law 5.6.3 Personalization 5.6.4 Search Advertising

Syllabus

Retrieval Models Basic Concepts – Nature of unstructured and semi-structured text - Retrieval Process – Classic Information Retrieval Models – Boolean Model, Vector Model, Probabilistic Model, Vector Space Model, Latent Semantic Indexing model, Bayesian Networks - Retrieval Evaluation

Query Languages Key Word based Querying – Query Operations – User Relevance Feedback – Local and Global Analysis

Text Operations Data Standards and Data Quality - Legal, Policy and Ethics - Preprocessing - Categorization - Naïve Bayes Models, Spam Filtering - Clustering - k-means clustering, Hierarchical agglomerative clustering - Text summarization

Indexing and Searching Inverted files – Suffix trees - Boolean Queries – Sequential Searching – Pattern Matching - Structural queries - Compression

Web Information Retrieval Search Engines – Web Crawling – Link analysis – Page Ranking – Social Network Analysis - Real world network datasets – Characteristics – Graph Models - Strong and Weak ties –Power Law

Recommender Systems Collaborative Filtering – Content-based recommendation - Personalization – Search Advertising

Learning Resources

- 1. Ricardo Baeza-Yates, BerthierRibeiro-Neto, Modern Information Retrieval, Pearson Education, 2nd edition, 2011.
- 2. C. Manning, P. Raghavan, and H. Schutze, Introduction to Information Retrieval, Cambridge University Press, 2008.
- 3. NPTEL course Social Networks by Prof. Sudhersanlyengar, IIT Ropar. https://swayam.gov.in/nd1_noc19_cs66/preview https://nptel.ac.in/courses/106106169/

Course C	Contents and Lecture Schedule			
Module No.	Topic	No. of Hours	Course Outcome	
1	Retrieval Models			
1.1	Basic Concepts	1]	
1.2	Nature of unstructured and semi-structured text	'		
1.3	Retrieval Process	1		
1.4	Classic Information Retrieval Models	1		
1.4.1	Boolean Model	'	CO1, CO2	
1.4.2	Vector Model	1	001,002	
1.4.3	Probabilistic Model	1]	
1.4.4	Vector Space Model	1]	
1.4.5	Latent Semantic Indexing model	1]	
1.4.6	Bayesian Networks	1]	
1.5	Retrieval Evaluation	1]	
2	Query Languages		CO2	
2.1	Key Word based Querying	1		
2.2	Query Operations	1		

	Total Lecture Hours	36	
5.6.4	Search Advertising		
5.6.3	Personalization	1	
5.6.2	Content-based recommendation	1	CO6
5.6.1	Collaborative Filtering	1	
5.6	Recommender Systems	1	
5.5.4	Power Law	1	
5.5.3	Strong and Weak ties	1	7
5.5.2	Graph Models	1	
5.5.1	Characteristics	1	
5.5	Social Network Analysis	1	CO5, CO6
5.4	Page Ranking	1	005 006
5.3	Link analysis		
5.2	Web Crawling	1	
5.1	Search Engines		
5	Web Information Retrieval		
4.7	Compression	1	
4.6	Structural queries		
4.5	Pattern Matching	1	
4.4	Sequential Searching	1	CO2,CO3
4.3	Boolean Queries	1	000.005
4.2	Suffix trees	1	
4.1	Inverted files	1	+
4	Indexing and Searching	•	
3.5	Text summarization	 1	-
3.4.2	Hierarchical agglomerative clustering	<u>'</u> 1	
3.4.1	k-means clustering	<u>.</u> 1	_
3.4	Clustering	<u>·</u> 1	
3.3.2	Spam Filtering	<u>'</u> 1	CO4
3.3.1	Naïve Bayes Models	1	- 004
3.3	Categorization		
3.1	Data Standards and Data Quality - Legal, Policy and Ethics Preprocessing	1	
3	Text Operations		
2.4	Local and Global Analysis	11	
2.3	User Relevance Feedback		

Course Designers:

A.M. Abirami
 A. Sheik Abdullah

abiramiam.@tce.edu
asait@tce.edu

18ITPD0	DISTRIBUTED APPLICATION	Category	L	Т	Р	Credit
	DEVELOPMENT	PE	3	0	0	3

Preamble

This course helps the students to understand various aspects that must be considered while designing and developing a distributed application. This course also provides necessary insights into various design patterns, frameworks, tools and technologies that could be leveraged for the development of Distributed applications

Prerequisite

Basic knowledge in Application development

Course Outcomes

On the successful completion of the course students will be able to

CO Number	Course Outcome Statement	Weightage*** in %
number		III %
CO1	Explain the concepts, components and key features of multi tier application architectures	10
CO2	Review various design patterns available for developing distributed applications	10
CO3	Solve challenges in co-ordinating distributed transactions using appropriate techniques and algorithms.	20
CO4	Use appropriate patterns for the design of distributed systems subject to specific design and performance constraints.	20
CO5	Perform Serverless application development with distributed databases such as Cassandra, DynamoDB at the backend	20
CO6	Develop and deploy applications using distributed frameworks such as Apache Zookeeper, Consul and Openwhisk	20

^{***} Weightage depends on Bloom's Level, number of contact hours,

CO Mapping with CDIO Curriculum Framework

CO	TCE	Learr	ning Domair	n Level	CDIO Curricular Components
#	Proficiency	Cognitive	Affective	Psychomotor	(X.Y.Z)
	Scale			-	
CO1	TPS2	Understand	Respond	Guided	1.3, 2.3.1, 4.3.2
				Response	
CO2	TPS2	Understand	Respond	Guided	1.3, 2.2.2
				Response	
CO3	TPS3	Apply	Value	Mechanism	1.3, 2.1.5, 3.1.2, 4.4.1, 4.5.3
CO4	TPS3	Apply	Value	Mechanism	1.3, 3.1.2, 4.3.3, 4.4.1,4.5.3
CO5	TPS3	Apply	Value	Mechanism	1.3, 2.1, 3.1.2, 4.3.2, 4.5.3
CO6	TPS3	Apply	Value	Mechanism	1.3, 2.4.6, 3.1.2, 3.2.3, 4.5.3

Mapp	ing w	ith Pr	ogran	nme (Dutco	mesa	nd Pr	ogram	ıme S	pecific	C Outco	omes
C_{00}												

Cos	PO1	PO2	PO3	PO4	PO5	PO6	PO7	PO8	PO9	PO10	PO11	PO12	PSO1	PSO2	PSO3
CO1	М	L											L		
CO2	М	L											L		
CO3	S	М	L										M		
CO4	S	М	Ш		S			S	S	S		١	М	М	M
CO5	S	М	L		S			S	S	S		L	M	М	M
CO6	S	М	L		S			S	S	S		L	M	М	M

S- Strong; M-Medium; L-Low

AssessmentP	AssessmentPattern: Cognitive Domain						
Cognitive	ContinuousAssessm Assignment Cognitive entTests				Terminal		
Levels	1	2	3	1	2	3	Examinati
							on
Remember	30	10	10	ı	-	-	10
Understand	50	30	30	20	20	20	30
Apply	20	60	60	80	80	80	60
Analyse	1		ı	ı	-	-	-
Evaluate	-		-	-	-	-	-
Create	-		-	-	-	-	-

Assignments may be used to evaluate CO3, CO4, CO5 and CO6

AssessmentPattern: Psychomotor						
Psychomotor Skill	Miniproject/Assignment/Practical Component					
Perception	-					
Set	-					
Guided Response	20					
Mechanism	80					
Complex Overt Responses	-					
Adaptation	-					
Origination	-					

Sample Questions for Course Outcome Assessment**

Course Outcome1(CO1):

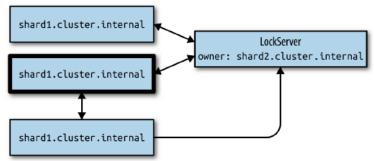
- 1. Review the differences and similarities between Cluster, Grid and Cloud
- 2. List the advantages of Serverless and Microservices architecture
- 3. Summarize the cluster and cloud computing concepts.

Course Outcome2(CO2):

- 1. Identify the differences between Single Node Patterns and Serving Patterns
- 2. Describe the use of Ambassadors and Adapters
- 3. Explain sharding a service using ambassadors

Course Outcome3(CO3):

- 1. Demonstrate implementation of synchronization and ownership in an distributed application
- 2. Consider the sharding scenario as in the below diagram, Predict the Ownership complications that may arise. Present alteast two cases



3. Show that Byzantine agreement can be reached for three generals, with one of them faulty, if the generals digitally sign their messages.

Course Outcome 4 (CO4):

how the steps for building simple PaaS application using Side car Patterns
 emonstrate creation of replicated services and load balancer using Kubernetes
 resent the steps for deploying an Ambassador and Memcache for a Sharded Cache

Course Outcome 5 (CO5):

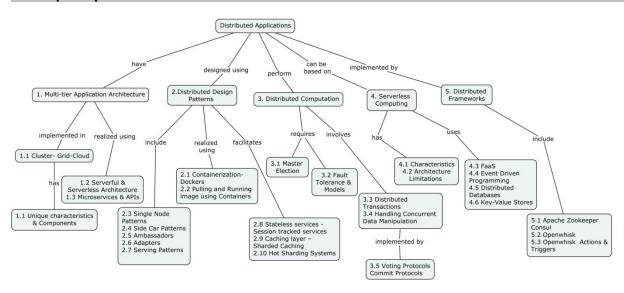
- 1. Demonstrate Function-as-a-Service(Faas) model with suitable example
- 2. Present the steps to configure Openwhisk functions ad trigger the same using events.
- 3. Consider that there is an application requirement to implement set of actions based on voice commands. Illustrate the design and basic components of the design in both Serverful and Serverless computing paradigms

Course Outcome6 (CO6):

Course Outcome 6 may be evaluated through assignment which may be based on – but not limited to - the following areas

- 1. Implementing concurrency in a distributed application using Apache Zookeeper
- 2. Creating Static Web pages using S3
- 3. Moving existing web applications to Serverless framework

Concept Map



Syllabus

Multi-Tier Application Architectures - Characteristics – Components – Cloud Computing – Cluster Computing – Grid Computing - Serverful Application Architectures – Serverless Application Architectures – Microservices – APIs

Distributed Design Patterns - Containerization - Docker - Pulling and Running image using Containers - Single Node Patterns - Sidecar Patterns - Ambassadors - Sharding Services - Service Brokering - Adapters - **Serving Patterns -** Stateless services - Session tracked services - Caching layer - Sharded Caching - Hot Sharding systems

Distributed Computation – Master Election –-Fault Tolerance - Fault Models –Distributed database concepts: Distributed Transactions-Handling Concurrent Data Manipulation - Commit Protocols – Voting Protocols

Serverless Computing - Serverless Computing - Serverless Platform Architecture - Characteristics - Event driven Programming - Function-as-a-Service - Limitations - Challenges - Serverless Databases - Key-Value Store Overview - Case Study on AWS Lambda - S3.

Deployment Frameworks: Apache Zookeeper – Consul - Openwhisk Architecture – Programming Model – Actions – Triggers and Rules – Sample Applications

Learning Resources

- Brendon Burns, "Designing Distributed Systems", OReilly Publication, First Edition, 2018
- 2. Andrew S. Tanenbaum, Maarten Van Steen, "Distributed Systems: Principles and Paradigms", PearsonEducation, Third Edition, 2017
- 3. George Coulouris, Jean Dollimore, Tim Kindberg, Gordon Blair, "Distributed Systems: Conceptsand Design", Pearson Education, Fifth Edition, 2017
- 4. MaddieStaggler "Beginning Serverless Computing: Developing with Amazon Web Services, Microsoft Azure and Google Cloud Apress, 2018
- 5. Creating Serverless Application in Openwhisk https://thenewstack.io/hands-guide-creating-first-serverless-application-apache-openwhisk/
- 6. Openwhisk Tutorial https://github.com/apache/openwhisk-tutorial/blob/master/README.md
- 7. Openwhisk Documentation https://openwhisk.apache.org/documentation.html

Course Contents and Lecture Schedule

Module No	Topic	No. of Lectures	Course Outcomes
1	Multi-Tier Application Architectures		
1.1	Cloud- Cluster- Grid – Characteristics and Components	2	CO1
1.2	Serverful and Serverless Application Architectures	1	CO1
1.3	Microservices and APIs	1	CO1
2	Distributed Design Patterns		
2.1	Containerization – Dockers	1	CO4
2.2	Pulling and Running image using Containers	1	CO4
2.3	Single Node Patterns	1	CO2
2.4	Sidecar Patterns	1	CO2
2.5	Ambassadors	1	CO2
2.6	Adapters	1	CO2
2.7	Serving Patterns	1	CO2
2.8	Stateless services - Session tracked services	1	CO4
2.9	Caching layer – Sharded Caching	1	CO4
2.10	Hot Sharding systems	1	CO4
3	Distributed Computation		
3.1	Master Election	2	CO3

	Total Lectures	36	
5.3	Actions ,Triggers and Rules, Sample Applications	2	CO6
5.2	Openwhisk Architecture – Programming Model	2	CO6
5.1	Apache Zookeeper, Consul	2	CO6
5	Deployment Frameworks		
4.7	Case Study on AWS Lambda – S3	2	CO5
4.6	Key- Value stores	1	CO5
4,5	Distributed Serverless Databases	1	CO5
4.4	Event Driven programming	2	CO5
4.3	Function-as-a-service	2	CO5
4.2	Serverless Platform Architecture – Characteristics – Limitations	1	CO5
4.1	ServerfulvsServerless Computing – Characteristics	1	CO5
4	Serverless Computing		
3.5	Commit Protocols – Voting Protocols	2	CO3
3.4	Handling Concurrent Data Manipulation	1	CO3
3.3	Distributed database concepts: Distributed Transactions	1	CO3
3.2	Fault Tolerance - Fault Models	2	CO4

Course Designers:

1. Dr.S.Padmavathi spmcse@tce.edu

2. Mrs.S.Thiruchadai Pandeeswari <u>eshwarimsp@tce.edu</u>

18ITPE0	FOG COMPUTING	Category	L	Т	Р	Credit
		PE	3	0	0	3

Preamble

This course aims at providing students with the necessary fundamental concepts and knowledge on technologies that will enable them to explore the fog computing paradigm and apply the same in their prospective projects in the domains of IoT, 5G, Industry 4.0 and Stream Analytics.

Prerequisite

- 18IT430-Computer Networks
- 18IT610 Cloud Computing

Course Outcomes

On the successful completion of the course students will be able to

CO	Course Outcome Statement	Weightage***
Number		in %
CO1	Explain the concepts, characteristics and architecture of Fog Computing paradigm.	8
CO2	Recognize the enabling technologies of fog computing such as Software Defined Networking, Network function virtualization and Containerization.	6
CO3	Demonstrate the application of software definition in the networking for fog computing.	19
CO4	Select the appropriate Orchestration framework for a fog based application	28
CO5	Identify the suitable communication technologies and execution management functions of fog computing middleware based on the given design goal.	22
CO6	Experiment with the use cases of fog computing in IoT and 5G systems	17

CO Mapping with CDIO Curriculum Framework

CO	TCE	Learn	ing Domain	Level	CDIO Curricular Components
#	Proficiency	Cognitive	Affective	Psychomotor	(X.Y.Z)
	Scale	_			
CO1	TPS2	Understand	Respond	Guided	1.3
				Response	
CO2	TPS2	Understand	Respond	Guided	1.3,2.3.1,3.1.1,3.2.4
				Response	
CO3	TPS3	Apply	Value	Mechanism	1.3, 2.4.5, 2.4.6, 2.5.1, 3.1.1,
					3.2.1 – 3.2.6, 4.5.3, 4.5.5
CO4	TPS4	Analyse	Organise	Complex	1.3, 2.4.5, 2.4.6, 3.2.1 -3.2.6,
				Overt	4.3.1, 4.3.2
				Response	
CO5	TPS3	Apply	Value	Mechanism	1.3, 2.4.5, 2.4.6, 2.5.1, 3.1.1,
					3.2.1 – 3.2.6, 4.5.3, 4.5.5
CO6	TPS3	Apply	Value	Mechanism	1.3, 2.4.5, 2.4.6, 2.5.1, 3.1.1,
					3.2.1 – 3.2.6, 4.5.3, 4.5.5

Марр	Mapping with Programme Outcomes and Programme Specific Outcomes														
Cos	РО	РО	РО	РО	РО	РО	РО	РО	РО	РО	РО	РО	PS	PSO	PS
	1	2	3	4	5	6	7	8	9	10	11	12	01	2	O3
CO1	М	L											L		
CO2	М	L											L		
CO3	S	М	L		L				∟	L		L	М	┙	L
CO4	S	S	М	L					S	М		L	S		L
CO5	S	М	L		М	L	Ĺ	S	(C)	М	Ĺ	М	М	М	М
CO6	S	М	Ĺ		S	L	Ĺ	S	S	М	L	М	М	М	M

S- Strong; M-Medium; L-Low

AssessmentP	AssessmentPattern: Cognitive Domain										
Cognitive	Δ		tinuous ment Tests		Assignme	ent	Terminal				
Levels	1	2	3	1	2	3	Examinati				
							on				
Remember	20	20	10	-	-	-	20				
Understand	50	20	30	-	-	-	20				
Apply	30	40	40	100	100	-	50				
Analyse	-	20	20	-	-	100	10				
Evaluate	-	-	-	-	-	-	-				
Create	-	-	-	-	-	-	-				

Assessment Pattern: Psychomotor								
Psychomotor Skill	Miniproject/Assignment/Practical Component							
Perception	-							
Set	-							
Guided Response	30							
Mechanism	50							
Complex Overt Responses	20							
Adaptation	-							
Origination	-							

Sample Questions for Course Outcome Assessment

Course Outcome 1(CO1):

- 1. Describe the main characteristics of fog nodes.
- 2. Explain the fog reference architecture.
- 3. Discuss the significance of fog computing compared to cloud computing

Course Outcome 2(CO2):

- 1. How exactly containers are different from Hypervisor Virtualization (vsphere)? What Are The Benefits?
- 2. How Cloud Automation Overtake Containerization?
- 3. Discuss the problems that NFV (Network Functions Virtualization) addresses

Course Outcome 3(CO3):

- Assume a chain of community colleges are linked by a MAN. A single campus might use a CAN (Campus Area Network), but the entire academic institution use a MAN to track students' progress across different classrooms and majors. Show what are the shortcomings the network is expected to suffer from? Select some SDN features you will adapt to rectify the identified problem.
- 2. An enterprise wants to set up a Data Center for its global operation, Provide a solution to implement it using SDN. Judge the effects of virtualization and its adaptability in Data Center Innovation and related issues.
- 3. Choose the best routing algorithm that can be exploited for topology abstraction and Point out a suitable example.

Course Outcome 4 (CO4):

- 1. Categorize the design patterns in orchestration.
- 2. Differentiate typed message and un-typed message in orchestration.
- 3. Select asuitable fog based Orchestration framework for health care application.

Course Outcome 5 (CO5):

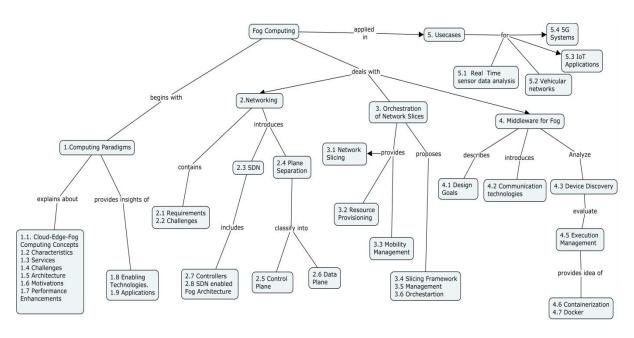
- 1. Sketch the taxonomy of network-aware VM/VNF Management in software-defined Clouds.
- 2. Show the network slice management in Fog computing architecture.
- 3. Prepare a system model with edge and fog devices for vehicular network.

Course Outcome 6(CO6):

CO6 would be evaluated through Assignments and Miniproject that may include but not limited to the following topics

- 1. Smart Nutrition monitoring system
- 2. Fog as a Data Analytics Engine
- 3. Fog in Health Monitoring
- 4. Smart City Applications
- 5. Fog in Vehicular Networks
- 6. Smart Surveillance systems
- 7. Intelligent Transportation systems

Concept Map



Syllabus

Computing Paradigms: Cloud vs Fog vs Edge computing Concepts - Characteristics-Services - Challenges - Fog Computing Architecture - Motivations - Performance Enhancements - Enabling Technologies - Fog based applications.

Networking for Fog: Fog networking requirements - Challenges - Software Definition of Networks - Plane Separation - Control Plane - Data Plane - SDN Controllers - SDN Enabled Fog Architecture - Case Study

Orchestration of Network Slices: Network Slicing - Resource provisioning- Mobility Management - Generic Slicing framework - Slicing Management and Orchestration - State of the art Orchestration frameworks

Middleware for Fog: Design Goals - Communication Technologies - Device Discovery - Context Monitoring - Execution Management - Containerization - Docker Container Orchestration

Fog - Use cases: Fog based real time sensor data analysis - Vehicular Networks - IoT Applications - 5G systems

Learning Resources

- 1. Buyya, Rajkumar, and SatishNarayanaSrirama, eds. Fog and edge computing: principles and paradigms. Wiley, 2019.
- 2. Mahmood, Zaigham, ed. Fog Computing: Concepts, Frameworks and Technologies. Springer, 2018.
- 3. Rahmani, Amir M., et al., eds. Fog computing in the internet of things: Intelligence at the edge. Springer, 2017.
- 4. Alenezi, Mamdouh, KhaledAlmustafa, and KhalimAmjadMeerja. "Cloud based SDN and NFV architectures for IoT infrastructure." Egyptian Informatics Journal 20.1 (2019): 1-10.
- 5. Manzalini, Antonio, CagatayBuyukkoc, Prosper Chemouil, SlawomirKuklinski, Franco Callegati, Alex Galis, Marie-PauleOdini et al. "Towards 5g software-defined ecosystems." IEEE, Software Defined Networks Whitepaper, 2016.
- 6. Chiang, Mung, and Tao Zhang. "Fog and IoT: An overview of research opportunities." IEEE Internet of Things Journal 3, no. 6: 854-864, 2016.

7. https://www.openfogconsortium.org/resources/

Course C	Contents and Lecture Schedule		
Module	Topic	No. of	Course
No.	·	Hours	Outcome
1	Computing Paradigms		
1.1	Cloud vs Fog vs Edge computing Concepts	1	CO1
1.2	Characteristics		
1.3	Services		
1.4	Challenges	1	CO1
1.5	Fog Computing Architecture		
1.6	Motivations	1	CO1
1.7	Performance Enhancements		
1.8	Enabling Technologies	1	CO2
1.9	Fog based applications		
2	Networking for Fog		
2.1	Fog Networking requirements	1	CO2
2.2	Challenges		002
2.3	Software Definition of Networks	1	
2.4	Plane Separation	1	
2.5	Control Plane	1	CO3
2.6	Data Plane	1	
2.7	SDN Controllers	1	
2.8	SDN Enabled Fog Architecture	1	CO3
2.9	Case Study	1	CO3
3	Orchestration of Network Slices		
3.1	Network Slicing	1	CO4
3.2	Resource provisioning	2	-
3.3	Mobility Management	2	
3.4	Generic Slicing framework	2	CO4
3.5	Slicing Management and Orchestration	2	1
3.6	State of the art Orchestration frameworks	<u></u> 1	
4	Middleware for Fog	<u> </u>	
4.1	Design Goals	1	CO5
4.2	Communication Technologies	1	1
4.3	Device Discovery	1	1
4.4	Context Monitoring	1	1
4.5	Execution Management	2	1
4.6	Containerization	1	1
4.7	Docker Container Orchestration	1	1
5	Fog - Use cases		
5.1	Fog based real time sensor data analysis	1	CO6
5.2	Vehicular Networks	2	1
5.3	IoT Applications	2	1
5.4	5G systems	1	1
	Total Lectures		36

Course Designers:

1. Dr.S.Padmavathi spmcse@tce.edu

2. Mrs. C.Santhiya csit@tce.edu

18ITPF0	SOFTWARE DEFINED NETWORKS	Category	L	Т	Р	Credit
		PE	3	0	0	3

Preamble

This course presents the architecture, fundamental mechanisms and technical challenges of the emerging software-defined networking (SDN) paradigm. Also, this course introduces necessary tools and technologies required to develop SDN based applications.

Prerequisite

18IT430 - Computer Networks

Course Outcomes

On the successful completion of the course students will be able to

СО	Course Outcome Statement	Weightage***
Number		in %
CO1	Recognize the need for SDN in Cloud, Fog, IOT and Big Data	10
	Applications	
CO2	Summarize plane separation and implementation approaches	20
CO3	Examine traditional and SDN based Network topological	20
	information abstraction approaches	
CO4	Implement Controller- Switch Communication using OpenFlow	10
CO5	Use Controller and Switch Implementations for realizing SDN	20
	based applications	
CO6	Enhance Datacenter Networks, Campus Networks, Hospitality	20
	Networks, Mobile Networks using SDN Concepts	

CO Mapping with CDIO Curriculum Framework

CO IVIA	ipping with C	DIO Curricuit	illi Fraillew	OIK	
CO	TCE	Learr	ning Domair	n Level	CDIO Curricular Components
#	Proficiency	Cognitive	Affective	Psychomotor	(X.Y.Z)
	Scale			-	
CO1	TPS2	Understand	Respond	Guided	1.3, 2.3.1, 2.1.1
				Response	
CO2	TPS2	Understand	Respond	Guided	1.3, 2.3.1, 2.1.5
				Response	
CO3	TPS3	Analyze	Organize	Complex	1.3, 2.2.2, 4.5.3
				Overt	
				Response	
CO4	TPS3	Apply	Value	Mechanism	1.3, 2.3.1, 4.5.3
CO5	TPS3	Apply	Value	Mechanism	1.3, 2.3.1 3.1.2, 4.3.2
CO6	TPS3	Apply	Value	Mechanism	1.3, 2.1.1, 2.1.5, 3.1.2,
					3.2.3,4.3.2, 4.5.3

Mapping with Programme Outcomes and Programme Specific Outcomes

			- J												
Cos	PO1	PO2	PO3	PO4	PO5	PO6	PO7	PO8	PO9	PO10	PO11	PO12	PSO1	PSO2	PSO3
CO1	М	L											L		
CO2	М	L											Г		
CO3	S	S	M	L									S		
CO4	S	М	L		S			S	S	S			M		
CO5	S	М	L		S			S	S	S			M	М	М
CO6	S	М	L		S			S	S	S		L	M		S

S- Strong; M-Medium; L-Low

Assessment Pattern: Cognitive Domain										
Cognitive	А		tinuous ment Tests	A	Terminal					
Levels	1	2	3	1	2	3	Examinati on			
Remember	20	20	10	30	-	-	10			
Understand	40	20	30	70	-	20	30			
Apply	40	40	60	-	40	80	40			
Analyse	-	20	-	-	60	-	20			
Evaluate	-		-	-	-	-	-			
Create	-		-	-	-	-	-			

CO3, CO5 and CO6 may be evaluated using Miniproject/Assignments

Assessment Pattern: Psychomotor									
Psychomotor Skill	Miniproject /Assignment/Practical Component								
Perception	-								
Set	-								
Guided Response	20								
Mechanism	80								
Complex Overt Responses	-								
Adaptation	-								
Origination	-								

Sample Questions for Course Outcome Assessment**

Course Outcome 1(CO1):

- 1. Describe the role of SDN in facilitating VM Mobility
- 2. Outline the various motivations for Software definition of Networks
- 3. Identify the shortcomings of traditional Networks in the context of Modern technologies such as Big data and IoT.

Course Outcome 2(CO2):

- 1. Identify the differences between traditional Networks and Software Defined Networks
- 2. Review the fundamental traits of Software Defined Networks
- 3. Recognize the control functions of traditional switches and SDN Controller

Course Outcome 3(CO3):

- 1. Employ Ping/trace route commands and devise a suitable algorithm Network topology abstraction given that you have access to a DNS Server's database
- 2. How an routing algorithm can be exploited for topology abstraction and Point out a suitable example
- 3. Relate the abstract idea of Traffic Engineering Databases presented in ALTO into an application offering routing information as a service using SDN concepts

Course Outcome 4 (CO4):

- Present the treatment meted out to data packets in Openflow switches with detailed flow of messages in three different cases
 - a) Matching flow is found
 - b) Matching flow entry not found
 - c) The packet has to be dropped
- 2. Show the initiation of communication between Controller and Switch

3. Use appropriate Openflow messages and demonstrate modification of an existing flow entry

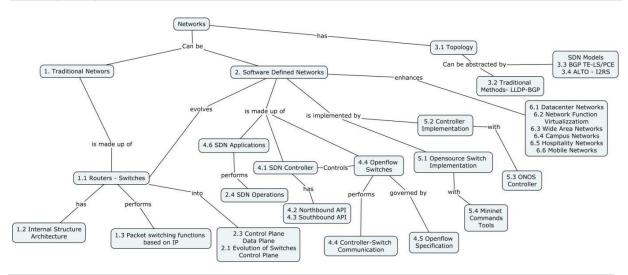
Course Outcome 5 (CO5):

- 1. Demonstrate the unique characteristics of OpenFlow 1.0, 1.1, 1.2 and 1.3?
- 2. Experiment with messaging between controller and switch using OpenFlow.
- 3. Illustrate the Controller Programming Flow Table for the given network.

Course Outcome 6(CO6):

- 1. Implement Network Captive portals in campus Networks
- 2. Demonstrate traffic suppression in Hospitality Networks with SDN
- 3. An online retail company wants to set up a Data center for its global operation, Provide a solution to implement it using SDN. Illustrate the concept of virtualization and its adaptability in Data Center Innovation and related issues

Concept Map



Syllabus

Fundamentals of Traditional Networks - Routers – Switches - Internal Structure and Architecture- Packet Switching Functions - IP

Fundamentals of SDN - Evolution of Switches and Control planes – Motivations and Challenges of SDN –Plane Separation - Control Plane Functions-Data Plane Functions – SDN Operation and Devices

Network Topology and Topological Information Abstraction - Network Topology - Traditional Methods-LLDP-BGP-TE/LS- PCE- ALTO-I2RS

SDN APIs - SDN Controller – Northbound APIs – Southbound APIs – Openflow Switches - Controller Switch Communication: OpenFlow - Overview, Basics and Limitations – SDN Applications

SDN Implementations— SDN Open source switch Implementation— Controller Implementations — ONOS Controller — Mininet — Mininet Commands - Tools.

SDN Usecases –SDN in Data Center Networks, NFV vs SDN, Wide Area Networks, Campus Networks, Hospitality Networks, Mobile Networks

Learning Resources

 Paul Goransson and Chuck Black – Software Defined Networks-A Comprehensive Approach – Morgan Kaufmann. - 2016 – Second Edition

- 2. Thomas D Nadeau and ken Gray- "SDN"- O'Reilly publication- First Edition- 2014
- 3. Road to SDN http://queue.acm.org/detail.cfm?id=2560327
- 4. Routing Control http://www.cs.princeton.edu/~jrex/papers/rcp-nsdi.pdf
- 5. ONOS https://onosproject.org/
- 6. Open Networing https://www.opennetworking.org/onos/

Course Contents and Lecture Schedule

Module No	Торіс	No. of Lectures	Course outcome
1	Fundamentals of Traditional Networks		
1.1	Routers – Switches	2	CO1
1.2	Internal Structure and architecture	1	
1.3	Packet Switching Functions - IP	1	
2	Fundamentals of SDN		
2.1	Evolution of Switches and Control planes	1	CO2
2.2	Motivations and Challenges of SDN	1	_
2.3	Plane Separation Control Plane Functions Data Plane Functions	2	
2.4	SDN Operation and Devices	1	
3	Network Topology and Topological Information	Abstraction	CO3
3.1	Network Topology	2	
3.2	Traditional Methods- LLDP	2	
3.3	BGP - TE/LS- PCE	1	
3.4	ALTO - I2RS Topology	1	
4	SDN APIs		
4.1	SDN Controller	1	CO4
4.2	Northbound APIs	1	
4.3	Southbound APIs	1	
4.4	Openflow Switches Controller Switch Communication	2	
4.5	OpenFlow Specification	2	
4.6	SDN Applications	1	
5	SDN Implementation		
5.1	SDN Open source switch Implementation	1	CO5
5.2	Controller Implementations	2	
5.3	ONOS Controller	2	
5.4	Mininet – Mininet Commands - Tools	2	
6	SDN Use cases		CO6
6.1	SDN in Data Center Networks	1	
6.2	NFV vs SDN	1	
6.3	Wide Area Networks	1	
6.4	Campus Networks	1	
6.5	Hospitality Networks	1	

6.6	Mobile Networks	1	
	Total Lectures	36	

Course Designers:

S.Thiruchadai Pandeeswari eshwarimsp@tce.edu
 K. Indira kiit@tce.edu



CURRICULUM AND DETAILED SYLLABI FOR

B.Tech. INFORMATION TECHNOLOGY DEGREE PROGRAMME

PROGRAMME ELECTIVES

FOR THE STUDENTS ADMITTED IN THE ACADEMIC YEAR 2018-19 ONWARDS

THIAGARAJAR COLLEGE OF ENGINEERING

(A Government Aided ISO 9001:2008 certified Autonomous Institution affiliated to Anna University)

MADURAI – 625 015, TAMILNADU

Phone: 0452 – 2482240, 41 Fax: 0452 2483427 Web: <u>www.tce.edu</u>

THIAGARAJAR COLLEGE OF ENGINEERING: MADURAI – 625 015 B.Tech. Information Technology Degree Programme

List of Electives

(For the candidates admitted from 2018-19 onwards)

COURSE CODE	COURSE NAME
18ITPG0	Service Oriented Computing

PE : Program Elective

Note:

1 Hour Lecture is equivalent to 1 credit

2 Hours Tutorial is equivalent to 1 credit

2 Hours Practical is equivalent to 1 credit



18ITPG0	SERVICES ORIENTED COMPUTING	Category	L	Т	Р	Credit
		PE	3	0	0	3

Preamble

This course provides understanding on architectural styles such as SoA, RESTful and Microservices that are used to develop software applications as services that are autonomous and platform independent. Also, insights into the tools such as Docker containers and Kubernetes is provided for deploying and managing the microservices are provided.

Prerequisite

Nil

Course Outcomes

On the successful completion of the course students will be able to

CO	Course Outcome Statement	Weightage***
Number		in %
CO1	Explain Monolith, RESTful and Microservices architectural styles for web based application development	10
CO2	Develop web services using standards such as SOAP over HTTP, WSDL, UDDI and BPEL	10
CO3	Build APIs and access resources using RESTful architecture	20
CO4	Evolve single function modules from a monolith software and develop them as microservices using Microservices architecture	20
CO5	Containerize an application by creating Docker config files and build processes to produce all the necessary Docker images	20
CO6	Use Kubernetes to manage deploying, scaling, and updating applications	20

^{***} Weightage depends on Bloom's Level, number of contact hours,

CO Ma	CO Mapping with CDIO Curriculum Framework											
CO	TCE	Lea	rning Doma	in Level	CDIO Curricular							
#	Proficiency Scale	Cognitive	Affective	Psychomotor	Components (X.Y.Z)							
CO1	TPS2	Understand	Respond	Guided Response	1.2,2.3.1,2.3.2							
CO2	TPS3	Apply	Value	Mechanism	1.3, 2.1.1, 2.1.2, 2.4.5, 2.4.6,2.5, 4.1, 4.5.3							
CO3	TPS3	Apply	Value	Mechanism	1.3, 2.1.1, 2.1.2, 2.4.5, 2.4.6,2.5, 4.1, 4.5.3							
CO4	TPS4	Analyze	Organize	Complex Overt Responses	1.3, 2.1.1, 2.1.2, 2.4.5, 2.4.6,2.5, 3.1, 3.2, 4.1, 4.5.3							
CO5	TPS3	Apply	Value	Mechanism	1.3, 2.1.1, 2.1.2, 2.4.5, 2.4.6,2.5, 4.1, 4.5.3							
CO6	TPS3	Apply	Value	Mechanism	1.3, 2.1.1, 2.1.2, 2.4.5, 2.4.6,2.5, 4.1, 4.5.3							

Mapping with Programme Outcomes and Programme Specific Outcomes

Cos	PO1	PO2	PO3	PO4	PO5	P06	PO7	PO8	PO9	PO10	PO11	PO12	PSO1	PSO2	PSO3
CO1	М	L											L		
CO2	S	М	L		L			L	S	S		S	М	L	М
CO3	S	М	L		L			L	S	S		S	М	L	М
CO4	S	S	М	L	L			L	S	S		S	S	L	М
CO5	S	М	L		S			S	S	S		S	М	М	М
CO6	S	М	L		S			S	S	S		S	М	М	М

S- Strong; M-Medium; L-Low

Assessment Pattern: Cognitive Domain											
Cognitive	Continuous Assessment Tests						-	Assignme	Terminal		
Levels	1		2		3		1		2	3	Examination
Remember	20		-			-	-		-	-	-
Understand	20		20		20		-		-	-	10
Apply	60		60		70		10		10	10	70
Analyse	-		20		10			-	-	-	20
Evaluate		-		-		-		-	-	-	-
Create		-		-		-		-	-	-	-

CO2, CO3, CO4, CO5 and CO6 are evaluated by laboratory sessions/assignments Attainment of course outcome 6 is evaluated through mini project which involves design and development of simple applications in Distributed Framework.

Assessment Pattern: Psychomotor

7 to co como ne r attorni i cyono mo	
Psychomotor Skill	Miniproject /Assignment/Practical Component
Perception	-
Set	-
Guided Response	10
Mechanism	90
Complex Overt Responses	-
Adaptation	- -
Origination	-

Sample Questions for Course Outcome Assessment**

Course Outcome 1(CO1):

- 1. Describe about Monolith Architecture in the web application.
- 2. Discuss the drawbacks of Monolithic Architecture.
- 3. Summarize the importance of Monolithservices and Microservices.

Course Outcome 2(CO2):

- 1. Build a web service with a standardized way of including the address of the intended Recipient in SOAP headers.
- 2. Develop a Service Orchestration Engine (workflow) using WS-BPEL and implement Service composition. For example, a business process for planning business travels will invoke several services. This process will invoke several airline companies to check the airfare price and buy at the lowest price.
- 3. Generate WSDL file in the appropriate format for a interface computing currency exchange rate

Course Outcome 3(CO3):

- 1. Consider a resource at /students containing student details. Build the RESTful API so that it can be accessed using GET, PUT and DELETE methods
- 2. Use Jersey framework and compose RESTful services that adds, deletes and updates course information present at the location tce.edu/courses.
- 3. Consider the statelessness in RESTful webservices, and predict how the shortcoming can be overcome with caching at client end.

Course Outcome 4 (CO4):

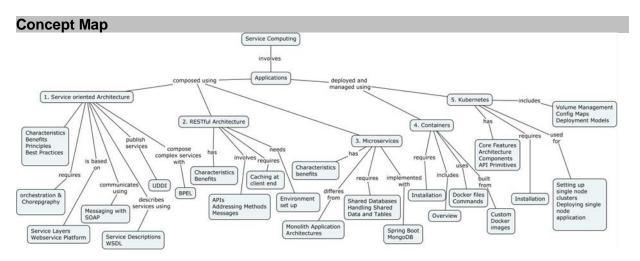
- 1. Enlist the best practices to create a standard URI for a web service
- 2. Examine the challenges you face while working Microservice Architectures
- 3. Construct an Arithmetic calculator application using microservice approach that includes two microservices, Addition Service and Subtraction Service

Course Outcome 5 (CO5):

- 1. Construct suitable Docker file for composing an image containing MySQL database on ubuntu OS
- 2. Show the steps for pulling a required image from docker hub and run it as a container
- 3. Demonstrate the process of loading dependencies for containerizing an application with appropriate commands

Course Outcome 6(CO6):

- 1. Use Kubernetes to manage deploying, scaling, and updating applications
- 2. Experiment with a multi-node cluster using Kuneadm
- 3. Demonstrate a Guest Book example on Kuernetes platform.



Syllabus

SoA - Characteristics of SOA, Benefits of SOA, Comparing SOA with Client-Server and Distributed architectures — Principles of Service Orientation – Service layers-Web Services Platform – Service descriptions – WSDL – Messaging with SOAP – Service discovery – UDDI – Service-Level Interaction Patterns – Orchestration and Choreography. SOA Best Practices

RESTful Architecture- Characteristics - Environment Setup- Messages- Building APIs Addressing Methods- Statelessness- Caching

Microservices – Key Characteristics- Benefits- SoA vs Microservices Architecture- Modeling Microservices from Monolith application - Shared Database - Handling Shared data and Tables - Implementation using spring boot - MongoDB connectivity - Testing - Deployment **Containers** – Containerization Overview - Docker - Installation - commands- Docker Image Management-Docker files - Building custom docker images -Best Practices

Kubernetes – Kubernetes Overview-Architecture-Components- Kubernetes API Primitives-Installing Kubernets-Setting Up a Single Node Kubernetes Cluster Using Minikube - Accessing Minikube - Kubernetes Building Blocks - Services-Deploying a Stand-Alone Application - Kubernetes Volume Management - ConfigMaps and Secrets-Ingress-Hosted Solutions and Deployment Models.

Learning Resources

- 1. Newman, Sam. Building microservices: designing fine-grained systems. " O'Reilly Media, Inc.", 2015.
- 2. Thomas Erl, Service Oriented Architecture: Concepts, Technology, and Design, Pearson Education, 2005
- 3. Kubernetes Basics https://kubernetes.io/docs/tutorials/kubernetes-basics/
- 4. Getting Started with Kubernetes https://kubernetes.io/docs/setup/learning-environment/minikube/

Course C	Course Contents and Lecture Schedule								
Module	Topic	No. of	Course						
No.		Hours	Outcome						
1.	SoA								
1.1	Characteristics - Benefits of SOA		CO2						
1.2	SOA vs Client-Server vs Distributed architectures -	2	CO1						
	Principles of Service Orientation								
1.3	Service layers -Web Services Platform		CO2						
1.4	Service descriptions – WSDL – Messaging with SOAP	2	CO2						
	Service discovery – UDDI								
1.5	Service-Level Interaction Patterns – Orchestration and	1	CO2						
	Choreography.								
1.6	SoA Best Practices								
2.	RESTful Architecture								
2.1	Characteristics - Environment Setup	2	CO3						
2.2	Using HTTP Messages	2	CO3						
2.3	Building APIs - Addressing Methods	2	CO3						
2.4	Statelessness- Caching	1	CO3						
3.	Microservices								
3.1	Key Characteristics- Benefits	1	CO4						
3.2	SoA vs Microservices Architecture	2	CO1						
3.3	Modeling Microservices from Monolith application	2	CO4						
3.4	Shared Database - Handling Shared data and Tables	1	CO4						
3.5	Implementation using spring boot - MongoDB	2	CO4						
	connectivity								
3.6	Testing - Deployment	1	CO4						
4.	Containers								
4.1	Containerization Overview	1	CO5						
4.2	Docker - Installation - commands	1	CO5						
4.3	Docker Image Management-Docker files	2	CO5						
4.4	Building custom docker images -Best Practices	2	CO5						
5	Kubernetes								
5.1	Kubernetes Overview-Architecture-Components	1	CO6						
5.2	Kubernetes API Primitives	1	CO6						
5.3	Kubernetes Installation	2	CO6						
5.4	Setting Up a Single Node Kubernetes Cluster Using	1	CO6						
	Minikube -Accessing Minikube								
5.5	Kubernetes Building Blocks - Services-Deploying a	2	CO6						

	Stand-Alone Application		
5.6	Kubernetes Volume Management - ConfigMaps and Secrets	1	CO6
5.7	Ingress-Hosted Solutions and Deployment Models.	1	CO6
	Total Hours	36	

Course Designers:

1. K. Indira kiit@tce.edu

2. S.Thiruchadai Pandeeswari eshwarimsp@tce.edu

B.Tech Information Technology 2018-19

18ITPH0	COMPUTER VISION	Category	L	Т	Р	Credit
		PE	3	0	0	3

Preamble

This course provides an introduction to computer vision including fundamentals of image formation, camera imaging, depth estimation, geometry, feature extraction, segmentation, motion estimation and tracking. The course also develops applications that include finding known models in images, depth recovery from stereo, camera calibration, image stabilization, automated alignment, tracking, boundary detection, and recognition.

Prerequisite

NII

Course Outcomes

On the successful completion of the course students will be able to

CO	Course Outcome Statement	Weightage***		
Number		in %		
CO1	Explain the basics of image processing and formation techniques	12		
CO2	Experiment the camera depth estimation and calibration	20		
CO3	Illustrate various feature extraction techniques like edge, corner,	20		
003	blob, affine detection for real world applications	20		
CO4	Use Image Segmentation and detection for digital Images	16		
CO5	Compute the optical flow and optimization for motion data.	22		
CO6	Investigate the efficiency in object detection and recognition for	10		
CO6	Multi-dimensional data using open source tools.	10		

CO Mapping with CDIO Curriculum Framework

CO	TCE	Lear	ning Domain	Level	CDIO Curricular Components
#	Proficie	Cognitive	Affective	Psychomotor	(X.Y.Z)
	ncy				
	Scale				
CO1	TPS2	Understand	Respond		1.2,2.3.1,2.3.2
CO2	TPS3	Apply	Value		1.2, 2.2, 2.3.1, 2.3.2, 3.1.4, 3.1.5
CO3	TPS3	Apply	Value		1.2, 2.2, 2.3.1, 2.3.2, 3.1.4, 3.1.5
CO4	TPS3	Apply	Value		1.2, 2.3.1, 2.3.2, 2.3.3, 4.4.1,
004	11 00	Дрріу	value		4.5.3, 4.5.5
CO5	TPS3	Apply	Value		1.2, 4.3.4, 4.6.1
CO6	TPS4	Analyze	Organize		1.2, 4.3.4, 4.5.3, 4.5.6, 4.6.1

Mapping with Programme Outcomes and Programme Specific Outcomes

COs	PO1	PO2	PO3	PO4	PO5	PO6	PO7	PO8	PO9	PO10	PO11	PO12	PSO1	PSO2	PSO3
CO1	М	L											L		
CO2	S	М	L		L								М		
CO3	S	М	L		L			L				М	М		L
CO4	S	М	L		L			L				S	М		L
CO5	S	М	L		L			L				S	М		L
CO6	S	S	M	L	S	L	L	M	M	L		S	S	M	M

S- Strong; M-Medium; L-Low

Guidelines for the Mini-Project:

Group formation: Students are split into project groups with around 3 members in each group. A team can execute the project using appropriate Image processing and vision

techniques/ algorithms and to improve the efficiency of the algorithm using any of the tools like MATLAB, OpenCV, Python etc.,

At the end of the semester, the team members have to present their project, submit their report and share their lessons learnt/best practices with other teams. Some of the activities may include: (but not limited to)

- ✓ Application identification and data set collection
- ✓ Selecting relevant Vision algorithm to extract knowledge from the data set
- ✓ Design diagram of knowledge extraction from raw data
- ✓ Results and performance analysis for the chosen technique
- ✓ Documentation

Some of the Mini-project titles may include: (but not limited to)

- Face recognition
- Voice recognition
- Gesture recognition
- Audio and signal processing
- Posture recognition
- Precision Agriculture
- Disease Identification
- Wound detection
- Cancer detection

Assessment	Assessment Pattern: Cognitive Domain										
Cognitive	Ass		nuous ent Tests	Α	Assignment						
Levels	1	2	3	1	2	3	Terminal Examination				
Remember	•	-	-				-				
Understand	20	20	20	20			20				
Apply	80	80	60	80	80	80	60				
Analyse	0	0	20		20	20	20				
Evaluate	0	0	0				0				
Create	0	0	0				0				

Assessment Pattern: Psychomotor								
Psychomotor Skill	Mini project/Assignment/Practical Component							
Perception	-							
Set	•							
Guided Response	•							
Mechanism	•							
Complex Overt Responses	•							
Adaptation	-							
Origination	-							

Sample Questions for Course Outcome Assessment**

Course Outcome 1 (CO1):

- 1. Explain the steps involved in Fourier transform for the conversion of spatial image.
- 2. Describe the benefits of Histogram in Image processing.

3. Briefly describe the relationship between the color gamut perceivable by humans and available in a typical CRT or LCD display.

Course Outcome 2 (CO2):

- 1. Demonstrate how the *RANSAC algorithm* could be used to detect the orientation of the plane in the scene from the scene points.
- 2. Illustrate various matching strategies and error rates. Compare the results by fixing the false positive rates.
- 3. Experiment with subtraction of a second derivative of the image function from the original image results in the visual effect of image sharpening.

Course Outcome 3 (CO3):

- Develop an algorithm to stitch two sample images of the mural in the geology museum which are taken by moving a handheld camera in a freeform motion. Use SIFT features and propose solution for matching and alignment.
- 2. Consider brightness interpolation— Compute the performance of brightness interpolation using brightness values of neighboring points in the input image than interpolating.
- 3. Apply suitable algorithm using Harris corner detection and describe one feature alignment technique for the two matched points captured for our TCE Dome.

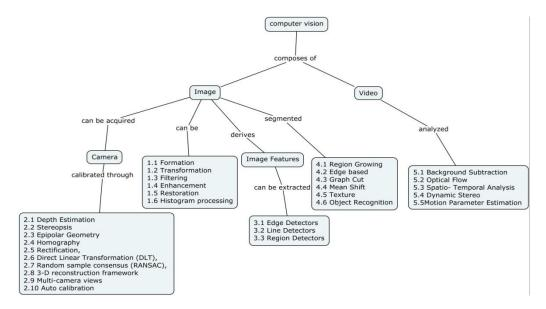
Course Outcome 4 (CO4):

- 1. Develop an algorithm to recognize the detected object is car or a human being when this frame is captured by a single static camera. Write the complexities for such classification for the given scenario.
- 2. Illustrate context based object recognition for scene understanding with an example.
- 3. Illustrate Graph cut algorithm to segment moving object from the static background.

Course Outcome 5 (CO5):

- 1. Develop a program for motion detection in the sequences you have created. If the approach is based on differential image analysis, pay special attention to automated threshold determination.
- 2. Develop an image tracking program using path coherence, and use it to generate object motion trajectories.
- 3. Develop and test a function for detection of interest points.

Concept Map



Syllabus

Digital Image Formation and low-level processing - Overview and State-of-the-art, Fundamentals of Image Formation, Transformation: Orthogonal, Euclidean, Affine, Projective, etc; Image Filtering - Fourier Transform, Convolution and Filtering, Image Enhancement, Restoration, Histogram Processing.

Depth estimation and Multi-camera views - Perspective, Binocular Stereopsis: Camera and Epipolar Geometry; Homography, Rectification, DLT, RANSAC, 3-D reconstruction framework; Auto-calibration, apparel.

Feature Extraction- Edges - Canny, LOG, DOG; Line detectors (Hough Transform), Corners - Harris and Hessian Affine, Orientation Histogram, SIFT, SURF, HOG, GLOH, Scale-Space Analysis- Image Pyramids and Gaussian derivative filters, Gabor Filters and DWT.

Image Segmentation- Region Growing, Edge Based approaches to segmentation, Graph-Cut, Mean-Shift, MRFs, Texture Segmentation; Object detection, Object Recognition – scene and object, Model based recognition.

Motion Analysis - Background Subtraction and Modeling, Optical Flow, KLT, Spatio-Temporal Analysis, Dynamic Stereo; Motion parameter estimation.

Learning Resources

- 1. Szeliski, R. (2010). Computer vision: algorithms and applications. Springer Science & Business Media.
- 2. Linda G. Shapiro, George C. Stockman (2001), Computer Vision, Prentice Hall, 2001.

Course (Contents	and I	Lecture	Schedule
----------	----------	-------	---------	----------

Module	Topic	No. of	Course							
No.		Hours	Outcome							
1	Digital Image Formation and low-level processing		CO1							
1.1	Overview and State-of-the-art	1	CO1							
1.2	Fundamentals of Image Formation	ı								

-			•		
1.3	Transformation				
1.4	Orthogonal, Euclidean, Affine, Projective, etc	1			
1.5	Fourier Transform				
1.6	Convolution and Filtering				
1.7	Image Enhancement	1			
1.8	Restoration				
1.9	Histogram Processing	1			
2	Depth estimation and Multi-camera views				
2.1	Perspective	1			
2.2	Binocular Stereopsis: Camera and Epipolar	1			
2.2	Geometry	•			
2.3	Homography, Rectification	1	CO2		
2.4	DLT,	1			
2.5	RANSAC	1			
2.6	3-D reconstruction framework	1			
2.7	Auto-calibration, apparel	1			
3	Feature Extraction				
3.1	Edges - Canny, LOG, DOG	1			
3.2	Line detectors (Hough Transform),	1	1		
3.3	Corners - Harris and Hessian Affine	1	1		
3.4	Orientation Histogram, SIFT, SURF	2	000		
3.5	HOG, GLOH,	4	CO3		
3.6	Scale-Space Analysis	1			
3.7	Image Pyramids and Gaussian derivative filters	_			
3.8	Gabor Filters and DWT.	1			
4	Image Segmentation				
4.1	Region Growing	_			
4.2	Edge Based approaches to segmentation	2			
4.3	Graph-Cut	_	CO4		
4.4	Mean-Shift, MRFs	1			
4.5	Texture Segmentation	1	=		
4.6	Object detection	1			
4.6.1	Object Recognition – scene and object	1	CO6		
4.6.2	Model based object Recognition	1	-		
5.	Motion Analysis	•			
5.1	Background Subtraction and Modeling	2			
5.2	Optical Flow	1	1		
5.3	Kanade–Lucas–Tomasi (KLT) feature tracker	2	=		
5.4	Spatio-Temporal Analysis	1	CO5		
5.5	Dynamic Stereo	1	-		
5.6	Motion parameter estimation	1	-		
5.7	Applications	3	CO6		
5.7	Total Hours	36	000		
	I Utal Mulis	30	L		

Course Designers:

- 1. T. Manju tmanju@tce.edu
- 2. E.Ramanujam erit@tce.edu

18ITPJ0 WIRELESS AND MOBILE COMMUNICATION

| Category | L | T | P | Credit | PE | 3 | 0 | 0 | 3

Preamble

The course aims at exploring the concepts of wireless and mobile communications in Physical, MAC, Network and Transport layer level. It also explores the WLAN, GSM telecommunication system and Ad Hoc routing schemes. This course induces research practice through paper presentation in recent trends and technologies with simulation tools.

Prerequisite

• 18IT430 -Computer Networks

Course Outcomes

On the successful completion of the course students will be able to

CO	Course Outcome Statement	Weightage
Number		in %
CO1	Experiment with the wireless multiplexing, modulation and spread spectrum techniques for the given scenario	20
CO2	Choose the suitable wireless MAC mechanisms - SDMA, TDMA, FDMA and CDMA for solving the given problem	10
CO3	Outline the working principle of Mobile IP and Mobile TCP	15
CO4	Demonstrate the various functions of Wireless LAN and GSM telecommunication system	15
CO5	Solve the given wireless ad hoc network routing problem with suitable routing schemes	20
CO6	Analyze the performance of various wireless and mobile communication schemes through simulation tools such as NS3	10

CO Mapping with CDIO Curriculum Framework

CO IVI	apping with	CDIO Curricui	uiii i iaiiiew	OIK	
CO	TCE	L	earning Dom	nain Level	CDIO Curricular
#	Proficiency	Cognitive	Affective	Psychomotor	Components
	Scale	_		•	(X.Y.Z)
CO1	TPS3	Apply	Value	Mechanism	1.3
CO2	TPS3	Apply	Value	Mechanism	1.3
CO3	TPS2	Understand	Respond	Guided Response	1.3
CO4	TPS2	Understand	Respond	Guided Response	1.3
CO5	TPS3	Apply	Value	Mechanism	1.3
CO6	TPS4	Analyse	Organise	Complex Overt	1.3, 2.2, 2.4.5, 2.4.6,
			_	Responses	2.4.7, 2.5.1, 3.1.1, 3.2

Mapping with Programme Outcomes and Programme Specific Outcomes

COs	PO1	PO2	PO3	PO4	PO5	PO6	P07	PO8	PO9	PO10	PO11	PO12	PSO1	PSO2	PSO3
CO1	S	М	1										M		
CO2	_	M	L										M		
CO3	М	L											L		
CO4	М	L											L		
CO5	S	М	L										М		
CO6	S	S	М	L	M			S	S	S		S	М	L	М

S- Strong; M-Medium; L-Low

AssessmentPattern: Cognitive Domain

Cognitive		ontinuou essment T		Par	Terminal		
Levels	1	2	3	Review 1	Review 2	Review 3	Examination
Remember	20	30	20	30	-	-	20
Understand	60	70	40	40	20	-	40
Apply	20	-	40	30	60	50	40
Analyze	-	-	-	-	20	50	-
Evaluate	-	-	-	-	-	-	-
Create	-	-	-	-	-	-	-

CO6 will be assessed only through Paper Presentation.

AssessmentPattern: Ps	svchomotor
-----------------------	------------

Psychomotor Skill	Mini project/Assignment/Practical Component		
Perception	-		
Set	-		
Guided Response	-		
Mechanism	-		
Complex Overt Responses	-		
Adaptation	-		
Origination	-		

Sample Questions for Course Outcome Assessment

Course Outcome 1 (CO1):

- 1. Implement the slow hopping and fast hopping for the data 1010101.
- 2. Apply MSK for the data 1011001.
- 3. Experiment DSSS with the data 110011.

Course Outcome 2 (CO2):

1. Consider two senders X_s and Y_s . Both senders are transmitting signal at the same time, same place with same frequency. Use the following table and apply the CDMA. Show how the two receivers X_r and Y_r received the signal and extract the data?

	X _s	X _s Y _s	
Digital Data	110	011	
Sequence Keys	101101, 110100, 010100	111000, 101010, 000111	

- 2. Consider the following scenario. Apply aloha. Explain with proper diagrams. Discuss your findings.
 - Assume there are three stations (X, Y and Z) using the medium for transmission
 - Assume that the transmission time for a single bit is 3 ms

	Station X	Station Y	Station Z
Digital Data	11011101	01101100	10110111
Starting time for each data transmission (ms)	0,1,4,7,8,9,12,14	1,2,5,8,10,11,13,15	0,3,4,6,10,12,17,18

- 3. Consider the following scenario. Apply slotted aloha. Explain with proper diagrams. Discuss your findings.
 - Assume there are two stations (X, Y) using the medium for transmission
 - Assume that the transmission time for a single bit is 3 ms
 - Assume your own time slice for slotted aloha

	Station X	Station Y
Digital Data	11011101	01101100
Starting time for each data transmission (ms)	0,1,4,7,8,9,12,14	1,2,5,8,10,11,13,15

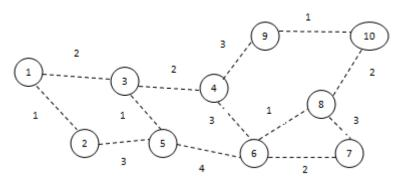
Course Outcome 3 (CO3):

- 1. Explain the packet forwarding in Mobile IP.
- 2. Discuss in detail about agent registration and reply procedure.
- 3. Explain the Mobile TCP functionalities.

Course Outcome 4 (CO4):

- 1. Explain the GSM architecture.
- 2. Demonstrate how the handover scheme is working in GSM.
- 3. Explain in detail about various MAC schemes of IEEE 802.11.

Course Outcome 5 (CO5):



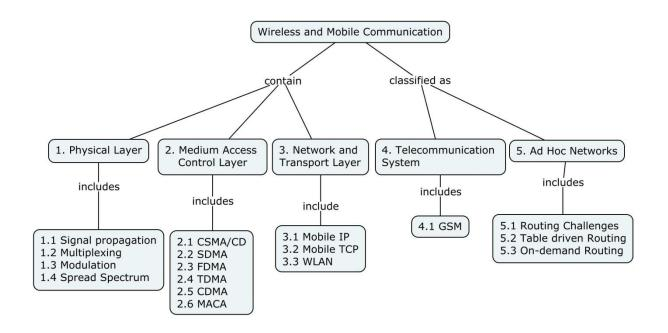
- 1. Consider the above graph. Find the routing path between node '1' and node '8' of the given network using WRP. Construct the routing table for the node '8' and node '9'.
- 2. Consider the above graph. Apply DSR for finding the path between node '2' and node '7' of the above network. Consider the node '6' is leaving the network after a data transmission between the nodes '2' and '7'. Now, demonstrate how the nodes '1' and '10' are transmitting data using DSR.
- 3. Consider the above graph. Build the routing table for node '4' using DSDV for the above ad hoc network

Course Outcome 6 (CO6):

Paper Presentation

- Analyse the various ad hoc routing scheme with the respect to the delay, throughput.
- Analyse the performance of various mobility scheme of wireless ad hoc networks.
- Interpret the simulated results by changing the various wireless protocols with NS3.

Concept Map



Syllabus

Physical Layer: Signal propagation - Multiplexing - SDM, TDM, FDM, CDM - Modulation - ASK, PSK, FSK, MSK - Spread spectrum - DSSS, FHSS

MAC Layer: CSMA/CD - SDMA, FDMA, TDMA - Aloha, Slotted Aloha - CDMA - MACA

Network and Transport Layer: Mobile IP – Packet Delivery, Agent Registration, Reply, Triangular Routing - Mobile TCP - Snooping TCP

Wireless LAN: Transmission Technologies – System Architecture - Physical Layer – IR, FHSS, DSSS - DFWMAC

Telecommunication Systems: GSM - Services - Architecture - Protocol Stack - Call Routing - Handover

Wireless Ad Hoc Networks – Routing: Challenges - Table driven, On-demand, Power aware Routing schemes, QoS

Course Contents and Lecture Schedule

Module No	Topic	No. of Lecture Hours	Course Outcomes
1	Physical Layer		
1.1	Signal propagation	1	
1.2	Multiplexing – SDM, TDM, FDM, CDM	2	CO1
1.3	Modulation – ASK, PSK, FSK, MSK	2	
1.4	Spread Spectrum – DSSS, FHSS	2	
2	Medium Access Control Layer		
2.1	CSMA/CD		
2.2	SDMA	1	CO2
2.3	FDMA		
2.4	TDMA – Aloha, Slotted Aloha	2	
2.5	CDMA	4	
2.6	MACA	1	
	Paper Presentation - Review – 1	1	
3	Network and Transport Layer		
3.1	Mobile IP – Introduction	2	
3.1.1	Packet Delivery		
3.1.2	Agent Registration, Reply, Triangular Routing	2	CO3
3.2	Mobile TCP – Snooping TCP	1	
3.3	Wireless LAN		
3.3.1	Transmission Technologies, System Architecture	1	
3.3.2	Physical Layer – IR, FHSS, DSSS	2	
3.3.3	DFWMAC	2	
4	Telecommunication System		
4.1	GSM – Introduction	1	CO4
4.1.1	Services, Architecture, Protocol Stack	1	
4.1.2	Call Routing, Handover	2	
	Paper Presentation - Review – 2	1	
5	Wireless Ad Hoc Networks		
5.1	Routing Challenges	1	CO5
5.2	Table Driven routing schemes	3	
5.3	On-demand routing schemes	3	
	Paper Presentation - Review – 3	2	
	Total	36	

Learning Resources

- 1. T.S.Rappaport, "Wireless Communications Principles and Practices", Pearson Education, Asia, NewDelhi, 2nd Edition, 2010.
- 2. Jochen.H.Schiller, "Mobile Communications" Addision- Wesley, 2nd Edition 2009.
- 3. C.Siva Ram Murthy and B.S. Manoj, "Ad Hoc Wireless Networks- Architectures and Protocols", 2nd Edition, 2004.
- 4. William Stallings, "Wireless Communications and Networks", Pearson Education, 2nd Edition, 2013.
- 5. 2. W.C.Y.Lee., "Mobile Communication Engineering", Tata McGraw Hill, 2nd Edition, 2008.

Course Designers:

1. Dr.S.Muthuramalingam

smrit@tce.edu karthikit@tce.edu

2. Dr.P.Karthikeyan

18ITPL0	CYBER PHYSICAL SYSTEMS	Category	L	Т	Р	Credit
		PE	3	0	0	3

Preamble

This course aims for enabling students to recognize the scope and scale of the potential impact of CPS technology and to design, develop solutions and analyzing innovative cyber physical system models for the real world problem. The syllabus emphasizes on mathematical modeling and simulation of hybrid systems.

Prerequisite

None

Course Outcomes

On the successful completion of the course students will be able to

CO Number	Course Outcome Statement	Weightage in %
CO1	Describe the conceptual models of the Cyber Physical System process.	16
CO2	Explain the significance of hardware and software components to implement hybrid differential Cyber Physical Systems.	16
CO3	Make use of appropriate techniques to schedule the given tasks in real time systems.	20
CO4	Identify the network setup requirements for the given Cyber Physical System design.	13
CO5	Solve the issues that arise when building and validating security in CPS models.	20
CO6	Analyze the functional behavior of existing CPS such as Medical CPS, Energy CPS, Agriculture CPS etc., based on standard modeling formalisms.	15

CO Mapping with CDIO Curriculum Framework

00	TCE	Leari	ning Domaii	n Level	CDIO Cumicular Common anto
CO #	Proficiency Scale	Cognitive	Affective	Psychomotor	CDIO Curricular Components (X.Y.Z)
CO1	TPS2	Understand	Respond	Guided Response	1.3, 2.1.1, 2.3.1
CO1	TPS2	Understand	Respond	Guided Response	1.3, 2.1.1, 2.3.1
CO3	TPS3	Apply	Value	Mechanism	1.3, 2.1.1, 2.1.2, 2.1.5, , 2.5.1
CO4	TPS3	Apply	Value	Mechanism	1.3, 2.1.1, 2.1.2, 2.1.5, , 2.5.1
CO5	TPS3	Apply	Value	Mechanism	1.3, 2.1.1, 2.1.2, 2.1.5, , 2.5.1
CO6	TPS4	Analyse	Organise	Complex Overt Responses	1.3, 2.1.1, 2.1.2, 2.1.4, 2.1.5, 2.3.1, 2.4.4, 2.4.6, 3.1.1, 3.2.2, 3.2.3, 3.2.6, 4.1.1, 4.3.1, 4.4.2, 4.5.1, 4.5.5

Mapping with Programme Outcomes and Programme Specific Outcomes

Cos	PO1	PO2	PO3	PO4	PO5	PO6	PO7	PO8	PO9	PO10	PO11	PO12	PSO1	PSO2	PSO3
CO1	М	L											L		
CO2	М	L											L		
CO3	S	М	L										М		
CO4	S	М	L										М		
CO5	S	М	L										М		
CO6	S	S	М	L	М			М	М	М	L	S	М	L	М

S - Strong, M - Medium, L - Low

Assessment Pa	Assessment Pattern: Cognitive Domain									
Continuous Cognitive Assessment Tests Levels Mini Pro			oject Prese	Terminal Examination						
	1	2	3	Review 1	view 1 Review 2 Re					
Remember	30	20	20	30	-	-	20			
Understand	30	40	30	30	20	-	30			
Apply	40	40	50	40	50	40	50			
Analyze	-	-	-	-	30	60	-			
Evaluate	-	-	-	-	-	-	-			
Create	-	-	-	-	-	-	-			

CO6 will be assessed through Mini Project presentation.

Assessment Pattern: Psychomotor

Assessment I attern. I sycholilotol	
Psychomotor Skill	Mini project /Assignment/Practical Component
Perception	-
Set	-
Guided Response	-
Mechanism	-
Complex Overt Responses	-
Adaptation	-
Origination	-

Sample Questions for Course Outcome Assessment

Course Outcome 1 (CO1):

- 1. Discuss the Evolution of Industry 4.0 and its implications.
- 2. Provide representative diagram of a Mobile Cyber Physical Systems.
- 3. Describe the architecture of IIoT.

Course Outcome 2 (CO2):

- 1. Remember appropriate Drivers and Obstacles of Cyber-Physical Systems Design.
- 2. Infer uncertainty from any appropriate training data towards safe machine learning for CPS.
- 3. In many steel industry products, surface roughness is the indicator of product quality and achieving the desired surface quality is of great importance for the best functional behaviour of the product. Consider all the necessary process parameters and predict the surface roughness using SVM and related methods.

Course Outcome 3 (CO3):

- 1. Apply the concepts of synchronization and communication in inter task communication in order to form a parallel computer architecture.
- 2. In a two-level cache system, the access times of L1 and L2 caches are 1 and 8 clock cycles respectively. The miss penalty from L2 cache to main memory is 18 clock cycles. The miss rate of L1 cache is twice that of L2. The average memory access time of the cache system is 2 cycles.
 - Compute the L1 and L2 cache miss rates.
- 3. Consider a set of two tasks and show that if they are schedulable with any fixed priority scheduling algorithm then they are also schedulable with RM Scheduling.

Course Outcome 4 (CO4):

- 1. Identify and demonstrate the suitable networking requirements for the modern applications like Robot and Drone coordination.
- 2. Implement the design principles of cyber physical networks to control of automation machinery and augmented reality applications.
- 3. Construct and explain the consequences of massive and/or critical wireless networking for the higher layers of communication systems.

Course Outcome 5 (CO5):

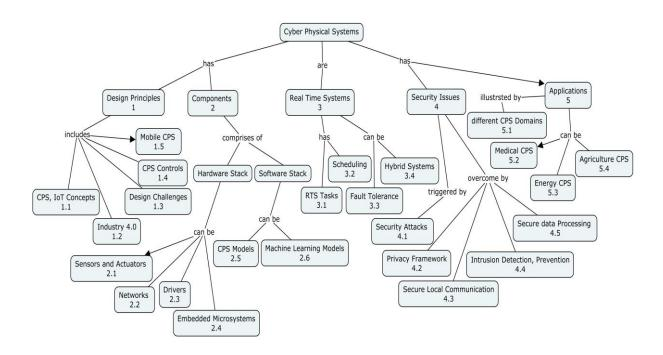
- 1. Draw the control theoretic model of a Cyber Physical System considering that an attacker can spoof the data sensed from plant output. Explain with suitable formulation how a threshold based detector system can detect such attacks.
- 2. Experiment with replay attacks, why are they considered convenient (from an attacker's point of view) in the context of feedback control systems?
- 3. Apply the principles of State estimation for attack detection in a cyber physical system which is subject to switching signal attacks and injection of counterfeit measurements.

Course Outcome 6 (CO6):

CO6 is attained through Mini Project demo and presentation.

- 1. Analyse the various existing cyber physical system models in terms of their computation and accuracy metrics
- 2. Analyse the functional behaviors of Medical cyber physical system with respect to performance.
- 3. Analyse the different functionality parameters of Energy CPS using a simulator.

Concept Map



Syllabus

Introduction and Design Principles of Cyber Physical Systems

Cyber Physical Systems Concepts – Internet of Things (IoT), Industrial IoT implications - Industry 4.0 - Design Challenges –Cyber Physical System Controls - Mobile Cyber Physical Systems – Cyber Physical System Security.

Cyber Physical System Components

Wireless Sensors and Actuators - Networks for Cyber Physical Systems - CPS Drivers - Community Sensing - Wireless Embedded Microsystems Architecture - CPS SW stack - The Application of Machine Learning in CPS.

Real Time Systems

Introduction to Real-Time Systems, RTS tasks (WCET), RTS Scheduling (Feedback Scheduling), Fault Tolerance and Robustness (RTS and Control), Hybrid Systems

Security Issues in Cyber Physical Systems

Analysis for Security Attacks in Cyber Physical Systems – Generalized Framework based on Trust with Privacy - Secure Local Communication – Internet Wide Secure Communication - Intrusion Detection, Prevention, and Privacy of Big Data for Cyber Physical Systems – Security and Privacy for Cloud-Based CPSs – Securely Processing CPS Data in the cloud – Safety Measures.

Medical, Energy and Agriculture Cyber Physical Systems

Emergence of CPS in different applications – Motivation for Medical CPS – System Description and Operational Scenarios – Key Design Drivers and Quality Attributes – Practitioners' Implications – Motivation for Energy CPS - System Description and Operational Scenarios – Key Design Drivers and Quality Attributes – Cyber Paradigm for Sustainable SEES. Motivation for Agriculture CPS - System Description and Operational Scenarios, CPS in Aerospace, Biometric CPS, - Case studies.

Learning Resources

- Raj Rajkumar, Dionisio de Niz and Mark Klein, "Cyber Physical Systems", 2017, Pearson Education, Inc, ISBN-13: 978-0-321-92696-8.
- Houbing Song, Gleena A. Fink and Sabina Jeschke, "Security and Privacy in Cyber-Physical Systems, Foundations, Principles, and Applications", 2018, John Wiley, ISBN: 2017012503.
- Fei Hu, "Cyber-Physical Systems, Integrated Computing and Engineering Design", 2013, Taylor and Francis Group, ISBN -13: 978-1-4665-7701-5.
- Gaddadevara Matt Siddesh, Ganesh Chandra Deka etal., "Cyber-Physical Systems, A computational Perspective", 2016, Taylor and Francis Group, ISBN -13: 978-1-4822-5975-9.
- E. A. Lee and S. A. Seshia, "Introduction to Embedded Systems: A Cyber-Physical Systems Approach", 2017, MIT Press.
- R. Alur, "Principles of Cyber-Physical Systems," 2015, MIT Press.
- P. Tabuada, "Verification and control of hybrid systems: a symbolic approach", 2009, Springer-Verlag.

Course Contents and Lecture Schedule

Module No	Topic	No. of Lecture Hours	Course Outcome					
1	Introduction and Design Principles of Cyber Physical Systems							
1.1	Cyber Physical Systems Concepts, Internet of Things (IoT)	1						
1.2	Industrial IoT implications, Industry 4.0	1						
1.3	Design Challenges	1	CO1					
1.4	Cyber Physical System Controls	1						
1.5	Mobile Cyber Physical Systems Cyber Physical System Security	1						
2	Cyber Physical System Components							
2.1	Wireless Sensors and Actuators	1	CO 2					
2.2	Networks for Cyber Physical Systems	2	CO 4					
2.3	CPS Drivers, Community Sensing	1						
2.4	Wireless Embedded Microsystems Architecture	1						
2.5	CPS Software stack	1	CO2					
2.6	The Application of Machine Learning in CPS	2						
3	Real Time Systems	-1						
3.1	Introduction to Real-Time Systems, RTS tasks (WCET)	2						
3.2	RTS Scheduling	2	CO3					
3.3	Fault Tolerance and Robustness	2						
3.4	Hybrid Systems							
4	Security Issues in Cyber Physical	Systems						
4.1	Analysis for Security Attacks in Cyber Physical Systems	1	COE					
4.2	Generalized Framework based on Trust with Privacy	1 CO5						

4.3	Secure Local Communication, Internet Wide Secure Communication	2	CO4
4.4	Intrusion Detection, Prevention, and Privacy of Big Data for Cyber Physical Systems	2	
4.5	Security and Privacy for Cloud-Based CPSs, Securely Processing CPS Data in the cloud, Safety Measures.	2	CO5
5	CPS Applications		·
5.1	Emergence of CPS in different applications	2	
5.2	Motivation for Medical CPS: System Description and Operational Scenarios, Key Design Drivers and Quality Attributes, Practitioners' Implications	2	
5.3	Motivation for Energy CPS: System Description and Operational Scenarios, Key Design Drivers and Quality Attributes, Cyber Paradigm for Sustainable SEES	2	CO6
5.4	Motivation for Agriculture CPS, System Description and Operational Scenarios, CPS in Aerospace, Biometric CPS Case studies	2	
	Total Lectures	36	

- Course Designers:
 1. Dr.S.Muthuramalingam smrit@tce.edu
- 2. Mr.M.Manikandakumar mmrit@tce.edu

18ITPM0	ETHICAL HACKING	Category	L	Т	Р	Credit
		PE	3	0	0	3

Preamble

New worms, malware, viruses, and ransomware are multiplying every day and are creating a need for ethical hacking services to safeguard the networks of businesses, government agencies or defense. The course on Ethical hacking enables the students to learn and perform hacking in a professional manner, and to prepare an analysis report highlighting the overall risk and vulnerabilities in an information system. The learners will be able to select and apply the best solution to protect against the vulnerabilities. The course provides the necessary fundamentals to earn certification in Ethical Hacking (CEH) from EC Council.

Prerequisite

• 18IT430 Computer Networks

Course Outcomes

On the successful completion of the course students will be able to

CO	Course Outcome Statement	Weightage
Number		in %
CO1	Explain the terminologies associated with Penetration	16
	testing, vulnerability assessment and various information	
	security standards such as HIPAA, PCI- DSS, SOX, FISMA.	
CO2	Use network scanning, enumeration and footprinting for	25
	gathering information about host, network and people	
	related to an organization, search engines, web servers,	
	DNS and social networking sites.	
CO3	Deploy measures for protecting computer systems against	16
	password cracking, keyloggers, Spywares and Rootkits.	
CO4	Use appropriate tools and techniques to identify various	15
	vulnerabilities in webserver and deploy counter measures.	
CO5	Perform web application testing for prevention against	12
	OWASP application risks.	
CO6	Provide security solutions for protection against evading of	16
	firewalls and Intrusion Detection Systems	

CO Mapping with CDIO Curriculum Framework

CO	TCE	Learr	ning Domair	n Level	CDIO Curricular Components
#	Proficiency	Cognitive	Affective	Psychomotor	(X.Y.Z)
	Scale				
CO1	TPS2	Understand	Respond	Guided	1.3, 2.1.1
				Response	
CO2	TPS3	Apply	Value	Mechanism	1.3, 2.1.1, 2.2.3, 2.3.1, 2.4.1,
					2.5.1, 2.5.2, 3.1.1, 3.1.2, 3.2.3,
					4.1.1, 4.2.2, 4.5.5
CO3	TPS4	Analyze	Organize	Complex	1.3, 2.1.1, 2.2.3, 2.3.1, 2.4.1,
				Overt	2.5.1, 2.5.2, 3.1.1, 3.1.2, 3.2.3,
				Response	4.1.1, 4.2.2, 4.5.5
CO4	TPS4	Analyze	Organize	Complex	1.3 , 2.1.1, 2.2.3, 2.3.1, 2.4.1,

				Overt	2.5.1, 2.5.2, 3.1.1, 3.1.2, 3.2.3,
				Response	4.1.1, 4.2.2, 4.5.5
CO5	TPS4	Analyze	Organize	Complex	1.3, 2.1.1, 2.2.3, 2.3.1, 2.4.1,
				Overt	2.5.1, 2.5.2, 3.1.1, 3.1.2, 3.2.3,
				Response	4.1.1, 4.2.2, 4.5.5
CO6	TPS4	Analyze	Organize	Complex	1.3, 2.1.1, 2.2.3, 2.3.1, 2.4.1,
				Overt	2.5.1, 2.5.2, 3.1.1, 3.1.2, 3.2.3,
				Response	4.1.1, 4.2.2, 4.5.5

Mapping with Programme Outcomes and Programme Specific Outcomes

Cos	РО	PSO	PSO	PSO											
	1	2	3	4	5	6	7	8	9	10	11	12	1	2	3
CO1	М	L											М		
CO2	S	М	L		M			М	L	L		L	М	М	Г
CO3	S	S	М	L	М			М	L	L		L	S	М	L
CO4	S	S	М	L	M			М	L	L		L	S	М	Г
CO5	S	S	М	L	M			М	L	L		L	S	М	L
CO6	S	S	М	L	M			М	L	Г		L	S	М	L

S- Strong; M-Medium; L-Low

Assessment	AssessmentPattern: Cognitive Domain						
Cognitive					Assign	Terminal Examination	
Levels	evels 1 2 3		1	2	3		
Remember	10	10					10
Understand	20	20					20
Apply	40	40	60	60	60	60	40
Analyse	30	30	40	40	40	40	30
Evaluate							
Create							

CAT3 is evaluated through practical test.

Assignments involve experimentation with hacking tools like NMAP, OSSEC, PFLOGSUM, DVWA, Maltego etc.,

AssessmentPattern: Psychomotor

Psychomotor Skill	Miniproject/Assignment/Practical Component
Perception	
Set	
Guided Response	
Mechanism	60
Complex Overt Responses	40
Adaptation	
Origination	

Sample Questions for Course Outcome Assessment

Course Outcome1(CO1):

1. Differentiate Penetration testing and vulnerability analysis.

- 2. Enlist the tools to determine organization's publicly available information on the Internet such as network architecture, operating systems, applications, and users.
- 3. Discuss briefly about the methodologies to collect information from websites, Regional Internet Registries databases and Networks.

Course Outcome 2(CO2):

- 1. Explain the different types of techniques used to identify the open ports on a targetedserver or host.
- 2. Explain the various sources for gathering information through footprinting techniques.
- 3. "For attackers to build a hacking strategy, they need to gather information about the target organization's network, so that they can find the easiest way to break into theorganization's security perimeter" Justify the requirement.

Course Outcome 3(CO3):

- 1. Differentiate password attack and brute force attack.
- 2. Demonstrate how salting of passwords can resists dictionary attack.
- 3. Enlist the various options to check the existence of spywares in mobile phone.

Course Outcome 4 (CO4):

- 1. Enlist the various ways to check whether an website has been hacked.
- 2. Demonstrate footprintingon a Webserver using thehttprecon tool.
- 3. State the differences between Denial of Service (DoS) and Distributed Denial of Service (DDos) attacks.

Course Outcome 5 (CO5):

- 1. A company's security states that all web browsers must automatically delete their HTTP browser cookies upon terminating. What sort of security breach is this policy attempting to mitigate? Comment on the merits and demerits of the security policy.
- 2. Consider a University website that permits its students to view their registration status and grade information provided they login with their correct username and password. The inputs entered by the user(login credentials) are passed to the server as form parameters using HTTP POST request when the user clicks submit button as follows:Select s_ID, gpa from students where s_D = '14IT10' and password ='BTECHIT'. Launch SQL injection attack to
 - a. Return the tuple of the student with ID ='14IT12'.
 - b. Drop table students.
 - c. View all the records in the table
- 3. Demonstrate the steps involved in checking the vulnerability for cross site scripting.

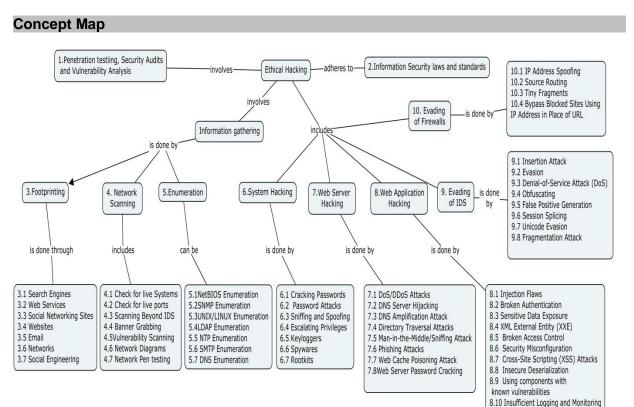
Course Outcome6(CO6):

- 1. Develop rules for the following cases in a packet filtering firewall:
 - a. Allow inbound mails excepting a particular external host SPIGOT.
 - b. Any inside host can send mail to outside
 - c. Allow IP packets where the source IP address is one of a list of designated Internal hosts and the destination TCP port number is 25.
 - d. In handling ftp connections, allow
 - i. Packets that originate internally.
 - ii. Reply packets to a connection initiated by an internal machine.
 - iii. Packets destined for a high numbered port on an internal machine.
- 2. A Certkiller security System Administrator is reviewing the network system log files. He notes the following:
 - a. Network log files are at 5 MB at 12:00 noon.
 - b. At 14:00 hours, the log files at 3 MB.

What should he assume has happened and what should he do about the situation?

L

3. ist the types of intrusion detection systems and evasion techniques.



Syllabus

Ethical Hacking - Scope and Limitations of Ethical Hacking, Skills of an Ethical Hacker, Types of Penetration Testing, Phases of Penetration Testing, Security Testing Methodology, Comparing Security Audit, Vulnerability Assessment, and Penetration Testing, Case Studies on recent cyber security attacks -Dunkin' Donuts Reports Credential Stuffing Attack, Ransomware attack, The Phishy Wipro Breach, Privacy and security breaches in social media

Information Security Laws and Standards -Payment Card Industry Data Security Standard (PCI-DSS), ISO/IEC 27001:2013, Health Insurance Portability and Accountability Act (HIPAA), Sarbanes Oxley Act (SOX), The Digital Millennium Copyright Act (DMCA), Federal Information Security Management Act (FISMA), Cyber Law in Different Countries, State Actors and Non Sate Actors in Cyber attacks

Footprinting - Objectives of Footprinting, Footprinting through Search Engines, Footprinting through Web Services, Footprinting through Social Networking Sites, Website Footprinting, Email Footprinting, Network Footprinting, Footprinting through Social Engineering

Scanning Networks: Check for live systems, Check for live ports, Scanning beyond IDS, Banner Grabbing, Scan for vulnerability, network diagrams, Scanning Pen Testing.

Enumeration: Concepts, NetBIOS Enumeration, SNMP Enumeration, UNIX/LINUX Enumeration, LDAP Enumeration, NTP Enumeration, SMTP Enumeration, DNS Enumeration, Enumeration countermeasures

System Hacking - Cracking Passwords , Types of Password Attacks, Sniffing and Spoofing, Escalating Privileges, Executing Applications- Keyloggers, Spywares, Rootkits, Anti Keyloggers, AntiSpywares, Anti Rootkits

Web Server Hacking- Web Server Operations, IIS Web Server Architecture, Impact of Web Server Attacks, Web Server Attacks- DoS/DDoS Attacks, DNS Server Hijacking, DNS Amplification Attack, Directory Traversal Attacks, Man-in-the-Middle/Sniffing Attack, Phishing Attacks, Web Cache Poisoning Attack, Web Server Password Cracking, Web Server Penetration Testing.

Web Application Hacking - OWASP Top 10 Application Security Risks - Injection Flaws, Broken Authentication, Sensitive Data Exposure, XML External Entity (XXE), Broken Access Control, Security Misconfiguration, Cross-Site Scripting (XSS) Attacks, Insecure Deserialization, Using components with known vulnerabilities, Insufficient Logging and Monitoring

IDS Evasion Techniques - Insertion Attack, Evasion, Denial-of-Service Attack (DoS), Obfuscating, False Positive Generation, Session Splicing, Unicode Evasion, Fragmentation Attack, Overlapping Fragments, Time-To-Live Attacks, Invalid RST Packets, Urgency Flag, Polymorphic Shellcode, Protection against IDS Evasion

Firewall Evasion Techniques - IP Address Spoofing, Source Routing, Tiny Fragments, Bypass Blocked Sites Using IP Address in Place of URL, Bypass Blocked Sites Using Anonymous Website Surfing Sites, Bypass a Firewall - Proxy Server, ICMP Tunneling Method, ACK Tunneling Method, HTTP Tunneling Method, SSH Tunneling Method, Protection against Firewall Evasion

Learning Resources

1.6

1.7

- 1. EC-Council Certfied Ethical Hacking Review Guide, Wiley India Edition, 2012.
- 2. RafayBaloch, Ethical Hacking and Penetration Testing Guidell, CRC Press, 2015
- 3. Patrick Engebretson, The Basics of Hacking and Penetration Testing, Elsevier, 2013.
- 4. https://www.darkwiki.in/certified-ethical-hacker-v10-course-free-download/

Comparing Security Audit, Vulnerability Assessment,

Module	Topic	No. of	Course
	Topic		
No.		Hours	Outcome
1.	Ethical Hacking		
1.1	Ethical Hacking	1	CO1
1.2	Scope and Limitations of Ethical Hacking		
1.3	Skills of an Ethical Hacker		
1.4	Types of Penetration Testing	1	CO1
1.5	Phases of Penetration Testing		

and Penetration Testing,

Security Testing Methodology

Course Contents and Lecture Schedule

1

CO₁

1.8	Case Studies	1	CO1
2.	Information Security Laws and Standards		
2.1	Payment Card Industry Data Security Standard (PCI-DSS),	1	CO1
2.2	ISO/IEC 27001:2013,		
2.2	Health Insurance Portability and Accountability Act	1	CO1
0.0	(HIPAA)		
2.3	Sarbanes Oxley Act (SOX) The Digital Millennium Copyright Act (DMCA)	1	CO1
2.3	Federal Information Security Management Act	ı	001
۷.٦	(FISMA)		
2.5	Cyber Law in Different Countries		
2.6	State actors and Non state actors in Cyber attacks		
3.	Footprinting - Objectives		
3.1	Footprinting through Search Engines	1	CO2
3.2	Footprinting through Web Services		
3.3	Footprinting through Social Networking Sites		
3.4	Website Footprinting	1	CO2
3.5	Email Footprinting		
3.6	Network Footprinting		
3.7	Footprinting through Social Engineering		000
4.	Scanning Networks	4	CO2
4.1 4.2	Check for live systems Check for live ports	1 1	CO2
4.2	Scanning beyond IDS	'	
4.4	Banner Grabbing		
4.5	Scan for vulnerability	1	CO2
4.6	Network diagrams	•	002
4.7	Scanning Pen Testing.	1	CO2
5.	Enumeration		CO2
5.1	NetBIOS Enumeration	1	CO2
5.2	SNMP Enumeration		
5.3	UNIX/LINUX Enumeration		
5.4	LDAP Enumeration	1	CO2
5.5	NTP Enumeration		
5.6	SMTP Enumeration		
5.7	DNS Enumeration	1	CO2
5.8	Enumeration countermeasures		
6	System Hacking		200
6.1	Cracking Passwords	1	CO3
6.2	Types of Password Attacks	4	000
6.3	Sniffing and Spoofing	<u>1</u> 1	CO3
6.4 6.5	Escalating Privileges KeyloggersandAntiKeyloggers	1	CO3
			_
6.6 6.7	Spywares and Anti Spywares Rootkits and Anti Rootkits	<u>1</u> 1	CO3
7	Web Server Hacking	ı	COS
		1	CO4
7.0	Web Server Operations, IIS Web Server Architecture Impact of Web Server Attacks	I	CO4
7.1	DoS/DDoS Attacks	1	CO4
7.1 7.2	DNS Server Hijacking	ı	004
7.2	DNS Amplification Attack		
7.0	5145 / Implinoation / Ittaon		1

7.4	Directory Traversal Attacks	1	CO4
7.5	Man-in-the-Middle/Sniffing Attack		
7.6	Phishing Attacks	1	CO4
7.7	Web Cache Poisoning Attack		
7.8	Web Server Password Cracking		
7.9	Web Server Penetration Testing.	1	CO4
8	Web Application Hacking		
8.1	Injection Flaws	1	CO5
8.2	Broken Authentication		
8.3	Sensitive Data Exposure		
8.4	XML External Entity (XXE)		
8.5	Broken Access Control	1	CO5
8.6	Security Misconfiguration		
8.7	Cross-Site Scripting (XSS) Attacks	1	CO5
8.8	Insecure Deserialization	1	CO5
8.9	Using components with known vulnerabilities		
8.10	Insufficient Logging and Monitoring		
9	IDS Evasion Techniques		
9.1	Insertion Attack	1	CO6
9.2	Evasion		
9.3	Denial-of-Service Attack (DoS)		
9.4	Obfuscating		
9.5	False Positive Generation		
9.6	Session Splicing	1	CO6
9.7	Unicode Evasion		
9.8	Fragmentation Attack		
10	Firewall Evasion Techniques		CO6
10.1	IP Address Spoofing	1	CO6
10.2	Source Routing		
10.3	Tiny Fragments		
10.4	Bypass Blocked Sites Using IP Address in Place of		
	URL		
10.5	Bypass a Firewall	1	CO6
10.5.1	Using Proxy Server		
10.5.2	ICMP Tunneling Method		
10.5.3	ACK Tunneling Method		
10.5.4	HTTP Tunneling Method	1	CO6
10.5.5	SSH Tunneling Method		
10.6	Protection against Firewall Evasion	1	CO6
	Total Hours	36	

Course Designers:

1. C.Jeyamala jeyamala@tce.edu 2. M.Thangavel mtit@tce.edu

18ITPN0	CYBER FORENSICS	Category	L	Т	Р	Credit
		PE	3	0	0	3

Preamble

Securing relevant evidence from computer systems and other electronic devices requires a range of skills and a deep understanding of how data is stored and organized electronically. This course serves as an introduction to the technologies relevant to cyber forensics and provides the student with hands-on experience in collecting and analyzing electronic data.

Prerequisite

• Nil.

Course Outcomes

On the successful completion of the course students will be able to

CO Number	Course Outcome Statement	Weightage in %					
CO1	Describe the cyber forensics fundamentals and storage undamentals						
CO2	Illustrate the knowledge required to investigate, detect and prevent cyber crimes.						
CO3	Apply forensic analysis tools to recover important evidence for identifying cyber crime.						
CO4	Observe the crime scene based on the knowledge of forensics processes and procedures						
CO5	Collect evidences and investigate various system forensics 17%						
CO6	Use forensic tools for recovering evidences from computer and other digital storage devices	16%					

CO Mapping with CDIO Curriculum Framework

	TCE	Learn	ing Domain	Level	CDIO Curricular Components
CO#	Proficiency Scale	Y L COMMITIVA L ATTACTIVA L PSVCHOMOT		Psychomotor	(X.Y.Z)
CO1	TPS2	Understand	derstand Respond Set		1.3
CO2	TPS3	Apply	Value	Guided Response	1.3, 2.1.1, 2.4.1, 2.4.3, 2.4.4, 2.5.1, 2.5.2, 3.1.1, 3.1.2, 3.2.3, 3.2.4, 4.1.1
CO3	TPS3	Apply	Value	Guided Response	1.3, 2.1.1, 2.4.1, 2.4.3, 2.4.4, 2.5.1, 2.5.2, 3.1.1, 3.1.2, 3.2.3, 3.2.4, 4.1.1
CO4	TPS3	Apply	Value	Guided Response	1.3, 2.1.1, 2.4.1, 2.4.3, 2.4.4, 2.5.1, 2.5.2, 3.1.1, 3.1.2, 3.2.3, 3.2.4, 4.1.1
CO5	TPS3	Apply	Value	Guided Response	1.3, 2.1.1, 2.4.1, 2.4.3, 2.4.4, 2.5.1, 2.5.2, 3.1.1, 3.1.2, 3.2.3, 3.2.4, 4.1.1
CO6	TPS4	Analyze	Organize	Mechanism	1.3, 2.1.1, 2.4.1, 2.4.3, 2.4.4, 2.5.1, 2.5.2, 3.1.1, 3.1.2, 3.2.3, 3.2.4, 4.1.1

Mapping with Programme Outcomes and Programme Specific Outcomes

COs	РО	РО	РО	PO	РО	РО	PO	РО	РО	PO	PO	PO	PS	PS	PS
	1	2	3	4	5	6	7	8	9	10	11	12	01	02	O3
CO 1	S						S						L	L	
CO 2	М	L			М				М				L	L	L
CO 3	М	L			S				М				L	L	L
CO 4	М	L											L		
CO 5	М	L											L		
CO 6	М	L			S				S			M	L	L	L

S- Strong; M-Medium; L-Low

Assessment Pa	Assessment Pattern: Cognitive Domain							
Cognitive	As	Continu sessme	uous nt Tests		Assignme	Terminal		
Levels	1	2	3	3 1 2 3			Examination	
Remember	30	20	20	-	-	-	20	
Understand	30	40	40	-	-	-	40	
Apply	40	40	40	100	100	100	40	
Analyse	0	0	0	-	-	-	0	
Evaluate	0	0	0	-	-	-	0	
Create	0	0	0	-	-	-	0	

Assessment Pattern: Psychomotor							
Psychomotor Skill	Mini-project / Assignment/Practical Component						
Perception	-						
Set	30						
Guided Response	70						
Mechanism	-						
Complex Overt Responses	-						
Adaptation	-						
Origination	-						

Sample Questions for Course Outcome Assessment

Course Outcome1 (CO1):

- 1. Explain why securing the hard drive of the suspect's computer is more important than other file evidence on the hard drive.
- 2. How can a cyber-forensics help us reduce loss and liability?
- 3. What are the roles & responsibilities of cyber-forensic investigator?

Course Outcome2 (CO2):

- 1. Companies who recycle their computers by selling them on to someone else will aim to erase all data on their hard drive. However, this may not always be successful.
 - a) Outline how formatting the disk may not in fact achieve this aim.
 - b) Outline the possible effects on privacy if all of the data is not erased.
- 2. Explain the procedure for gathering evidence in the case of bank robbery.
- 3. Illustrate the tactics used in "Pulwama Attack" happened in 2019 and how to prevent these types of attacks?

Course Outcome3 (CO3):

- 1. Mention about the various data stored in an Apple iPhone. How these data will be analysed in a forensic laboratory.
- 2. Interpret the implications of "theft of information" in terms of national security.
- 3. An accounting company needed to review approximately 10 million pages of client internal documents in the context of an audit. The data resided in email, text documents, and file attachments. The original plan was to deploy a team of professionals at the client site for a three-month document review. How would your advanced document management services centre (DMSC) handle this document review of Computer Forensic Technology?

Course Outcome 4 (CO4):

- 1. Consider the case "Doctor accused of withholding treatment and erasing records", how you can prepare for this incident.
- 2. Discuss the methods used by criminals to hide or disguise certain files. For each method identify the countermeasures that can be taken by a computer forensic scientist.
- 3. Larry deposits a stolen third-party check into his account. No problems are detected during check clearance, and two days later cleared funds are available in Larry's account. Subsequently an ATM camera records Larry making cash withdrawal. The bank's forensics system analyses the video image and a match is found against the latest police records of Larry, wanted in connection with illegal drug activities. How would your forensic system continue to handle this analysis and explain it.

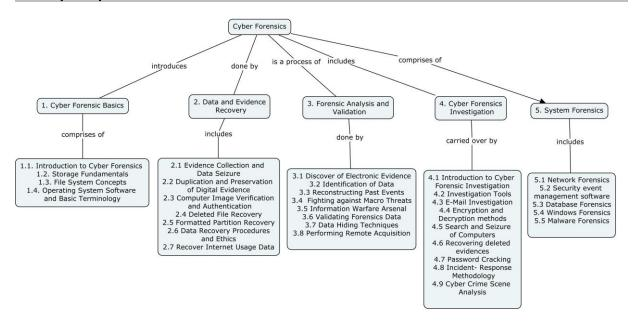
Course Outcome 5 (CO5):

- 1. A major hotel and casino needed to preserve legacy client digital linear tape (DLT) tapes and recover, extract, and host over 260 gigabytes of electronic data for attorney review. How would your computer forensics team go about preserving and recovering the electronic data?
- 2. An accounting firm was conducting an audit of a publicly owned company when they came upon some accounting irregularities. The irregularities were serious enough to potentially necessitate a re-stating of earnings. Considering the many scandals currently blighting the corporate sector, the accounting firm wished to confirm their findings before sounding any public alarms. They retained a CFST to conduct large-scale data mining to get to the bottom of the irregularities. How would a CFST (Computer Forensics Specialist Team) go about conducting a forensics data mining operation?
- **3.** A small landscaping company suspecting embezzlement hired a CFST to review their bookkeeper's computer. Explain how a CFST (Computer Forensics Specialist Team) would deal with this case in terms of Evidence Collection and Data Seizure.

Course Outcome 6 (CO6):

Course Outcome 6 is evaluated by exploring various cyber forensics tools and appropriate case studies through mini-project.

Concept Map



Syllabus

Cyber Forensic Basics- Introduction to Cyber Forensics- Storage Fundamentals- File System Concepts- Operating System Software and Basic Terminology.

Data and Evidence Recovery- Data Recovery- Evidence Collection and Data Seizure-Duplication and Preservation of Digital Evidence- Computer Image Verification and Authentication- Deleted File Recovery- Formatted Partition Recovery- Data Recovery Procedures and Ethics- Recover Internet Usage Data.

Case study: Introduction to Encase Forensic Edition- Forensic Tool Kit (FTK)

Forensic Analysis and Validation- Discover of Electronic Evidence-Identification of Data-Reconstructing Past Events Fighting against Macro Threats- Information Warfare Arsenal-Validating Forensics Data – Data Hiding Techniques- Erasing Hard Drives using Gutmann Algorithm– Performing Remote Acquisition.

Cyber Forensics Investigation- Introduction to Cyber Forensic Investigation- Investigation Tools- E-Mail Investigation- E-Mail Tracking- IP Tracking- E-Mail Recovery- Encryption and Decryption methods- Search and Seizure of Computers- Recovering deleted evidences-Password Cracking Incident- Response Methodology- Cyber Crime Scene Analysis.

System Forensics- Network Forensics- Firewalls- Intrusion Detection System- Security event management software-Mobile Device Forensics- Database Forensics- Web investigation- IP tracking- Server logs- Domain records-Windows Forensics- malware forensics- Google Forensics.

Learning Resources

- 1. John R. Vacca, "Computer Forensics: Computer Crime Scene Investigation", Charles River Media, Paperback Edition, 2015.
- 2. Nelson, Phillips, Enfinger, Steuart, "Computer Forensics and Investigations", Cengage Learning, India Edition, 2008.
- 3. Michelle Moore, "Cyber security Breaches and issues surrounding online threat protection", IGI Global Publication, 2017.

- 4. Bernadette H Schell, Clemens Martin, "Cybercrime", ABC CLIO Inc, California, 2004.
- 5. Marjie T Britz , "Computer Forensics and Cyber Crime: An Introduction, 2/e, Pearson Education ISBN:9788131764015
- 6. Chad Steel, "Windows Forensics", Wiley India, 2006.
- 7. Majid Yar, "Cybercrime and Society", Sage Publications, 2006.
- 8. Robert M Slade, "Software Forensics", Tata McGraw Hill, 2004.

Course Contents and Lecture Schedule						
Module	Topic	No. of	Course			
No.	Cyber Forensic Basics	Hours	Outcome			
1.1	~	1				
1.2	Introduction to Cyber Forensics	1				
1.3	Storage Fundamentals	1	<u> </u>			
	File System Concepts On anothing System Software and Regio Torming leave		CO1			
1.4	Operating System Software and Basic Terminology	1				
2.	Data and Evidence Recovery					
2.1	Data Recovery					
2.1.1	Evidence Collection and Data Seizure	2				
2.1.2	Duplication and Preservation of Digital Evidence		000			
2.1.3	Computer Image Verification and Authentication		CO2			
2.2	Deleted File Recovery	1				
2.3	Formatted Partition Recovery	1				
2.4	Data Recovery Procedures and Ethics	1				
2.5	Recover Internet Usage Data	•				
	dy: Introduction to Encase Forensic Edition- Forensic	3	CO6			
Tool Kit(F	,		000			
3.	Forensic Analysis and Validation					
3.1	Discover of Electronic Evidence					
3.2	Identification of Data	2				
3.3	Reconstructing Past Events Fighting against Macro	2				
	Threats					
3.4	Information Warfare Arsenal	1	CO3			
3.5	Validating Forensics Data	1				
3.6	Data Hiding Techniques					
3.7	Erasing Hard Drives	2				
3.8	Performing Remote Acquisition					
4.	Cyber Forensics Investigation					
4.1	Introduction to Cyber Forensic Investigation	4				
4.2	Investigation Tools	1				
4.3	E-Mail Investigation					
4.3.1	E-Mail Tracking	•				
4.3.2	IP Tracking	2	CO4			
4.3.3	E-Mail Recovery					
4.4	Encryption and Decryption methods	1	1			
	71		1			

4.5	Search and Seizure of Computers	1	
4.6	Recovering deleted evidences	1	
4.7	Password Cracking	1	
4.8	Incident- Response Methodology	1	
4.9	Cyber Crime Scene Analysis	1	
5.	System Forensics		
5.1	Network Forensics	1	
5.2	Security event management software		
5.3	Mobile Device Forensics	1	CO5
5.4	Database Forensics	1	
5.5	Windows Forensics	1	
5.6	Malware Forensics	2	
Case stud	y: Forensics Tool Exploration	3	CO6
	Total Lecture Hours	36	

Course Designers:
1. R.Parkavi rpit@tce.edu sujithait@tce.edu 2. S.Sujitha

18ITPP0	BLOCKCHAIN TECHNOLOGIES	Category	L	Т	Р	Credit
		PE	3	0	0	3

Preamble

Blockchain is an emerging technology platform for developing decentralized applications and data storage, over and beyond its role as the technology underlying the crypto currencies. The basic tenet of this platform is that it allows one to create a distributed and replicated ledger of events, transactions, and data generated through various IT processes with strong cryptographic guarantees of tamper resistance, immutability, and verifiability. After successful completion of this course, students can build their own application with blockchain and crypto currency concepts.

Prerequisite

18IT520 Information Security

Course Outcomes

On the successful completion of the course students will be able to

CO	Course Outcome Statement	Weightage
Number		in %
CO1	Demonstrate the need and usage of cryptographic algorithms in blockchain technology.	11
CO2	Explain the significance of blocks, proof-of-work, and consensus building in blockchain technology	27
CO3	Explain the functional/operational aspects of trading and mining using crypto currencies.	12
CO4	Demonstrate verifiability and correctness of smart contracts in Blockchain.	16
CO5	Develop blockchain applications and write smart contracts in Hyperledger platform.	14
CO6	Analyze the impact and challenges of Blockchain implementation in various domains like finance, Health care etc.	20

CO Mapping with CDIO Curriculum Framework

CO	TCE	Learr	ning Domair	n Level	CDIO Curricular Components
#	Proficiency Scale	Cognitive	Affective	Psychomotor	(X.Y.Z)
CO1	TPS3	Apply	Value	Mechanism	1.3, 2.1.1, 2.2.3, 2.3.1, 2.4.1, 2.5.1, 2.5.2, 3.1.1, 3.1.2, 3.2.3
CO2	TPS2	Understand	Respond	Guided Response	1.3
CO3	TPS3	Apply	Value	Mechanism	1.3, 2.1.1, 2.2.3, 2.3.1, 2.4.1, 2.5.1, 2.5.2, 3.1.1, 3.1.2, 3.2.3
CO4	TPS3	Apply	Value	Mechanism	1.3, 2.1.1, 2.2.3, 2.3.1, 2.4.1, 2.5.1, 2.5.2, 3.1.1, 3.1.2, 3.2.3
CO5	TPS3	Apply	Value	Mechanism	1.3, 2.1.1, 2.2.3, 2.3.1, 2.4.1, 2.5.1, 2.5.2, 3.1.1, 3.1.2, 3.2.3
CO6	TPS4	Analyze	Organize	Complex Overt Response	1.3, 2.1.1, 2.2.3, 2.3.1, 2.4.1, 2.5.1, 2.5.2, 3.1.1, 3.1.2, 3.2.3

Mapping with Programme Outcomes and Programme Specific Outcomes

Cos	PO 1	PO 2	PO 3	PO 4	PO 5	PO 6	PO 7	PO 8	PO 9	PO 10	PO 11	PO 12	PSO 1	PSO 2	PSO 3
CO1	S	M	L	•			•				•••		M		
CO2	М	L											L		
CO3	S	М	L										М		
CO4	S	М	L		S				М			М	М	S	М
CO5	S	М	L		S				М			М	М	S	М
CO6	S	S	М	L					М				S		

S- Strong; M-Medium; L-Low

AssessmentPattern: Cognitive Domain

Assessmenti attern. Oogintive Domain								
	C	ContinuousAssessm			Assignm			
Cognitive		ent ⁻	Tests			Terminal		
Levels	1	2	3	1	2	Examination		
Remember	20	20	10				10	
Understand	40	40	20				30	
Apply	40	40	40	100	100	60	40	
Analyse			30			40	20	
Evaluate								
Create								

Assignment 3 involves case study on applications of blockhain technology in various domains AssessmentPattern: Psychomotor

Psychomotor Skill	Miniproject/Assignment/Practical Component
Perception	
Set	
Guided Response	30
Mechanism	40
Complex Overt Responses	30
Adaptation	
Origination	

Sample Questions for Course Outcome Assessment

Course Outcome1(CO1):

- 1. Enumerate four points of the elliptic curve $Y^2 = X^3 + 9X + 5$ over F_{13} .
- 2. Differentiate strong and weak collision resistance.
- 3. Find two distinct inputs such that the corresponding SHA-256 hash function outputs coincide in the initial 28 bits.

Course Outcome2(CO2):

- 1. What are Merkle trees? How important are Merkle trees in Blockchains?
- 2. The Merkle Patricia trie corresponding to the key-value pairs { 646f: 'verb', 646f67: 'puppy', 646f6765: 'coin', 686f727365: 'stallion' } is given below. Suppose the last key-value pair (corresponding to the value 'stallion') is deleted from the trie. Write down the modified trie.
 - rootHash [<16>, hashA]

- hashC [<20 6f 72 73 65>, 'stallion']
- hashB [<00 6f>, hashD]
- hashD [<>, <>, <>, <>, <>, hashE, <>, <>, <>, <>, <>, <>, <>, <>, 'verb']
- hashE [<17>, hashF]
- hashF [<>, <>, <>, <>, <>, hashG, <>, <>, <>, <>, <>, <>, <>,
 'puppy']
- hashG [<35>, 'coin'].
- 3. Explain PoW (Proof of Work) in blockchain.

Course Outcome3(CO3):

- 1. Alice wants to buy a book from Bob. He emails his Bitcoin P2PKH address to Alice. But a single character is missing from the address. Bob made a mistake while typing it. How can Alice find the location and value of the missing character in the address without contacting Bob?
- 2. The merchant Bob wants to create a vanity P2PKH address to share with this customers. He wants it to start with the characters 1bob.... How can he generate such an address?
- 3. Suppose a merchant waits for six confirmations on a Bitcoin payment before transferring some goods to a customer. Describe how a 51% attacker can execute a double spend attack on such a merchant.

Course Outcome 4 (CO4):

- 1. Explain transaction malleability in smart contracts.
- 2. Write the procedure with reference to micropayments contracts:
 - Creating refund transaction
 - Getting paid for first page edits
- 3. Write pseudocodes for smart contract creation and currency allocation.

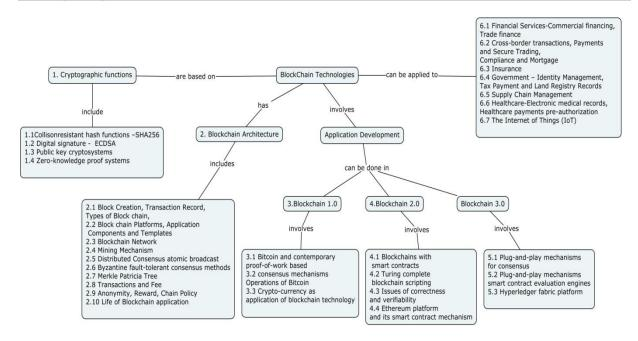
Course Outcome 5 (CO5):

- 1. Suppose a Hyperledger Fabric network requires an application to get three endorsements before a transaction proposed by it is added to the blockchain. Explain the steps involved starting from the transaction proposal by the application to the addition of the transaction in the blockchain. Assume there are four peers P1, P2, P3, P4 connected by the same channel who can endorse a transaction.
- 2. Explain the salient features of Hyperledger fabric.
- 3. Describe the process of ensuring multitenancy in Hyperledger.

Course Outcome6(CO6):

- 1. Analyze the impact of blockchain technologies other than cryptocurrency.
- 2. Explain how blockchain technology can be applied in manufacturing industry.
- 3. Present a detailed report on the application of blockchain technology in electronic records of patients in healthcare industry

Concept Map



Syllabus

Cryptographic primitives in Blockchain

Applications of Collison-resistant hash functions – SHA 256, Digital signature -ECDSA, public key cryptosystems, zero-knowledge proof systems

Blockchain - Architecture

Block Creation, Transaction Record, Types of Block chain, Block chain Platforms, Application Components and Templates, Blockchain Network, Distributed Consensus atomic broadcast, Byzantine fault-tolerant consensus methods, Merkle Patricia Tree, Gas Limit, Transactions and Fee, Anonymity, Mining Mechanism – Energy efficiency, Reward, Chain Policy, Life of Blockchain application, Limitations of Blockchain Technology

Blockchain 1.0

Bitcoin and contemporary proof-of-work based consensus mechanisms, operations of Bitcoin, Crypto-currency as application of blockchain technology

Blockchain 2.0

Blockchains with smart contracts and Turing complete blockchain scripting – issues of correctness and verifiability, Ethereum platform and its smart contract mechanism

Blockchain 3.0 – Plug-and-play mechanisms for consensus and smart contract evaluation engines, Hyperledger fabric platform

Blockchain - Use cases

Financial Services-Commercial financing, Trade finance, Cross-border transactions, Payments and Secure Trading, Compliance and Mortgage, Insurance, Government – Identity Management, Tax Payment and Land Registry Records, Supply Chain

Management, Healthcare-Electronic medical records, Healthcare payments preauthorization, The Internet of Things (IoT)

Learning Resources

- Melanie Swa, "Blockchain Blueprint for New Economy", O'Reilly, First Edition 2015
- Andreas Antonopoulos, "Mastering Bitcoin: Unlocking Digital Cryptocurrencies", O'Reilly, Second Edition, 2018.
- S. Shukla, M. Dhawan, S. Sharma, S. Venkatesan, 'Blockchain Technology: Cryptocurrency and Applications', Oxford University Press, 2019.
- Josh Thompson, 'Blockchain: The Blockchain for Beginnings, Guild to Blockchain Technology and Blockchain Programming', Create Space Independent Publishing Platform, 2017.
- Zero to Blockchain An IBM Redbooks course, by Bob Dill, David Smits https://www.redbooks.ibm.com/Redbooks.nsf/RedbookAbstracts/crse0401.html
- https://swayam.gov.in/nd1_noc19_cs63/
- Hyperledger Fabric https://www.hyperledger.org/projects/fabric
- https://www.packtpub.com/big-data-and-business-intelligence/hands-blockchainhyperledger
- Public github repository with code samples:
 https://github.com/HyperledgerHandsOn/trade-finance-logistics
- https://www.ee.iitb.ac.in/~sarva/courses/EE465/Autumn2019.html

Course Contents and Lecture Schedule					
Module	Topic	No. of	Course		
No.		Hours	Outcome		
1.	Cryptographic primitives in Blockchain		CO1		
1.1	Collison-resistant hash functions –SHA256	1	CO1		
1.2	Digital signature - ECDSA	1	CO1		
1.3	Public key cryptosystems	1	CO1		
1.4	Zero-knowledge proof systems	1	CO1		
2	Block Chain – Architecture		CO2		
2.1	Block Creation, Transaction Record, Types of Block chain,	1	CO2		
2.2	Block chain Platforms, Application Components and Templates	1	CO2		
2.3	Blockchain Network	1	CO2		
2.4	Mining Mechanism	2	CO2		
2.5	Distributed Consensusatomic broadcast	1	CO2		
2.6	Byzantine fault-tolerant consensus methods	1	CO2		
2.7	Merkle Patricia Tree	2	CO2		
2.8	Transactions and Fee	1	CO2		
2.9	Anonymity, Reward, Chain Policy	1			

2.10	Life of Blockchain application	1	CO2
3	Blockchain 1.0		CO3
	Bitcoin and contemporary proof-of-work based	1	CO3
3.1	consensus mechanisms		
3.2	Operations of Bitcoin	2	CO3
3.3	Crypto-currency as application of blockchain	1	CO3
	technology		
4	Blockchain 2.0		CO4
4.1	Blockchains with smart contracts	1	CO4
4.2	Turing complete blockchain scripting	2	CO4
4.3	Issues of correctness and verifiability	1	CO4
4.4	Ethereum platform and its smart contract mechanism	2	CO4
5	Blockchain 3.0		CO5
5.1	Plug-and-play mechanisms for consensus	1	CO5
5.2	Plug-and-play mechanisms smart contract evaluation	1	CO5
	engines		
5.3	Hyperledger fabric platform	2	CO5
6	Blockchain – Use cases		CO6
6.1	Financial Services-Commercial financing, Trade	1	CO6
	finance		
6.2	Cross-border transactions, Payments and Secure	1	CO6
6.3	Trading, Compliance and Mortgage		CO6
	Insurance		
6.4	Government – Identity Management, Tax Payment	1	CO6
	and Land Registry Records		
6.5	Supply Chain Management	1	CO6
6.6	Healthcare-Electronic medical records, Healthcare	1	CO6
	payments pre-authorization		
6.7	The Internet of Things (IoT)	1	CO6
	Total Lecture Hours	36	

Course Designers:

C.Jeyamala jeyamala@tce.edu
 R.Parkavi parkaviravi@gmail.com

18ITPQ0	SOFTWARE TESTING	Category	L	Т	Р	Credit
		PE	3	0	0	3

Preamble

The course presents a comprehensive study of software testing concepts, principles, methodologies, management strategies. The purpose of this course is to build the skills necessary to perform software testing at the function, class and application level.

Prerequisite

Basic knowledge in Software Engineering

Course Outcomes

On the successful completion of the course students will be able to

CO Number	Course Outcome Statement	Weightage in %
CO1	Describe test management activities like strategies development, planning and progress monitoring	19%
CO2	Demonstrate agile testing practices in the project team	20%
CO3	Develop test cases and test scripts using appropriate testing tools and techniques	22%
CO4	Determine test adequacy state for test enhancement	14%
CO5	Practice defect management process using suitable tools	11%
CO6	Use software testing tools for performing application testing	14%

CO Mapping with CDIO Curriculum Framework **CDIO Curricular Components** TCE Learning Domain Level CO# **Proficiency** (X.Y.Z)Cognitive Affective Psychomotor Scale Guided CO1 1.3, 2.4.1, 2.4.7, 2.5.1, 2.5.2, 3.2 TPS2 Understand Respond Response 1.3, 2.4.3, 2.4.4, 2.4.7, 2.5, 3.1, CO₂ TPS3 **Apply** Value Mechanism 3.2 1.3, 2.4.3, 2.4.4, 2.4.7, 3.2, 4.5.4, CO₃ TPS3 Mechanism Value Apply 4.5.5, 1.3, 2.4.3, 2.4.4, 2.4.7, 3.2, 4.5.3, CO4 TPS3 **Apply** Value Mechanism 4.5.5 CO₅ TPS3 Value Mechanism 1.3, 2.4.6, 3.2, 4.5.5, Apply 1.3, 2.4.3, 2.4.4, 2.4.6, 2.4.7, CO6 TPS3 Value Mechanism Apply 3.1.2, 3.2,

Марр	Mapping with Programme Outcomes and Programme Specific Outcomes														
COs	PO 1	PO 2	PO 3	PO 4	PO 5	PO 6	PO 7	PO 8	PO 9	PO 10	PO 11	PO 12	PSO 1	PSO 2	PSO 3
CO 1	М	L	J	<u> </u>	0	Ü	,	S	J	10	М	12	L		L
CO 2	S	М	L		S			S	S	S		М	М	М	М
CO	S	М	L		S			S				S	М	М	L

3													
CO 4	S	М	L			S				М	М		Г
CO 5	S	М	L	S		S					М	М	L
CO 6	S	М	L	S		S	S	S	S	М	М	М	S

S- Strong; M-Medium; L-Low

Assessment Pa	attern: Cog	nitive Do	main					
Cognitive	Continu	ous Ass Tests	sessment		Assignme	Terminal		
Levels					2	3	Examination	
Remember	30	20	20	-	-	-	20	
Understand	30	40	40	40	-	-	40	
Apply	40	40	40	60	100	100	40	
Analyse	0	0	0	-	-	-	0	
Evaluate	0	0	0	-	-	-	0	
Create	0	0	0	-	-	-	0	

AssessmentPattern: Psychomotor	
Psychomotor Skill	Mini-project / Assignment/Practical Component
Perception	-
Set	-
Guided Response	30
Mechanism	70
Complex Overt Responses	-
Adaptation	-
Origination	-

Sample Questions for Course Outcome Assessment

Course Outcome1 (CO1):

- 1. List and explain the different types of test reports that are generated in test progress monitoring and control.
- Outline the Software Testing Principles.
- 3. Rewrite the benefits of detecting defects earlier in SDLC.

Course Outcome2 (CO2):

- 1. Agile and Scrum methodologies are used to complete a project at earliest. Implementing agile principles results in customer satisfaction where as scrum is known for its flexible feature as per the requirements. How will you choose the number of resources required to your scrum team? Justify your answer.
- 2. As a tester what should be your approach when requirements change continuously? How can you implement scrum in an easy way to your project?
- 3. For the following requirements of a simple String calculator with a method int Add(string numbers), check whether the input is ok: "1\n2,3" will produce result as 6. Also check the program using Test Driven Development if the method can take 0, 1 or 2 numbers,

and will return their sum, for an empty string it will return 0, for example "" or "1" or "1,2". Allow the Add method to handle an unknown amount of numbers. Allow the Add method to handle new lines between numbers instead of commas.

Course Outcome3 (CO3):

- 1. Airbnb, founded in 2008, is now well known around the world. The online market place allows people to rent their homes (or private and shared rooms) to travellers, who can book them. It has recently expanded to also offer bookable "Experiences" for example, a coffee shop tour in a city with a local who knows the best spots. In addition, it offers guides to major cities and lists events available in some of them. For the given scenario what kind of Testing to be done in the Airbnb website and justify your answer.
- 2. A 70kb page would not take more than 15 seconds to load for the worst connection of 28.8kbps modem (latency=1000 milliseconds), while the page of the same size would appear within 5 seconds for the average connection of 256kbps DSL (latency=100 milliseconds).A 1.5mbps T1 connection (latency=50 milliseconds) would have the performance benchmark set as 1 second to achieve this target. Performance/Load/Stress Testing which will be preferred and why?
- 3. The following example illustrates the definition of (valid and invalid) equivalence classes and the corresponding test case values. The software module in question calculates entrance ticket prices for the Golden Splash Swimming Centre. The Centre's ticket price depends on four variables: day (weekday, weekend), visitor's status (OT = one time, M =member), entry hour (6.00–19.00,19.01–24.00) and visitor's age (up to 16, 16.01–60, 60.01–120).Identify the valid and invalid EC's for the above.

Course Outcome 4 (CO4):

- 1. Outline the Test Enhancement Procedure used in assessing the test adequacy with neat diagram.
- 2. Consider the following function foo that is required to return the sum of two integers. int foo(int x, y)

{return (x-y);}

Create different mutants and detect the errors in the given piece of code.

3. Consider the program to find the roots of quadratic equation and assess the test adequacy using Statement Coverage and Block Coverage using your own test data.

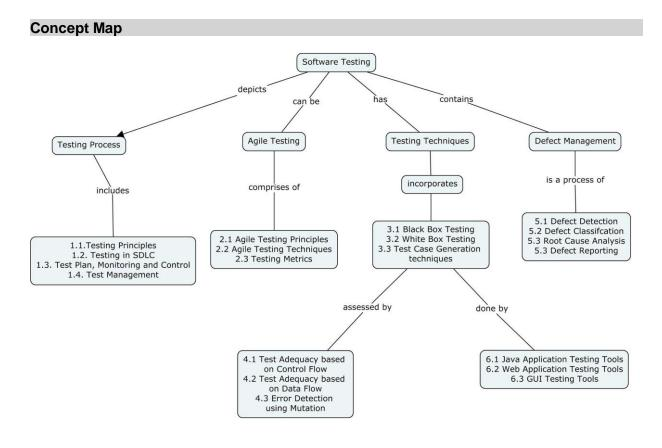
Course Outcome 5 (CO5):

- 1. Consider the following scenarios,s
- If the user tries to do online shopping and the application does not load or server unavailable message pops up.
- The user performs adding an item to the cart, the number of quantities added is incorrect/wrong product gets added.
- The user makes the payment and after the payment, the order stays in the cart as reserved instead confirmed.
- The system accepts the order but finally, cancels the order after half an hour due to any issues.
- The system accepts the "Add to Cart" on double click only instead on a single click.
- The Add To Cart button is spelt as Add To Cart.

Identify the Defect Priority and Severity Levels of each scenario.

- 2. In the email service provider like Yahoo or Gmail, after typing the correct Username and the password, instead of logging in, the system crashes or throws the error message; this defect is classified as critical as this defect makes the whole application unusable. Develop the Defect Report.
- 3. Construct Fish Bone Diagram and derive test cases from it through decision table for the following specifications.

User must input the string length (upto 80) and the character to search for. If the string length is out-of-range, an error message will appear. If the character appears in the string, its position will be reported. If the character is not in the string, error message "Not found" will be the output.



Syllabus

Testing Process

Principles of Software Testing - Testing in Software Development Life Cycle –Test Planning, Monitoring and Control- Test Analysis- Test Design- Test Implementation- Test Execution-Evaluating exit criteria and Reporting- Test Closure Activities - Test Analyst's task

Agile Testing

Agile Testing Lifecycle – Testing skills – Role of testers - Testing Methods – Test Driven Development – Acceptance Test-Driven Development – Behaviour-driven Development —

Agile Testing Practices and Techniques – Agile Testing Quadrants – Agile Testing in SCRUM - Work products – Testing Metrics

Testing Techniques and Tests Generation

Black Box testing – White Box testing - Regression Testing – Specification-based techniques Equivalence Partitioning- Boundary Value Analysis- Decision Tables- Cause Effect Graph-Use case testing- State Transition Testing- Combinatorial Testing- User Story Testing-Domain Analysis- Applying techniques to Requirements – Defect-based Techniques-Experience-based techniques

Test Adequacy Assessment and Enhancement – Basics- Adequacy criteria based on Control Flow- Adequacy criteria based on data flow- Mutation and Mutants- Fault Detection using Mutation

Defect Management

Defect detection - Defect Classification - Root Cause Analysis - Defect Reporting Case Study- NASA Metrics DATA SET for Defect Prediction

Testing tools

Testing tools - Test Automation - Java Application Testing tools like JUnit, JMeter, Maven - Web Application Testing tools like Selenium - GUI testing tools

Learning Resources

- 1. Dorothy Graham, Rex Black, Erik Van, "Foundations of Software Testing", Cengage Learning EMEA; 4th edition edition (August 9, 2019)
- 2. Lisa Crispin, Janet Gregory, "Agile Testing: A Practical Guide for Testers", Addison-Wesley Professional, 2009
- 3. Srinivasan Desikan ,Gopalasamy Ramesh, "Software Testing principles and practices", Pearson Education , First Edition, 2009
- 4. AdityaP.Mathur "Foundations of Software Testing ", Pearson education, First Edition, 2008.
- 5. Rex Black, "Advanced Software Testing", Cengage Learning EMEA, 2nd edition, a Guide to ISTQB Certification course, Dec 2015.
- 6. Lisa Crispin, Janet Gregory, "Agile Testing Condensed", Library and Archives Canada, 2019.
- 7. Krishna Rungta, "Selenium Learn in one day", published on Amazon digital services, 2017.

Module No.	Topic	No. of Hours	Course Outcome
1.	Testing Process	1	
1.1	Principles of Software Testing	'	
1.2	Testing in Software Development Life Cycle	1	CO1
1.3	Test Planning, Monitoring and Control	1	
1.4	Test Analysis	1	
1.5	Test Design	'	

2.2		-	
2.	Agile Testing Agile Testing Lifecycle	1	
	Testing skills , Role of testers		
2.3	Testing Methods		
2.3.1	Test Driven Development	2	
2.3.2	Acceptance Test-Driven Development		CO2
2.3.3	Behaviour-driven Development	1	
2.3.4	Agile Testing in SCRUM	2	
2.4	Agile Testing Practices and Techniques		
2.5	Agile Testing Quadrants , Work products, Testing	1	
	Metrics		
Case St	udy: Test Automation	2	CO6
3.	Testing Techniques and Tests Generation	1	
3.1	Black Box testing	•	
3.2	White Box testing	1	
3.3	Regression Testing	•	
3.4	Specification-based techniques		
3.4.1	Equivalence Partitioning		CO3
3.4.2	Boundary Value Analysis	2	
3.4.3	Decision Tables		
3.4.4	Cause Effect Graph		
3.5	Use case testing		
3.6	State Transition Testing	2	
3.7	Combinatorial Testing		
3.8	User Story Testing		
3.9	Domain Analysis	2	
3.10	Defect-based Techniques	2	
3.11	Experience-based techniques		
Case S	tudy: Web Application Testing Tools, Java Application	3	CO6
Testing	Tools, GUI Testing Tools	3	000
4.	Test Adequacy Assessment and Enhancement	1	
4.1	Basics	ı	
4.2	Adequacy criteria based on Control Flow	1	
4.3	Adequacy criteria based on data flow	1	CO4
4.4	Mutation and Mutants	2	
4.5	Fault Detection using Mutation	2	
5.	Defect Management	4	
5.1	Defect Detection	1	

5.2	Defect Classification	1	CO5
5.3	Root Cause Analysis	1	
5.4	Defect Reporting	1	
Case Stud	dy: NASA Metrics Dataset		
	Total Lecture Hours	36	

Course Designers:

A.M. Abirami abiramiam@tce.edu
 S.Sujitha sujithait@tce.edu

18ITPR0	C# AND .NET FRAMEWORK	Category	L	Т	Р	Credit
		PE	3	0	0	3

Preamble

This subject will enable students to understand the .Net Framework as a whole and technologies that constitute the framework. The student will gain programming skills in C# both in basic and advanced levels. It will help them to develop applications (windows based application, web based application and web services) using C#.

Prerequisite

• 18IT320-Object Oriented Programming

Course Outcomes

On the successful completion of the course students will be able to

CO	Course Outcome Statement	Weightage***
Number		in %
CO1	Explain the .Net framework components of CLR, CTS and JIT	17
CO2	Implement the basic concepts of OOP and delegates- events using C# programming language and apply Framework Base Classes for different applications	22
CO3	Develop a components in assemblies and implement the reflection class in any applications	13
CO4	Construct the different types of applications like windows based application, web based applications and able to retrieve data using ADO.Net	22
CO5	Make use of Windows Communication Foundation, Windows Presentation Foundation, Windows Workflow Foundation	13
CO6	Examine a simple project that incorporates all important features of NET Framework.	13

^{***} Weightage depends on Bloom's Level, number of contact hours,

CO Mapping with CDIO Curriculum Framework

CO	TCE	Learr	ning Domair	n Level	CDIO Curricular Components
#	Proficiency Scale	Cognitive	Affective	Psychomotor	(X.Y.Z)
CO1	TPS1	Understand	Respond	Guided Response	1.2,2.3.1,2.3.2
CO2	TPS3	Apply	Value	Mechanism	1.3, 2.1.1, 2.1.2, 2.4.5, 2.4.6, 2.5, 4.1, 4.5.3
CO3	TPS3	Apply	Value	Mechanism	1.3, 2.1.1, 2.1.2, 2.4.5, 2.4.6, 2.5, 4.1, 4.5.3
CO4	TPS3	Apply	Value	Mechanism	1.3, 2.1.1, 2.1.2, 2.4.5, 2.4.6, 2.5, 4.1, 4.5.3
CO5	TPS3	Apply	Value	Mechanism	1.3, 2.1.1, 2.1.2, 2.4.5, 2.4.6, 2.5, 4.1, 4.5.3
CO6	TPS3	Analyse	Organise	Complex Overt Responses	1.3, 2.1.1, 2.1.2, 2.4.5, 2.4.6, 2.5, 3.1, 3.2, 4.1, 4.5.3

Mapp	Mapping with Programme Outcomesand Programme Specific Outcomes														
Cos	PO1	PO2	PO	РО	PO	РО	PO	PO	РО	PO1	PO1	PO1	PSO	PSO	PSO
			3	4	5	6	7	8	9	0	1	2	1	2	3
CO1	M	L											L	L	
CO2	S	М	L		S	S	L	L				С	M	S	L
CO3	S	М	L		S	S	L	L				S	М	S	L
CO4	S	М	L		S	S	L	L				S	М	S	L
CO5	S	М	L		S	S	L	L				S	М	S	L
CO6	S	S	М	L	S	S	L	S	S	S	S	S	S	S	S

S- Strong; M-Medium; L-Low

AssessmentP	attern: Cog	nitive	Domain				
Cognitive		ontinu essme	ious nt Tests		Assignme	Terminal	
Levels	1	2	3	1	2	3	Examinati on
Remember	0	0	0	-	-	-	0
Understand	30	10	30	10	10	10	30
Apply	60	80	60				60
Analyse	10	10	10				10
Evaluate	0	0	0				0
Create	0	0	0	-	-	-	0

CAT 2 is evaluated by Lab exams and Assignment 1,2,3 is also evaluated by Lab experiment.

CO2, CO3, CO4 and CO6 are evaluated by laboratory sessions/assignments Attainment of course outcome 6 is evaluated through mini project which involves design and development of simple applications in .NET framework.

Assignments are evaluated through rubrics. Some of the assignment problems include: (but not limited to)

- 1. Implement delegates and events to solve the complex programming areas.
- 2. Create a DLL component that may be used by another application
- 3. Implement crystal report in any application
- 4. Include different database for your application
- 5. Prepare the best Desktop framework for any application

AssessmentPattern: Psychomotor	
Psychomotor Skill	Miniproject/Assignment/Practical Component
Perception	-
Set	-
Guided Response	20
Mechanism	60
Complex Overt Responses	20
Adaptation	-
Origination	-

Sample Questions for Course Outcome Assessment**

^{** (2} to 3 at the cognitive level of course outcome)

Course Outcome1 (CO1):

- 1. List .Net framework components like a CLR, CTS, and CLS.
- 2. Recall the features of Managed Code.
- 3. List any of different types of compilation.
- 4. Retrieve the use of delegates and events
- 5. List the types of assemblies.
- 6. Describe the namespace in which .Net have the data functionality classes.
- 7. Describe are the two fundamental objects in ADO.NET.
- 8. List difference between dataset and data reader.
- 9. Recall the major difference between classic ADO and ADO.NET

Course Outcome2 (CO2):

- 1. Summarize .Net framework with core components.
- 2. Summarize various Base classes in the .Net Framework.
- 3. Explain jagged array and its use with simple example.
- 4. Explain the Lambda Expression with examples.
- 5. Explain various types of Assemblies with necessary examples.
- 6. How will you handle the Language Integrated Query for Relational Data in the applications?
- 7. Classify the Basic components of ADO.NET environment for different data providers.
- 8. How do you access the different web service from various web applications?
- 9. Interpret the need of windows workflow foundation in the application.

Course Outcome3 (CO3):

- 1. Implement a program for System.IO namespace.
- 2. Implement a program to connect the database using System.Data.OleDb.
- 3. Carryout C# program to implement the string manipulation.
- 4. Implement a C# program for the following concepts.
- a. Delegates
- b. Event handling
- 5. Implement the LIQRD operation for the following
- a. Select
- b. Count
- c. Min. Max
- d. Distinct
- e. Intersect
- 6. Implement a window based application for Employee payroll management.
- 7. Using C# implement the following assemblies:
- a) Private
- b) Shared
- c) Single file
- d) Multi file.

Course Outcome4 (CO4):

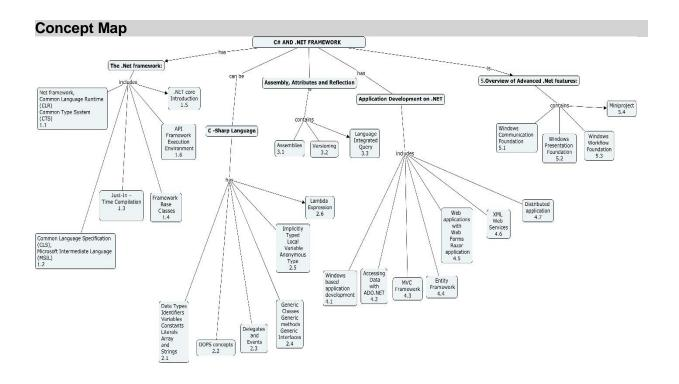
Compare and contrast the characteristic of the following Namespace
☐ System.Data
□ System.Collection
□ System.Drawing
□ System.Text
2. Explain the difference between an ADO.NET Dataset and an ADO Record set? If

What is the steps you will take to improve performance? Will you use dataset or data reader?

- 3. Compare the different ways to get the assembly (System.Reflection.Assembly.) for a given type in .Net4. Compare the different types of assemblies and justify usage.
- 4. Compare and contract LINQ to SQL attribute-based approach to mapping a LINQ to SQL object model to a SQL Server database.

Course Outcome 5 (CO5):

- 1. Create WCF application to implement any webservice...
- 2. Create a Windows Workflow foundation for flight booking system which includes the following condition1.Ask for passenger name.2.Ask for city from where passenger wants to fly.3.Ask for destination city.4.Project will have list of cities in a dictionary. It will search city names in same.5.If it finds both cities in dictionary, it will display 'Booking confirmed'. (Assuming there is unlimited space in airplane and everyone can get a window seat!)6. Otherwise, apologize with passenger Course Outcome 6 (CO6):
- 1. Design and implement a C# Program for making Student mark list using Delegates and event
- 2. Design and implement a C# Program for Online Bus Reservation system using Generic classes, methods and interfaces.
- 3. Design a service oriented architecture to provide weather services. Implement the same using C#
- 4. Design and implement a C# program using ADO.NET to perform operations of a library
- 5. Design a calculator web-service. Test this program using a client program.
- 6. Create a program structure that can connect with multiple databases seamlessly to display the details of student table in a data grid control



Syllabus

The .Net framework: Introduction, .Net framework, Common Language Runtime (CLR), Common Type System (CTS), Common Language Specification (CLS), Microsoft Intermediate Language (MSIL), Just-In —Time Compilation, Framework Base Classes..**NET core:** Introduction-API-Framework-Execution Environment.

C -Sharp Language: Introduction-Data Types, Identifiers, Variables, Constants, Literals, Array and Strings,-**OOPS** concepts-Delegates and Events- -Generic Classes-Generic methods-Generic Interface-Implicitly Typed Local Variable-Anonymous Type-Lambda Expression.

Assembly, Attributes and Reflection: Assemblies- Versioning- Attributes-Reflection. Language Integrated Query (Language Integrated Query for Relational Data

Application Development on .NET: Windows based Applications, - Accessing Data with ADO.NET, MVC Framework, and Entity Framework -Web applications with Web Forms-Razor application-XML Web Services- Distributed application- Implementing .NET Remoting-Develop peer-to-peer applications.

Overview of Advanced .Net features: Windows Communication Foundation-Windows Presentation Foundation-Windows Workflow Foundation.-Case study Synchronous and Asynchronous Programming

Learning Resources

- 1. Andrew Troelsen, —Pro C#5 and the .NET 4.5 Frameworkll, AndrewTroelsen, Apress, Sixth Edition 2012
- 2.Herbert Schildt, —C# 4.0 The Complete Referencell, McGraw-Hill, 2010.
- 3. Karli Watson, Christian Nagel, etal, Professional C# 4.0 and .NET 4, Wrox, 2010
- 4. https://msdn.microsoft.com

Course Contents and Lecture Schedule

Module No	Topic	Number of Lecturers	Course outcome
1	The .Net framework:		
1.1	Introduction, The Origin of .Net Technology, Common Language Runtime (CLR), Common Type System (CTS)	2	CO1
1.2	Common Language Specification (CLS),Microsoft Intermediate Language (MSIL)	1	
1.3	Just-In –Time Compilation	1	
1.4	Framework Base Classes	1	
1.5	.NET core: Introduction-	1	
1.6	API-Framework-Execution Environment.	1	
2	C –Sharp Language		
2.1	Introduction – Data Types, Identifiers, Variables, Constants, Literals, Array and Strings	2	CO2

2.2	OOP concepts	1	
2.3	Delegates and Events	1	
2.4	Generic Classes – Generic methods – Generic Interface	1	
2.5	Implicitly Typed Local Variable- Anonymous Type	2	
2.6	Lambda Expression	1	
3	Assembly, Attributes and Reflection		CO3
3.1	Assemblies-Reflection	2	
3.2	Versioning	1	
3.3	Language Integrated Query (Language Integrated Query for Relational Data).	2	
4	Application Development on .NET		CO4
4.1	Windows based application development	1	
4.2	Accessing Data with ADO.NET	1	
4.3	MVC Framework	1	
4.4	Entity Framework	1	
4.5	Web applications with Web Forms-Razor application	2	
4.6	XML Web Services	1	
4.7	Distributed application	1	
5	Overview of Advanced .Net features		
5.1	Windows Communication Foundation	2	CO5
5.2	Windows Presentation Foundation	2	
5.3	Windows Workflow Foundation	1	
5.4	Case study Synchronous and Asynchronous Programming-Mini project	5	CO6
	Total Lectures	36	

Course Designers:

K.Indira kiit@tce.edu
 C.V Nisha Angeline cvnait@tce.edu

B.Tech Information Technology 2018-19-Programme Core		

18ITPS0	THEORY OF COMPUTATION	Category	L	Т	Р	Credit
		PE	3	0	0	3

Preamble

This course introduces the theory of computation through a set of abstract machines that serve as models for computation - finite automata, pushdown automata, and Turing machines – and examines the relationship between these automata and formal languages. Additional topics beyond the automata classes themselves include deterministic and nondeterministic machines, regular expressions, context free grammars, undecidability, and the P = NP question

Prerequisite

18IT310 Discrete Mathematics

Course Outcomes

On the successful completion of the course students will be able to

On the successful completion of the course students will be usic to								
CO	Course Outcome Statement	Weightage***						
Number		in %						
CO1	Describe the formal relationship among machines,	15						
	languages and grammars							
CO2	Explain finite state machines and the equivalent regular expressions	20						
CO3	Construct Push down automata by using context free grammars	20						
CO4	Formalize an informal decidable problem into a formal language and design a Turing machine to decide the language	20						
CO5	Compare and design Finite automata, Push down automata, Turing machine, Formal languages and grammars	7						
CO6	Describe the formal relationship among recursive and recursively enumerable languages	18						

CO Mapping with CDIO Curriculum Framework

oo iiia	PP9	ODIO Garrica	iaiii i iaiiiow		
COs	TCE	Lea	rning Domain	Level	CDIO Curricular
	Proficie	Cognitive	Affective	Psychomotor	Components
	ncy				(X.Y.Z)
	Scale				
CO1	TPS2	Understand	Respond	Guided	1.2,2.3.1,2.3.2
				Response	
CO2	TPS3	Apply	Value	Mechanism	1.2,2.3.1,2.3.2,2.3.3,2.3.4,3
					.1.4, 3.1.5
CO3	TPS3	Apply	Value	Mechanism	1.2,2.3.1,2.3.2,2.3.3,2.3.4,3
					.2.3, 4.4.1, 4.4.2
CO4	TPS3	Apply	Value	Mechanism	1.2,2.3.1,2.3.2,2.3.3,2.3.4,4
					.4.1, 4.4.2
					4.5.5
CO5	TPS2	Understand	Respond	Guided	1.2,4.3.4
				Response	
CO6	TPS2	Understand	Respond	Guided	1.2,4.3.4, 4.5.3, 4.5.6
				Response	

Mapping with Programme Outcomes and Programme Specific Outcomes

		<u> </u>								•					
COs	PO1	PO2	PO3	PO4	PO5	PO6	PO7	PO8	PO9	PO10	PO11	PO12	PSO1	PSO2	PSO3
CO1	М											S	L		L
CO2	S	M		L						L		S	М		М
CO3	S	M	L	M	M			L				S	S	L	L
CO4	S	M	M	L	M			L				S	М	L	L
CO5	М	L										S	L		L
CO6	М	L										S			L

S- Strong; M-Medium; L-Low

Assessmentl	AssessmentPattern: Cognitive Domain Continuous Assignment									
Cognitive	As		inuous nent Tests		Terminal					
Levels	1	2	3	1	2	3	Examinatio n			
Remember	30	30	20				20			
Understand	30	30	30				30			
Apply	40	40	50	80	90	70	50			
Analyse	0	0	0	20	10	20	0			
Evaluate	0	0	0			10	0			
Create	0	0	0				0			

AssessmentPattern: Psychomotor						
Psychomotor Skill	Miniproject/Assignment/Practical Component					
Perception	•					
Set	-					
Guided Response	50					
Mechanism	50					
Complex Overt Responses	-					
Adaptation	-					
Origination	-					

Sample Questions for Course Outcome Assessment**

Course Outcome 1 (CO1):

- 1. Identify the needs for Automate
- 2. Differentiate the grammar and its machines
- 3. Explain the Chomsky hierarchy of grammar

Course Outcome 2 (CO2):

- 1. Differentiate between NFA and DFA
- 2. Recall the regular expression for all strings over {a,b} with three consecutive b's.
- 3. State pumping lemma for regular languages.

Course Outcome 3 (CO3):

- 1. Define Instantaneous description of Push down automata.
- 2. Find a CFG without ∈ -production equivalent to the grammar defined by

- S-> BabC, C-> b $\mid \in$, B-> a $\mid \in$
- 3. Construct an NPDA that accept the language generated by the grammar S->aSbb | aab.

Course Outcome 4 (CO4):

- 1. Convert the grammar S->AB | aB, A->aab | €, B-> bbA into CNF
- 2. Design a Turing machine for zero function f:N->N f(x)=0
- 3. Prove that the set of CFL is not closed under Intersection.

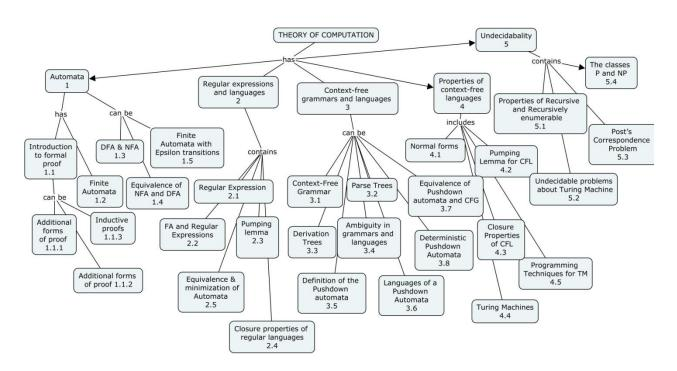
Course Outcome 5 (CO5):

- 1. Compare and analyze DFA and DPDA
- Design a Turing machine and Push down automata for aⁿbⁿ | n>=1
- 3. Design UTM and show that the Universal Turing machine as an undecidable problem

Course Outcome 6 (CO6):

- 1. Prove that Lu is recursively enumerable
- 2. Prove the theorem: "If L1 and L2 are two recursive languages then L1∪ L2 is also recursive language
- 3. State Post correspondence problem with an example.

Concept Map



Syllabus

Automata - Introduction to formal proof – Additional forms of proof – Inductive proofs- Finite Automata (FA) - Deterministic Finite Automata (DFA)– Non-deterministic Finite Automata (NFA) - Equivalence of NFA and DFA - Finite Automata with Epsilon transitions

Regular expressions and languages - Regular Expression - FA and Regular Expressions - Pumping lemma - Proving languages not to be regular - Closure properties of regular languages - Equivalence and minimization of Automata.

Context-free grammars and languages - Context-Free Grammar - Parse Trees- Derivation Trees- Ambiguity in grammars and languages - Definition of the Pushdown automata - Languages of a Pushdown Automata - Equivalence of Pushdown automata and CFG - Deterministic Pushdown Automata.

Properties of context-free languages - Normal forms for CFG - CNF, GNF - Pumping Lemma for CFL - Closure Properties of CFL - Turing Machines - Programming Techniques for TM

Undecidabality – Unsolvable Problems and Computable Functions- Primitive recursive functions- Properties of Recursive and Recursively enumerable - Undecidable problems about Turing Machine - Post's Correspondence Problem - The classes P and NP.

Applications & Tools: Timed automata, Uppaal tool

Learning Resources

- 1. J.E. Hopcroft, R. Motwani and J.D. Ullman. Introduction to Automata Theory, Languages and Computations, Second Edition, Pearson Education, 2007.
- 2. J. Martin. Introduction to Languages and the Theory of computation, Tata McGraw Hill, Third Edition, 2007.
- 3. https://nptel.ac.in/courses/106104028/

Module	Topic	No. of	Course
No.	·	Hours	Outcome
1	Automata		
1.1	Introduction to formal proof		CO1
	Additional forms of proof	1	
	Inductive proofs		
1.2	Finite Automata (FA)	1	CO2
1.3	Deterministic Finite Automata (DFA)	2	CO2
	Non-deterministic Finite Automata (NFA)		
1.4	Equivalence of NFA and DFA	2	CO2
1.5	Finite Automata with Epsilon transitions.	2	CO2
2	Regular expressions and languages		
2.1	Regular Expression	2	CO2
2.2	FA and Regular Expressions		CO1
2.3	Pumping lemma - Proving languages not to be regular	1	CO1
2.4	Closure properties of regular languages		CO1
2.5	Equivalence and minimization of	3	CO5
	Automata.		
3	Context-free grammars and languages		
3.1	Context-Free Grammar	1	CO3
3.2	Parse Trees	1	CO3
3.3	Derivation Trees	1	CO3

3.4	Ambiguity in grammars and languages	1	CO3
3.5	Definition of the Pushdown automata	1	CO3
3.6	Languages of a Pushdown Automata	1	CO3
3.7	Equivalence of Pushdown automata and CFG	1	CO5
3.8	Deterministic Pushdown Automata.	1	CO3
4	Properties of context-free languages		
4.1	Normal forms for CFG – CNF, GNF	2	CO5
4.2	Pumping Lemma for CFL	1	CO4
4.3	Closure Properties of CFL	1	CO4
4.4	Turing Machines	2	CO4
4.5	Programming Techniques for TM	2	CO4
5.	Undecidabality		
5.1	Unsolvable Problems and Computable Functions- Primitive recursive functions- Properties of Recursive and Recursively enumerable	3	CO6
5.2	Undecidable problems about Turing Machine	1	CO6
5.3	Post's Correspondence Problem	1	CO5
5.4	The classes P and NP.	1	CO6
	Total Hours	36	

Course Designers:

R.Suganya rsuganya@tce.edu
 S.Karthiga skait@tce.edu

18ITPT0	PRINCIPLES OF COMPILER DESIGN	Category	L	Т	Р	Credit
		PE	3	0	0	3

Preamble

This course introduces the fundamental concepts in compiler design. The topic includes scanner, parser designs and its implementation, program shape analysis, intermediate code generation, and back-end optimizations such as instruction selection and scheduling. The goal is to familiarize students with basic structure of a typical compiler, compiler phases and implementation consequences of the choices made in programming language design.

Prerequisite

18IT310 Discrete Mathematics

Course Outcomes

On the successful completion of the course students will be able to

<u> </u>	coocerar completion of the course students will be uple to	
CO	Course Outcome Statement	Weightage
Number		in %
CO1	Describe the compiler architecture with its phases	14
CO2	Draw Finite Automata for the token recognition	17
CO3	Compute the formal and practical properties of different approaches to parsing	20
CO4	Practise various techniques to parse the source code to Intermediate representation	11
CO5	Dramatize code generator with optimization on Intermediate representation	25
CO6	Implement a basic complier for any programming language	13

CO Mapping with CDIO Curriculum Framework

	mapping and control and contro											
CO	TCE	Lear	ning Domain	Level	CDIO Curricular Components							
#	Proficie	Cognitive	Affective	Psychomotor	(X.Y.Z)							
	ncy											
	Scale											
CO1	TPS2	Understand	Respond		1.2,2.3.1,2.3.2							
CO2	TPS3	Apply	Value		1.2, 2.2, 2.3.1, 2.3.2, 3.1.4, 3.1.5							
CO3	TPS3	Apply	Value		1.2, 2.2, 2.3.1, 2.3.2, 3.1.4, 3.1.5							
CO4	TPS3	Apply	Value		1.2, 2.3.1, 2.3.2, 2.3.3, 4.4.1,							
		, , , , , ,	Value		4.5.3, 4.5.5							
CO5	TPS3	Apply	Value		1.2, 4.3.4, 4.6.1							
CO6	TPS4	Analyze	Organize		1.2, 4.3.4, 4.5.3, 4.5.6, 4.6.1							

Mapping with Programme Outcomes and Programme Specific Outcomes

	Os PO1 PO2 PO3 PO4 PO5 PO6 PO7 PO8 PO9 PO10 PO11 PO12 PSO1 PSO2 PSO3														
COs	PO1	PO2	PO3	PO4	PO5	P06	P07	PO8	PO9	PO10	PO11	PO12	PSO1	PSO2	PSO3
CO1	M	L											L		
CO2	S	M	L										M		
CO3	S	M	L										M		
CO4	S	M	L										M		
CO5	S	М	L										М		
CO6	S	S	М	L	М			L		М		М	S	L	L

S- Strong; M-Medium; L-Low

^{*}CO6 Assessed through Mini Project / Assignment

Guidelines for the Mini-Project:

Group formation: Students are split into project groups with around 2 members in each group. A team can design and implement a significant portion of a compiler for any programming languages using any modern real time tools like lex, yacc, bison etc.

At the end of the semester, the team members have to present their project, submit their report and share their lessons learnt/best practices with other teams. Some of the activities may include: (but not limited to)

- ✓ Module identification and compiler tool selection.
- ✓ Relevant parser to analyse the tokens given in the code
- ✓ Intermediate Code generation process and its flow
- ✓ Documentation

Assessment Pattern: Cognitive Domain												
Cognitive	Ass		nuous ent Tests	Α	Assignment							
Levels	1	2	3	1	2	3	Terminal Examination					
Remember	20	20	10				10					
Understand	60	40	30	20			30					
Apply	20	40	40	80	80	80	40					
Analyse	0	0	20		20	20	20					
Evaluate	Evaluate 0 0 0					0						
Create	0	0	0				0					

Assessment Pattern: Psychomo	otor
Psychomotor Skill	Mini project/Assignment/Practical Component
Perception	-
Set	-
Guided Response	30
Mechanism	50
Complex Overt Responses	20
Adaptation	-
Origination	-

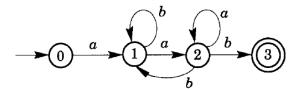
Sample Questions for Course Outcome Assessment**

Course Outcome 1 (CO1):

- 1. Define Compiler. State the phases of the Compiler with a neat diagram.
- 2. State the Compiler Construction Tools and explain its specifications in detail.
- 3. Explain any two cousins of compiler.

Course Outcome 2 (CO2):

- 1. Construct NFA, DFA for the expression aa* | bb*
- 2. Convert the given NFA to a DFA using suitable algorithm



3. Convert the regular expression (a|b)*abb(a|b)* to deterministic Finite Automata with the explanation of suitable algorithm

Course Outcome 3 (CO3):

- Discuss SLR parsing and construct SLR parsing table for the grammar. E - >E+T/T T->T*F/F F->(E)/id
- 2. Construct the predictive parser for the following grammar.

S->a|↑|(T) T-

>T,S|S

algorithms Apply FIRST FOLLOW. the necessary and define and behaviour Show the of the parser in the sentences: (i)(a,(a,a)) $(ii)(((a,a),\uparrow,(a),a).$

3. Illustrate the operator precedence parse technique for the input id + id * id.

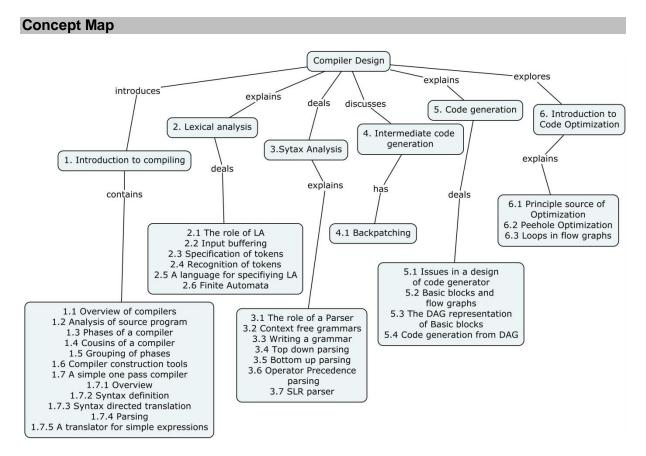
Course Outcome 4 (CO4):

- 1. Calculate the regular expression to generate identifiers by giving examples.
- 2. Construct the generation of intermediate code with control-flow analysis, dataflow analysis.
- 3. Translate infix to prefix expression using syntax directed translation with an example

Course Outcome 5 (CO5):

- 1. For the Syntax Directed Definition give annotated parse trees for the following expressions (3+4)*(5+6) and 1*2*3*(4+5)
- 2. Generate code using code generation algorithm for the sum of prime numbers from 1 to N.
- 3. Apply different techniques in peephole optimization to the intermediate code representation for the following.

if a>b then
while c<d do
x=x-y
else
do
r=r+q
while e<=f



Syllabus

Introduction to compiling: Compilers-Analysis of the source program-Phases of compiler-Cousins of a compiler-Grouping of Phases- Compiler construction tools- A Simple one pass Compiler-Overview-syntax definition-syntax-directed translation- Parsing- A translator for simple expressions.

Lexical Analysis-Role of the lexical analyser-Input buffering-Specification of tokens- Recognition of tokens-A language for specifying lexical analysers- Finite Automata – case study

Syntax Analysis - The role of parser- Context-free grammars- Writing a grammar-Top- down Parsing-Bottom-up parsing-Operator-precedence parsing-SLR parser – case study

Intermediate Code Generation- Back patching – case study

Code Generation-Issues in the design of a code generator- basic blocks and flow graphs- The DAG representation of basic blocks-Code generation from DAG case study

Introduction to Code Optimization- The principal sources of optimization-Peephole Optimization- Loops in flow graphs – Tool – LMVM, GCC, case study

Learning Resources

- 1. Alfred V. Aho, Monica S Lam, Ravi Sethi, Jeffrey D Ullman, "Compilers: Principles, Techniques, and Tools", Pearson New International, 2013.
- 2. Steven S. Muchnick: Advanced Compiler Design & Implementation Harcourt Asia, Morgan Kaufmann, Second Edition, 2001.
- 3. J. P. Bennet: Introduction to Compiling Techniques, Tata McGraw-Hill Publishing- Second Edition, 2002.
- NPTEL Online course on Compiler Design IIT Kharagpur https://nptel.ac.in/courses/106105190/
- Standford online Course on Compilers https://online.stanford.edu/courses/soe-ycscs1-compilers

Module	Topic	No. of	Course
No.		Hours	Outcome
1	Introduction to Compiling		
1.1	Overview of Compilers	4	001
1.2	Analysis of the source program	1 1	CO1
1.3	Phases of a compiler	1	CO1
1.4	Cousins of a compiler	'	
1.5	Grouping of Phases	1	CO1
1.6	Compiler construction tools	'	
1.7	A Simple one pass compiler		CO1
1.7.1	Overview	1	
1.7.2	syntax definition	· ·	CO1
1.7.3	Syntax directed translation		
1.7.4	Parsing	1	CO1
1.7.5	A translator for simple expressions	'	
2.	Lexical Analysis		
2.1	The role of the lexical analyzer	1	CO2
2.2	Input buffering		
2.3	Specification of tokens	2	CO2
2.4	Recognition of tokens		002
2.5	A language for specifying lexical analyzers		
2.6	Finite Automata	3	CO2
2.7	Case study	1	CO6
3.	Syntax Analysis		
3.1	The role of a parser		CO3
3.2	Context-free grammars	2	003
3.3	Writing a grammar		CO3
3.4	Top-down Parsing	1	CO3
3.5	Bottom-up parsing	ı	CO3
3.6	Operator-precedence parsing	4	CO3
3.7	SLR parser	4	
3.8	Case study	1	CO6
4.	Intermediate Code Generation		
4.1	Backpatching	4	CO4
4.2	Case study	1	CO6
5.	Code Generation		
5.1	Issues in the design of a code generator	2	CO5
5.2	Basic blocks and flow graphs	2	CO5
5.3	The DAG representation of Basic Block	0	CO5
5.4	Code generation from DAG	2	CO5
5.5	Case study	1	CO6
6	Introduction to Code Optimisation		
6.1	The principal sources of optimization	1	CO5
6.2	Peephole Optimisation	2	CO5
6.3	Loops in flow graphs	2	CO5
6.4	Case study	1	CO6
		'	300

Total Lectures

Course Designers:

- R.Suganya rsuganya@tce.edu
 E.Ramanujam erit@tce.edu

36

18ITPK0 SOCIAL NETWORK ANALYSIS

Category	L	Т	Р	Credit
PE	3	0	0	3

Preamble

The course introduces concepts and methods of social network analysis. It aims to provide students with essential knowledge on network analysis applicable to real world data. Students will learn to extract, manage and visualize data about its structure and dynamics.

Prerequisite

NIL

Course Outcomes

On the successful completion of the course students will be able to

CO Number	Course Outcome Statement	Weightage in %
CO1	Illustrate network data visualization using social network analysis packages	10%
CO2	Apply social network measures for the web graph	20%
CO3	Demonstrate graph mining and cascading effect using different algorithms for social networks	20%
CO4	Investigate social network behaviour using network properties	20%
CO5	Use social network theory and software packages for building social network models	20%
CO6	Determine the type of network suitable for modelling the real networked data	10%

CO Mapping with CDIO Curriculum Framework

o ma	Co mapping with object curriculum ramework											
	TCE	Leari	ning Domair	n Level	CDIO Curricular Components							
CO#	Proficiency Scale	Cognitive	Affective	Psychomotor	(X.Y.Z)							
CO1	TPS3	Apply	Apply Value M		1.3, 3.2, 4.5.3							
CO2	TPS3	Apply	Value	Mechanism	1.3, 2.5.1, 3.2, 4.5.3							
CO3	TPS3	Apply	Value	Mechanism	1.3, 2.5.1, 3.2, 4.5.3							
CO4	TPS3	Apply	Value	Mechanism	1.3, 2.5.1, 3.2, 4.5.3							
CO5	TPS4	Analyze	Organize	Complex Overt Responses	1.3, 2.5.1, 3.1, 3.2, 4.1.2, 4.5.3							
CO6	TPS4	Analyze	Organize	Complex Overt Responses	1.3, 2.5.1, 3.1, 3.2, 4.1.2, 4.5.3							

Mapp	Mapping with Programme Outcomes and Programme Specific Outcomes														
COs	PO1	PO2	PO3	PO4	PO5	PO6	PO7	PO8	PO9	PO 10	PO 11	PO 12	PSO1	PSO2	PSO3
CO1	S	М	L		S			S		L		L	М	М	L
CO2	S	М	L		S			S		L		L	М	М	L
CO3	S	М	L		S			S		L		L	М	М	L
CO4	S	М	L		S			S		L		L	М	М	L
CO5	S	S	М	L	S	S	S	S	S	S	S	S	S	S	S
CO6	S	S	М	L	S	S	S	S	S	S	S	S	S	S	S

S- Strong; M-Medium; L-Low

Assessment Pattern: Cognitive Domain							
Cognitive	Continuous Assessment Tests			Assignment		Terminal	
Levels	1	2	3	1	2	3	Examination
Remember	10	10	10				10
Understand	30	20	20				30
Apply	40	40	40				50
Analyse	20	30	30	100	100	100	10
Evaluate	0						
Create	0						

AssessmentPattern: Psychomotor				
Psychomotor Skill	Mini-project / Assignment/Practical Component			
Perception	-			
Set	-			
Guided Response	30			
Mechanism	70			
Complex Overt Responses	-			
Adaptation	-			
Origination	-			

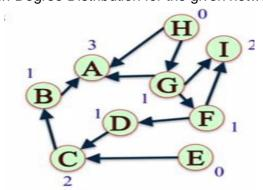
Sample Questions for Course Outcome Assessment

Course Outcome1 (CO1):

- 1. Explain about scales of measurement of network data.
- 2. Explain the relations among actors in the network.
- 3. Plot a Multivariate Graph and draw sociomatrix for the given three relations (Friendship at the beginning, end, who lives nearer to whom) with actors in the Graph Theoretic Notation

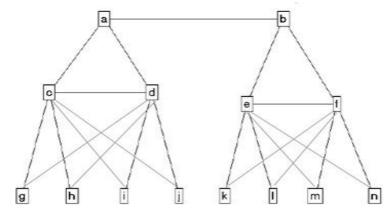
Course Outcome2 (CO2):

- 1. Justify the actor who has the highest degree is the "central" actor
- 2. Describe how the size of a network is measured.
- 3. Calculate and plot the In-Degree Distribution for the given network.

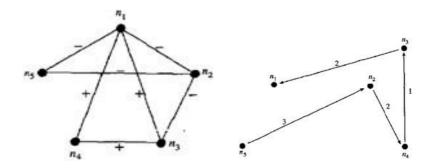


Course Outcome 3 (CO3):

- 1. Compute Graph, Permutated and Partitioned Matrix, Density Table, Image Matrix and Reduced Graph for any X.
- 2. For the given Structurally Equivalent Actors, Plot Block Matrix and reduce it into Zero Block and One Block and calculate Density Table and Image Matrix.

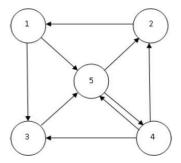


3. Compute the signed graph and valued directed graph for the given network



Course Outcome 4 (CO4):

- 1. A group of 20 students living on the third and fourth floors of a college dorm like to play on-line games. When a new game appears on campus, each of these students needs to decide whether to join, by registering, creating a player account, and taking a few other steps necessary in order to start playing. When a student evaluates whether to join a new on-line game, she bases her decision on how many of her friends in this group are involved in the game as well. (Not all pairs of people in this 20-person group are friends, and it is more important whether your friends are playing than whether many people in the group overall are playing.)To make the story concrete, let's suppose that each game goes through the following -life cyclell within this group of students:
 - (a) The game has some initial players in the group, who have discovered it and are already involved in it.
 - (b) Each other student outside this set of initial players is willing to join the game if at least half of her friends in the group are playing it.
- 2. A group of 20 students, 10 live on the third floor of the dorm and 10 live on the fourth floor. Suppose that each student in this group has two friends on their own floor, and one friend on the other floor. Now, a new game appears, and five students all living on the fourth floor each begin playing it. The question is: if the other students use the rule above to evaluate whether to join the game, will this new game eventually be adopted by all 20 students in the group? There are three possible answers to this question: yes, no, or there is not information in the set-up of the question to be able to tell. Say which answer you think is correct, and explain.
- 3. Illustrate the given network with Link Analysis using power law concept.



Course Outcome 5 (CO5):

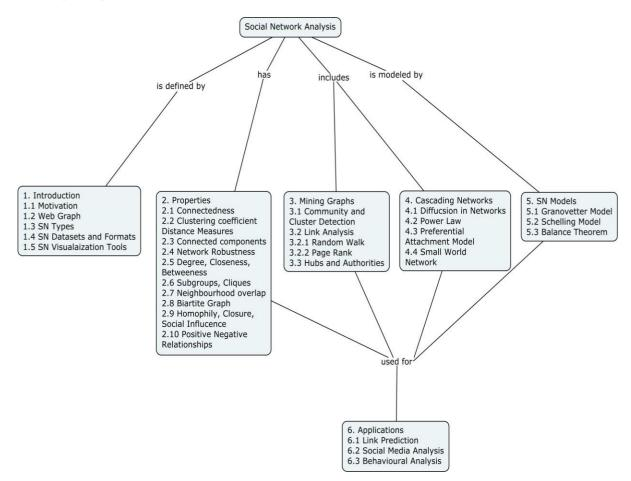
- 1. Compare Page Rank, Weighted Page Rank and Weighted Page Content Rank Algorithms.
- 2. Apply the various Methods for Mining Frequent Sub graphs
- 3. Analyze the Mining Newsgroups Using Networks

Course Outcome 6 (CO6):

Create models for the following problems using tools like Networkx, Gephi, NodeXL, Pajek, GraphViz, Tulip, R package, etc

- 1. Mining and modelling the open-source software community
- 2. Visualize twitter social network data using tools.
- 3. Analyze friendship networks

Concept Map



Syllabus

Introduction: Motivation, Web Graph, Types of Social Networks, Social Network Datasets and formats, Social Network Data Visualization Tools - Networkx, Gephi, Pajek

Properties: Connectedness, Clustering Coefficient, Distance Measures, Connected Components, Network Robustness, Degree and Closeness Centrality, Betweenness Centrality, Subgroups, Cliques, Neighbourhood overlap, Bipartite graph, Homophily, Closure, Social Influence, Positive Negative Relationships

Mining Graphs: Community and Cluster detection, Link Analysis - Random Walk, Page Rank algorithms, Hubs and Authorities

Cascading Networks: Diffusion in networks, Power law, Preferential Attachment Models, Small World Network.

Social Network Models – Granovetter Model, Schelling Model, Balance Theorem

Applications: Link Prediction, Social media data analysis, Behavioural Analysis

Learning Resources

- 1. Ian A. McCulloh, Helen L. Armstrong, Anthony N. Johnson, "Social Network Analysis with Applications", Wiley, 2013, First Edition
- 2. Charles Kadushin, "Understanding Social Networks: Theories, Concepts and Findings", Oxford University Press, 2011, First Edition
- SWAYAM NPTEL Course, "Social Networks", https://onlinecourses.nptel.ac.in/noc19_cs66/preview
- 4. Coursera "Applied Social Network Analysis in Python", https://www.coursera.org/learn/python-social-network-analysis
- 5. Xiaoming Fu, JarDer Luo, Margarete Boos, "Social Network Analysis Interdisciplinary Approaches and Case Studies", CRC Press, 2017, First Edition
- 6. P.M. Krishna Raj, Ankith Mohan, K.G. Srinivasa, "Practical Social Network Analysis with Python", Springer, 2018, First Edition
- 7. Stanley Wasserman, Katherine Faust, "Social Network analysis: methods and Applications", Cambridge University Press, 1994 (Reprinted 1999), First Edition.

Course	Contents and	Lecture Schedule
Course	Contents and	Lecture ochedure

Module No.	Topic	No. of Hours	Course Outcome
1	Introduction		
1.1	Motivation	1	
1.2	Web Graph		CO1 CO6
1.3	Types of Social Network	4	CO1, CO6
1.4	Datasets and Formats	ı	
1.5	SN Data Visualization Tools	2	
2	Properties		
2.1	Connectedness	1	
2.2	Clustering Coefficient, Distance Measures	1	
2.3	Connected Components	1	
2.4	Network Robustness	1	CO2, CO6
2.5	Degree, Closeness Centrality, Betweeness	1]
2.6	Subgroups, Cliques	1	
2.7	Neighbourhood overlap	1	

2.8	Bipartite Graph	1	
2.9	Homophily, Closure, Social Influence	1	
2.10	Positive Negative Relationships	1	
3	Mining Graphs		
3.1	Community and Cluster Detection	3	
3.2	Link Analysis		CO3, CO4,
3.2.1	Random Walk Algorithm	2	CO6
3.2.2	Page Rank Algorithm	2	1
3.3	Hubs and Authorities	3	1
4	Cascading Networks		
4.1	Diffusion in Networks	2	000 004
4.2	Power Law	1	CO3, CO4,
4.3	Preferential Attachment Models	1	CO6
4.4	Small World Network	2	
5	Social Network Models		
5.1	Granovetter Model	1	005
5.2	Schelling Model	1	CO5
5.3	Balance Theorem	1	1
6	Applications		
6.1	Link Prediction	1	000
6.2	Social media data Analysis	1	CO6
6.3	Behavioural Analysis	1	1
	Total Lecture Hours	36	

Course Designers:

1. A.M. Abirami abiramiam@tce.edu

2. R.Parkavi rpit@tce.edu

18ITPU0 BIG DATA TOOLS AND TECHNOLOGIES

Category	L	Т	Р	Credit
PE	3	0	0	3

Preamble

The term big data has been used repeatedly with technologies concerning IoT, Machine learning, Artificial Intelligence with the aspect in the generation of huge amount of data. With the generated data the algorithms and its tools explores the patterns and insights that makes the data into a decision support model. This course brings out the essential tools, processing platforms, algorithmic techniques that can be used significantly with different forms of real-time data.

Prerequisite

None

Course Outcomes

On the successful completion of the course students will be able to

CO Number	Course Outcome Statement	Weightage in %
CO1	Illustrate the platforms for data sharing, services, repositories to manage big data efficiently	15
CO2	Demonstrate HDFS and Map reduce processing architectures with job execution, failure handling and its processing stages	15
CO3	Adapt ETL data pipeline and its architectures for the given data	10
CO4	Apply Hbase, Hive, and Spark platforms with its algorithmic techniques for handling streaming data.	20
CO5	Apply Spark for Batch processing, Spark SQL for the generated big data and its processing platforms	20
CO6	Solve a real world problem by adapting Big data tools and its algorithmic techniques in handling big data	20

CO Mapping with CDIO Curriculum Framework

CO	TCE	Learning D	omain Leve		CDIO Curricular Components
#	Proficiency	Cognitive	Affective	Psychomotor	(X.Y.Z)
	Scale				
CO1	TPS3	Apply	Value	Mechanism	1.2, 1.3, 2.1.1, 2.4.5, 2.4.6, 2.5.1
CO2	TPS3	Apply	Value	Mechanism	1.3, 2.1.1, 2.1.2, 2.3.1, 2.4.5,
					2.4.6, 3.1.1, 3.2.1, 4.4.1, 4.5.3
CO3	TPS3	Apply	Value	Mechanism	1.3, 2.1.2, 2.3.1, 2.4.5, 2.4.6,
					2.4.7, 3.1.2, 3.2.1, 4.4.1, 4.4.2,
					4.5.3, 4.5.5
CO4	TPS3	Apply	Value	Mechanism	1.3, 2.1.2, 2.1.3, 2.1.4, 2.1.5,
					2.3.1, 2.5.1, 3.1.2, 3.2.1, 4.4.1,
					4.4.2, 4.5.3, 4.5.5
CO5	TPS3	Apply	Value	Mechanism	1.3, 2.1.2, 2.1.3, 2.1.4, 2.1.5,
					2.3.1, 2.5.1, 3.1.2, 3.2.1, 4.4.1,
					4.4.2, 4.5.3, 4.5.5
CO6	TPS4	Analyze	Organize	Complex Overt	1.3, 2.1, 2.3.1, 2.4.5, 2.4.6, 2.4.7,
				Responses	2.5.1, 3.1.2, 3.2.2, 4.1.2, 4.4.1,
					4.4.2, 4.5.1, 4.5.3, 4.5.5, 4.5.6

Mapping with Programme Outcomes and Programme Specific Outcomes PO9 **PSO1** COs PO1 PO2 PO₃ PO4 PO₅ **PO6** PO7 PO8 PO10 PO11 PO12 PSO2 PSO₃ CO1 S Μ L L L Μ M S CO₂ L M L M M M L CO3 S Μ L Μ Μ Μ Μ M L L CO4 S M L M Μ M M M L L CO₅ S M L M M Μ S M L S S L S S S S S CO6 Μ Μ Μ M M

S- Strong; M-Medium; L-Low

AssessmentPattern: Cognitive Domain								
Cognitive	Con	tinuous A Tes	Assessment ts		Assignme	nt	Terminal	
Levels	1	2	3	1	2	3	Examination	
Remember	10	10	10				10	
Understand	30	20	20				30	
Apply	40	40	40	100	60	60	50	
Analyze	20	30	30		40	40	10	
Evaluate	0							
Create	0							

AssessmentPattern: Psychomotor					
Psychomotor Skill	Mini project/Assignment/Practical Component				
Perception	-				
Set	-				
Guided Response	30				
Mechanism	50				
Complex Overt Responses	20				
Adaptation	-				
Origination	-				

Simple Questions for Course Outcome Assessment

Course Outcome 1 (CO1):

- 1. Illustrate the various operational modes of hadoop cluster configuration and sequence the steps in configuring/installing hadoop in fully distributed mode.
- 2. Demonstrate the mechanism of analyzing big data with hadoop for the case study corresponding to stock market data. Incorporate various big data technologies with an aim to solve both storage and processing problems related to a huge volume of data.
- 3. Illustrate the concept of brewer's theorem with relevance to distributed computing environment and explain the differences among CA, CP and AP in the mapping diagram.

Course Outcome 2 (CO2):

1. Explain the role of combiner, record reader and partitioner within a map reduce program model of hadoop.

- 2. Summarize the significance of Writable interface along with Writable Comparable and comparators with respect to implementing serialization.
- 3. Produce the components of Hadoop Distributed File System with the master slave architecture. Clearly illustrate the interaction among name node and data node between rack servers.
- 4. Demonstrate the following for MRUnit and Test Cases:
 - Writing MRUnit Test cases
 - Testing counters
 - Passing argument for testing
 - Test cases for map and reduce task
- 5. Illustrate the concepts of anatomy of map reduce with the code determining the execution of map and reduce jobs separately. Mention the steps corresponding to each map phase during execution. The execution workflow must contain the following:
 - What does the user gives?
 - How many map and reduce task?
 - How to launch map task?
 - Mention the flow of execution timeline.

Course Outcome 3 (CO3):

- 1. While there are many different computing techniques available today, parallel computing platforms are the only platforms suited to handle the speed and volume of data being produced. Sequence the prominent parallel computing technologies with a neat illustrative diagram.
- 2. Illustrate the sequencing steps in ETL with its architecture corresponding to grocery shop application.
- 3. Demonstrate the functional paradigms of ETL process with its structural evaluation corresponding to the big data environment.

Course Outcome 4 (CO4):

- 1. Draw a neat sketch about the configuration of CLI client and WI client while interacting with HIVE.
- 2. To master analytics, enterprises will move from being in reactive positions (business intelligence) to forward leaning positions (predictive analytics). Using all the data available, traditional internal data sources combined with new rich external data sources will make the predictions more accurate and meaningful. Illustrate some leading trends in analytics that are making their way to the forefront of today's businesses with big data.
- 3. There are a few options when it comes to getting a Hadoop cluster, from building your own, to running on rented hardware or using an offering that provides Hadoop as a hosted service in the cloud. The number of hosted options is too large, but even if you choose to build a Hadoop cluster yourself, there are still a number of installation options. Compute the following for the process of creating hadoop cluster:
 - 1. Cluster specification
 - 2. Cluster sizing
 - 3. Network topology
 - 4. Packages
 - 5. Hadoop cluster management tools

Course Outcome 5 (CO5):

- 1. Compute a graph database for the following set of users such as: Dawn, Elizabeth, Martin, Jill, Anna, carol, Barbara. Represent their relationship with 7 nodes and 16 relationship patterns. Traverse the joins for each user and calculate the degree for each node.
- 2. Flume agent runs a single source-channel-sink, configured using a Java properties file.

The configuration controls the types of sources, sinks, and channels that are used, as well as how they are connected together. Demonstrate Flume configuration using a spooling directory source and a logger sink. Also, illustrate the workflow of Flume agent with a spooling directory source and a logger sink connected by a file channel.

3. Demonstrate the Spark ML platform with a clear differentiation among the NoSQL functional libraries.

Course Outcome 6 (CO6):

*CO6 will be assessed through Mini Project / Assignment

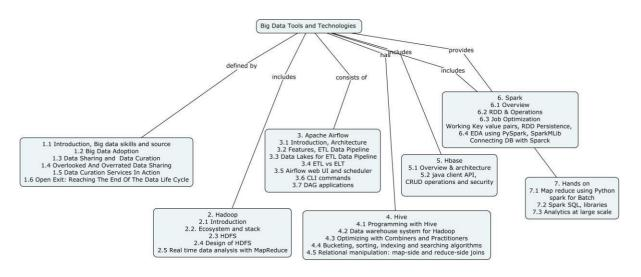
Group formation: Students are split into project groups with around 3 or 4 members in each group. At the end of the semester, the team members have to present their project, submit their report and share their lessons learnt/best practices with other teams. Some of the activities may include: (but not limited to)

- Application identification
- Selecting relevant algorithms to extract knowledge from the chosen application
- Execution of the algorithm(s)
- Results and performance analysis
- Documentation

Some of the Mini-project titles may include: (but not limited to)

- Genetic analysis,
- Genetic DNA sequencing
- Sensor data analysis
- Signal processing analysis
- Weather forecasting analysis

Concept Map



Syllabus

Introduction to Big Data- Big Data - Beyond The Hype, Big Data Skills And Sources Of Big Data, Big Data Adoption, Research And Changing Nature Of Data Repositories, Data Sharing and Data Curation, Overlooked And Overrated Data Sharing, Data curation services in Action, Open Exit: Reaching the end of the Data Life Cycle

Hadoop: Introduction of Big data programming-Hadoop, The ecosystem and stack, The Hadoop Distributed File System (HDFS), Design of HDFS, Real time data analysis with Map Reduce.

Apache Airflow: Introduction, Architecture of Airflow, Features, Designing Data warehousing for an ETL Data Pipeline, Designing Data Lakes for ETL Data Pipeline, ETL vs ELT, Airflow Web UI and scheduler, CLI commands, DAG example

Introduction to HIVE, Programming with Hive: Data warehouse system for Hadoop, Optimizing with Combiners and Practitioners (lab), Bucketing, more common algorithms: sorting, indexing and searching (lab), Relational manipulation: map-side and reduce-side joins (lab)

HBase: Overview, comparison and architecture, java client API, CRUD operations and security

Apache Spark APIs for large-scale data processing: Overview, Linking with Spark, Initializing Spark, Resilient Distributed Datasets (RDDs), External Datasets, RDD Operations, Job optimization, Working with Key-Value Pairs, Shuffle operations, RDD Persistence, EDA using PySpark, Deploying to a Cluster Spark Streaming, Spark MLlib and ML APIs, Spark Data Frames/Spark SQL, Connecting DB's with Spark

Hands-on: Big Data Technology: Map-Reduce using Python, Spark for Batch processing, Spark SQL, data flow processing libraries (Beam, Kafka, Spark Streaming, Flink). Analytics at Large Scale: Libraries of algorithms including SparkMLlib.

Case Study: Genetic analysis, Genetic DNA sequencing, Sensor data analysis, Signal processing analysis, Weather forecasting analysis

Learning Resources

- 1. Michael Minelli, Michelle Chambers, and Ambiga Dhiraj, "Big Data, Big Analytics: Emerging Business Intelligence and Analytic Trends for Today's Businesses", Wiley, 2013.
- 2. Tom White, "Hadoop: The Definitive Guide", Third Edition, O'Reilley, 2012. Eric Sammer, "Hadoop Operations", O'Reilley, 2012.
- 3. Thomas H. Davenport, Jeanne G. Harris, "Competing on Analytics: The New Science of Winning", Harvard Business Review Press ,First edition,2007
- 4. Paul C. Zikopoulos, Chris Eaton, "Understanding Big Data", McGraw-Hill, 2012 (eBook from IBM).

Course Contents and Lecture Schedule

Module No	Topic	No. of Lecture Hours	Course Outcome
1.	Introduction to Big Data		
1.1	Big Data - Beyond The Hype, Big Data Skills And Sources Of Big Data	1	
1.2	Big Data Adoption, Research And Changing Nature Of Data Repositories	1	
1.3	Data Sharing and Data Curation	1	CO1
1.4	Overlooked And Overrated Data Sharing	1	COI
1.5	Data Curation Services In Action	1	
1.6	Open Exit: Reaching The End Of The Data Life Cycle	1	
2	Hadoop:		
2.1	Introduction of Big data programming-Hadoop	2	CO2

2.2	The ecosystem and stack	<u> </u>	
2.2	The Hadoop Distributed File System (HDFS)	2	-
2.4	Design of HDFS		
	9	1	_
2.5	Real time data analytic with Map Reduce	1	000
3	Apache Airflow:	4	CO3
3.1	Introduction ,Architecture of Airflow	1	
3.2	Features, Designing Data warehousing for an ETL Data Pipeline	1	
3.3	Designing Data Lakes for ETL Data Pipeline	1	
3.4	ETL vs ELT	1	
3.5	Airflow web UI and scheduler		
3.6	CLI commands	1	
3.7	DAG examples		
4	Introduction to HIVE		
4.1	Programming with Hive	1	
4.2	Data warehouse system for Hadoop		
4.3	Optimizing with Combiners and Practitioners	1	1
4.4	Bucketing, sorting, indexing and searching algorithms	1	- CO4
4.5	Relational manipulation: map-side and reduce- side joins	1	
5	HBase		
5.1	Overview and architecture	1	CO4
5.2	java client API, CRUD operations and security	1	
6	Apache Spark		
6.1	Overview, Linking with Spark, Initializing Spark,		
6.2	Resilient Distributed Datasets (RDDs), RDD Operations,	2	004
6.3	Job optimization, Working with Key-Value Pairs, RDD Persistence,	2	CO4 CO5
6.4	EDA using PySpark. Deploying to a Cluster Spark Streaming, Spark MLlib and ML APIs, Spark Data Frames/Spark SQL, Connecting DB's with Spark	3	
7	Hands-on: Big Data Technology		
7.1	Map-Reduce using Python, Spark for Batch processing	2	
7.2	Spark SQL, data flow processing libraries (Beam, Kafka, Spark Streaming, Flink).	2	CO6
7.3	Analytics at Large Scale: Libraries of algorithms including SparkMLlib.	2	

Course Designers:

1. Dr.R.Suganya

2. Dr.A.Sheik Abdullah

rsuganya@tce.edu asait@tce.edu

18ITPV0	REINFORCEMENT LEARNING

Category	L	Т	Р	Credit
PEES	3	0	0	3

Preamble

The course on reinforcement learning provides an emphasis on Markov Decision Process (MDP), Dynamic Programming, Monte- Carlo Methods, Temporal Difference Learning (TDL) and Function Approximation Methods. It also facilitates the student by interpreting the real-world problems and gaming by examining with appropriate open-source tools.

Prerequisite

18IT530 - Data Mining

Course Outcomes

On successful completion of the course, students will be able to

Course	Course Outcomes			
CO1	Describe theory underlying Reinforcement Learning (RL).	14		
CO2	Apply Markov Decision Processes (MDPs) to solve real world problems.	20		
CO3	Illustrate Policy Iteration, Value Iteration and Policy Evaluation in Dynamic Programming.	17		
CO4	Experiment Monte- Carlo prediction method, Monte- Carlo control method and Temporal Difference Learning (TDL) algorithms like Q Learning, SARSA for the real-world scenario.	21		
CO5	Apply Function Approximation Methods to find an optimal behaviour strategy.	18		
CO6	Compare the performance of Markov Decision Processes, Monte- carlo methods, Temporal Difference Learning (TDL) algorithms and Policy gradients for the application chosen using Python and R etc.	10		

CO Mapping with CDIO Curriculum Framework

СО	TCE	Lear	ning Domain	Level	CDIO Curricular
#	Proficiency	Cognitive	Affective	Psychomotor	Components
	Scale				(X.Y.Z)
CO1	TPS2	Understand	Respond		1.3, 2.3.1, 2.3.2
CO2	TPS3	Apply	Value	Mechanism	1.3, 2.3.1, 2.3.2, 4.4.1,
002	11 00	7 (рріу	value	Wiconamon	4.5.3
CO3	TPS3	Apply	Value	Mechanism	1.3, 2.3.1, 2.3.2, 4.4.1,
003	11 33	Apply	value	IVICCIIAIIISIII	4.5.3
CO4	TPS3	Apply	Value	Mechanism	1.3, 2.3.1, 2.3.2, 4.4.1,
004	1733	Apply	value	IVIECHANISHI	4.5.3
CO5	TPS3	Annly	Value	Mechanism	1.3, 2.3.1, 2.3.2, 4.4.1,
005	1733	Apply	value	IVIECHANISHI	4.5.3
				Compley	1.3, 2.3.1, 2.3.2, 2.4, 2.5,
CO6	TPS4	Analyses	Organica	Complex Overt	3.1, 3.2, 4.1.1, 4.1.2,
000	1734	Analyse	Organise		4.1.3, 4.3, 4.4, 4.5.3,
				Responses	4.5.5, 4.5.6

Mapping with Programme Outcomes and Programme Specific Outcomes

COs	PO1	PO2	PO3	PO4	PO5	PO6	P07	PO8	PO9	PO 10	PO 11	PO 12	PSO1	PSO2	PSO3
CO1	М	L											L		
CO2	S	М	L		М							М	М	L	L
CO3	S	М	L		М							М	М	L	L
CO4	S	М	L		М							М	M	L	L
CO5	S	М	L		М							М	M	L	L
CO6	S	S	М	L	S	М		М	М	М		S	S	М	М

S- Strong; M-Medium; L-Low

Assessment Pattern: Cognitive Domain

Cognitive Levels	Continu	ous Asse Tests	ssment	Assignment			Terminal Examination
	1	2	3	1	2	3	
Remember	30	20	20	0	0	0	20
Understand	20	20	20	0	0	0	20
Apply	50	60	60	100	60	60	60
Analyze	0	0	0	0	40	40	0
Evaluate	0	0	0	0	0	0	0
Create	0	0	0	0	0	0	0

Assessment Pattern: Psychomotor

Psychomotor Skill	Mini project /Assignment/Practical Component
Perception	-
Set	-
Guided Response	20
Mechanism	60
Complex Overt Responses	20
Adaptation	-
Origination	-

Sample Questions for Course Outcome Assessment

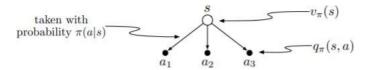
^{*}CO6 will be assessed through Mini Project / Assignment

Course Outcome 1 (CO1):

- 1. Describe the need of probably approximately correct (PAC) Learning Framework in Reinforcement Learning Perspective.
- 2. Explain 10 armed Test bed.
- 3. Describe Bandit Gradient algorithm as Stochastic Gradient Ascent.

Course Outcome 2(CO2):

- 1. Consider the problem of driving. You could define the actions in terms of the accelerator, steering wheel, and brake, that is, where your body meets the machine. Or you could define them farther out—say, where the rubber meets the road, considering your actions to be tire torques. Or you could define them farther in—say, where your brain meets your body, the actions being muscle twitches to control your limbs. Or you could go to a really high level and say that your actions are your choices of where to drive. What is the right level, the right place to draw the line between agent and environment? On what basis is one location of the line to be preferred over another? Is there any fundamental reason for preferring one location over another, or is it a free choice?
- 2. Suppose = 0.9 and the reward sequence is R1 = 2 followed by an infinite sequence of 7s. Determine the expected return G1 and G0.
- 3. The value of a state depends on the values of the actions possible in that state and on how likely each action is to be taken under the current policy. We can think of this in terms of a small backup diagram rooted at the state and considering each possible action as follows



Give the equation corresponding to this intuition and diagram for the value at the root node, $v_\pi(s)$, in terms of the value at the expected leaf node, $q_\pi(s, a)$, given $S_t = s$. This equation should include an expectation conditioned on following the policy, π . Then derive e a second equation in which the expected value is written out explicitly in terms of (a|s) such that no expected value notation appears in the equation.

Course Outcome 3(CO3):

- 1. A gambler has the opportunity to make bets on the outcomes of a sequence of coin flips. If the coin comes up heads, he wins as many dollars as he has staked on that flip; if it is tails, he loses his stake. The game ends when the gambler wins by reaching his goal of \$100, or loses by running out of money. On each flip, the gambler must decide what portion of his capital to stake, in integer numbers of dollars. Implement value iteration for the gambler's problem and solve it for $p_h = 0.25$ and $p_h = 0.55$. Introduce two dummy states corresponding to termination with capital of 0 and 100, giving them values of 0 and 1 respectively. Show your results graphically,
- 2. Write a program for policy iteration and re-solve Jack's car rental problem with the following changes. One of Jack's employees at the first location rides a bus home each night and lives near the second location. She is happy to shuttle one car to the second location for free. Each additional car still costs \$2, as do all cars moved in the other direction. In addition, Jack has limited parking space at each location. If more than 10

cars are kept overnight at a location (after any moving of cars), then an additional cost of \$4 must be incurred to use a second parking lot (independent of how many cars are kept there). These sorts of nonlinearities and arbitrary dynamics often occur in real problems and cannot easily be handled by optimization methods other than dynamic programming

3. Write a sequential program to implement iterative policy evaluation.

Course Outcome 4(CO4):

1. Consider driving a race car around a turn like those shown in below Figure.

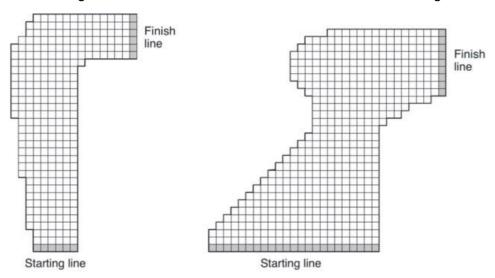


Figure 1. Examples of simplified racetracks

In the above Figure, the state of the car can be represented by the row and column index at which the car is present and the velocity of the car. So, it's a 4-tuple. You want to go as fast as possible, but not so fast as to run off the track. In our simplified racetrack, the car is at one of a discrete set of grid positions, the cells in the diagram. The velocity is also discrete, a number of grid cells moved horizontally and vertically per time step. The actions are increments to the velocity components. Each may be changed by +1, 1, or 0 in each step, for a total of nine (3 x 3) actions. Both velocity components are restricted to be nonnegative and less than 5, and they cannot both be zero except at the starting line. Each episode begins in one of the randomly selected start states with both velocity components zero and ends when the car crosses the finish line. The rewards are 1 for each step until the car crosses the finish line. If the car hits the track boundary, it is moved back to a random position on the starting line, both velocity components are reduced to zero, and the episode continues. Before updating the car's location at each time step, check to see if the projected path of the car intersects the track boundary. If it intersects the finish line, the episode ends; if it intersects anywhere else, the car is considered to have hit the track boundary and is sent back to the starting line. To make the task more challenging, with probability 0.1 at each time step the velocity increments are both zero, independently of the intended increments. Apply a Monte Carlo control method to this task to compute the optimal policy from each starting state.

2. Implement Q- Learning and SARSA algorithm for developing the game called "cliff". The cliff is a 2D world where a player (blue) has to reach the goal (green) by walking through the world while avoid to fall into the cliff (red).

3. Reformulate the task of Jack's Car Rental in terms of after states such that the reformulation is likely to be speed convergence.

Course Outcome 5(CO5):

- 1. Give pseudocode for semi-gradient one-step Expected Sarsa for control.
- 2. Consider a Markov reward process consisting of a ring of three states A, B, and C, with state transitions going deterministically around the ring. A reward of +1 is received upon arrival in A and otherwise the reward is 0. Determine the differential values of the three states.
- 3. In the differential semi-gradient n-step Sarsa algorithm, the step-size parameter on the average reward, β , needs to be quite small so that R' becomes a good long-term estimate of the average reward. Unfortunately, R' will then be biased by its initial value for many steps, which may make learning inefficient. Alternatively, one could use a sample average of the observed rewards for R'. That would initially adapt rapidly but in the long run would also adapt slowly. As the policy slowly changed, R' would also change; the potential for such long-term non stationary makes sample-average methods ill-suited. Describe the specific changes needed to the boxed algorithm for differential semi-gradient n-step Sarsa to use this trick.

Course Outcome 6 (CO6):

*CO6 will be assessed through Mini Project / Assignment

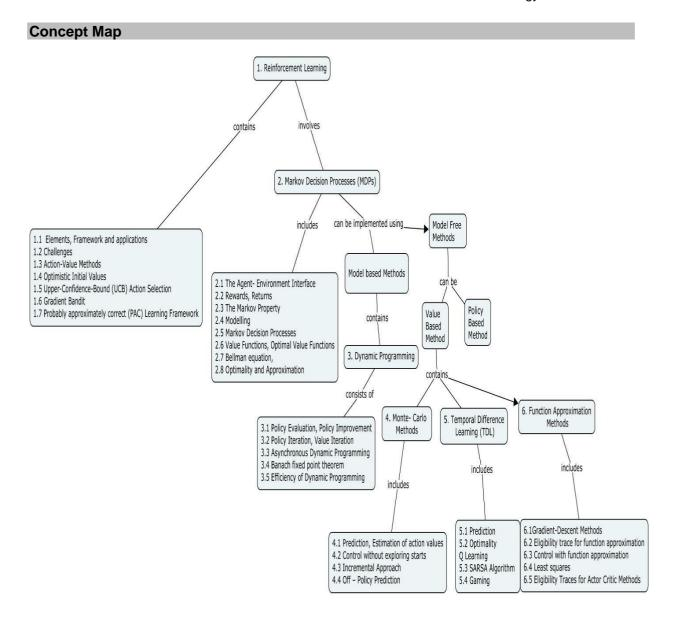
Group formation: Students are split into project groups with around 3 or 4 members in each group. A team can execute the project using appropriate concepts like Markov Decision Processes (MDP), Dynamic Programming, Monte- Carlo Methods, Temporal Difference Learning (TDL) and Function Approximation Methods. Students can use the software like R tool, python and/ or simulation tools etc.

At the end of the semester, the team members have to present their project, submit their report and share their lessons learnt/best practices with other teams. Some of the activities may include: (but not limited to)

- Application identification
- Selecting relevant algorithms to extract knowledge from the chosen application
- Execution of the algorithm(s)
- Results and performance analysis
- Documentation

Some of the Mini-project titles may include: (but not limited to)

- Autonomous driving
- Industry Automation
- Healthcare
- Biological Processing
- Intrusion Detection
- News Recommendation
- Retail Industry
- Real time bidding
- Gaming
- Robotics
- Telecommunication Industry
- Education



Syllabus

Reinforcement Learning (RL): Elements, Framework and applications, Challenges, Action-Value Methods, Optimistic Initial Values, Upper-Confidence-Bound (UCB) Action Selection, Gradient Bandit, probably approximately correct (PAC) Learning Framework

Markov Decision Processes (MDPs): - The Agent- Environment Interface, Rewards, Returns, The Markov Property, Modelling, Markov Decision Processes, Value Functions, Optimal Value Functions, Bellman equation, Optimality and Approximation

Dynamic Programming: Policy Evaluation, Policy Improvement, Policy Iteration, Value Iteration, Asynchronous Dynamic Programming, Banach fixed point theorem, Efficiency of Dynamic Programming.

Monte- Carlo Methods: Prediction, Estimation of action values, control without exploring starts, Incremental Approach, Off – Policy Prediction

Temporal Difference Learning (TDL): - Prediction, Optimality, Q Learning, SARSA (State-Action-Reward-State-Action) Algorithms, Gaming

Function Approximation Methods: Gradient-Descent Methods, Eligibility trace for function approximation, Control with function approximation, Least squares, Eligibility Traces for Actor Critic Methods

Learning Resources

- Richard S. Sutton and Andrew G. Barto, "Reinforcement Learning: An Introduction", Second Edition, MIT Press, 2019.
- Csaba Szepesvari, "Algorithms for Reinforcement learning", Morgan and ClayPool Publishers, First Edition, 2010.
- Tom M Mitchell, "Machine Learning", McGraw-Hill, Indian Edition, 2017.
- Russell, Stuart J., and Peter Norvig. "Artificial intelligence: a modern approach." Pearson Education Limited, 2016
- https://onlinecourses.nptel.ac.in/noc19_cs55 Reinforcement learning by Prof. Balaraman Ravindran, IIT Madras
- https://www.coursera.org/specializations/business-analytics Business Analytics by Eric Bradlow et al, University of Pennysylvania

Module No	Topic	No. of Lecture	Course Outcomes
		Hours	
1	Reinforcement Learning (RL)		CO1
1.1	Elements, Framework and applications	1	
1.2	Challenges		
1.3	Action-Value Methods	1	
1.4	Optimistic Initial Values	1	
1.5	Upper-Confidence-Bound (UCB) Action Selection	1	
1.6	Gradient Bandit	1	
1.7	Probably approximately correct (PAC) Learning Framework		
2	Markov Decision Processes (MDPs)		CO2
2.1	The Agent- Environment Interface	1	
2.2	Rewards, Returns	1	
2.3	The Markov Property	1	
2.4	Modelling	1	
2.5	Markov Decision Processes	1	
2.6	Value Functions, Optimal Value Functions	1	
2.7	Bellman equation	1	
2.8	Optimality and Approximation	1	
3	Dynamic Programming		CO3
3.1	Policy Evaluation, Policy Improvement	2	
3.2	Policy Iteration, Value Iteration	1	
3.3	Asynchronous Dynamic Programming	2	
3.4	Banach fixed point theorem	1	
3.5	Efficiency of Dynamic Programming	1	
4	Monte- Carlo Methods		CO4
4.1	Prediction, Estimation of action values	1	
4.2	Control without exploring starts	1	
4.3	Incremental Approach	1	

4.4	Off – Policy Prediction	1	
5	Temporal Difference Learning (TDL)		
5.1	Prediction	1	
5.2	Optimality, Q Learning	1	
5.3	SARSA (State-Action-Reward-State-	1	
	Action) Algorithms		
5.4	Gaming	2	
6	Function Approximation Methods		CO5
6.1	Gradient-Descent Methods	2	
6.2	Eligibility trace for function approximation	1	
6.3	Control with function approximation	2	
6.4	Least squares	1	
.			
6.5	Eligibility Traces for Actor Critic Methods	1	

Course Designers:

1.	C.Deisy	cdcse@tce.edu
2.	S. Sridevi	sridevi@tce.edu
3.	K.V.Uma	kvuit@tce.edu

18ITPW0

NATURAL LANGUAGE PROCESSING

Category	L	Т	Р	Credit
PEES	3	0	0	3

Preamble

The course aims to provide text and speech processing by applying the most widely used and effective machine learning techniques, strategies and toolkits for natural language processing.

Prerequisite

NIL

Course Outcomes

On the successful completion of the course students will be able to

CO Number	Course Outcome Statement	Weightage in %
CO1	Explain natural language processing methods and strategies	10
CO2	Use suitable text representation schemes for modelling the text documents	20
CO3	Experiment suitable pre-processing techniques for text documents and audio files	20
CO4	Apply machine learning techniques for text and speech processing	30
CO5	Examine the strength and weakness of different text processing algorithms	10
CO6	Develop applications using NLP toolkits and language models	10

CO Mapping with CDIO Curriculum Framework

oo mapping man object carried and rame work						
	TCE	Learr	ning Domair	n Level	CDIO Curricular Components	
CO#	Proficiency Scale	Cognitive	Affective	Psychomotor	(X.Y.Z)	
CO1	TPS2	Understand	Respond	Guided Response	1.3,	
CO2	TPS3	Apply	Value	Mechanism	1.3, 2.5.1, 4.5.3	
CO3	TPS4	Analyze	Organize	Complex Overt Responses	1.3, 2.5.1, 3.1, 3.2, 4.1.2, 4.5.3	
CO4	TPS3	Apply	Value	Mechanism	1.3, 2.5.1, 3.2, 4.5.3	
CO5	TPS4	Analyze	Organize	Complex Overt Responses	1.3, 2.5.1, 3.2, 4.5.3	
CO6	TPS3	Apply	Value	Mechanism	1.3, 2.5.1, 3.1, 3.2, 4.1.2, 4.5.3	

Mapping with Programme Outcomes and Programme Specific Outcomes													
Cos	PO1	PO2	PO3	PO4	PO5	PO6	PO7	PO8	PO9	PO 10	PO 11	PO	PSO

Cos	PO1	PO2	PO3	PO4	PO5	PO6	PO7	PO8	PO9	10	11	12	PSO1	PSO2	PSO3
CO1	М	L											L		
CO2	S	М	L		S			S				S	М	М	L
CO3	S	S	М	L	S	S	S	S	S	S	S	S	S	S	S
CO4	S	М	L		S			S		S		S	М	М	M
CO5	S	S	М	L	S			S	S	S		S	S	М	M
CO6	S	М	Ĺ		S	S	S	S	S	S	S	S	М	S	S

S- Strong; M-Medium; L-Low

Assessment Pattern: Cognitive Domain

Cognitive	As	Continues sessme	uous ent Tests	,	Assignme	Terminal	
Levels	1	2	3	1	2	3	Examination
Remember	20	10	10	-	-	-	10
Understand	30	40	40	-	-	-	40
Apply	30	30	30	80	50	50	40
Analyse	20	20	20	20	50	50	10
Evaluate	-	-	-	-	-	-	-
Create	-	-	-	-	-	-	-

AssessmentPattern: Psychomotor						
Psychomotor Skill	Mini-project / Assignment/Practical Component					
Perception	-					
Set	-					
Guided Response	30					
Mechanism	70					
Complex Overt Responses	-					
Adaptation	-					
Origination	-					

Sample Questions for Course Outcome Assessment

Course Outcome 1 (CO1):

- 1. Explain how key concepts from NLP and linguistics are used to describe and analyse language
- 2. Describe the steps involved in building a NLP model
- 3. Summarize how the language data is stored in standard formats, and it can be used to evaluate the performance of NLP techniques

Course Outcome 2 (CO2):

- 1. Apply appropriate techniques to build a Bag of Words (BoW) model for the following review comments
 - Review 1: This movie is very scary and long
 - Review 2: This movie is not scary and is slow
 - Review 3: This movie is spooky and good
- 2. Illustrate and build the skipgram neural network model to the following sentence "The quick brown fox jumps over the lazy dog".
 - Note: Window Size: 2
- Use TF-IDF for the following sample.txt document to compute the term frequency, inverse document frequency and the tf-idf weight for the word "frequency".
 Sample.txt

Tf-idf stands for term frequency-inverse document frequency, and the tf-idf weight is a weight often used in information retrieval and text mining. This weight is a statistical measure used to evaluate how important a word is to a document in a collection or corpus.

Course Outcome 3 (CO3):

- 1. Compare Porter Stemmer class and WordNet Lemmatizer class and choose which one is suitable to get a valid word.
- 2. Perform the Named Entity recognition for the following sentence using NLTK. Input string = "Bill works for Apple so he went to Boston for a conference."
- 3. Analyse the BERT model which makes use of the training strategies Masked LM (MLM) and Next sentence Prediction (NSP) to predict the next word in the sentence.

Course Outcome 4 (CO4):

1. Use a parse triangle as in the figure, calculate the outside probabilities for the sentence astronomers saw starts with ears according to the grammar in the PRG. Start at the top righthand corner and work towards the diagonal.



2. Apply the argmax computation for the following scenario. Consider a multi-class classification problem with three classes: "red", "blue," and "green." The class labels are mapped to integer values for modeling, as follows:

$$red = 0$$

blue = 1
green = 2

Each class label integer values maps to an index of a 3-element vector that may be predicted by a model specifying the likelihood that an example belongs to each class. Consider a model has made one prediction for an input sample and predicted the following vector of probabilities: yhat = [0.4, 0.5, 0.1]

3. Compare and summarize the various APIs available for TextToSpeech, SpeechToText applications.

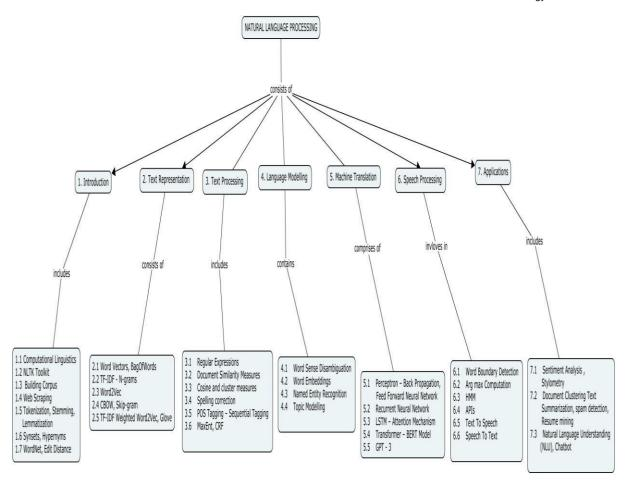
Course Outcome 5 (CO5):

- 1. Compute the similarity between two vectors 'x' and 'y', using Cosine Similarity.
 - The 'x' vector has values, $x = \{3, 2, 0, 5\}$
 - The 'y' vector has values, $y = \{1, 0, 0, 0\}$
- 2. Use MaxEnt to calculate the following probabilities. Assume exactly the same set up (3 class decision: LOCATION, PERSON, or DRUG; 3 features, maxent)
 - a. P(PERSON | by Goéric)
 - b. P(LOCATION LOCATION | by Goéric)
 - c. P(DRUG | by Goéric)
- 3. Demonstrate a Markov model for the PSS tagging of your own example and draw the graph to show the label bias (Label exit entropy vs over proposal rate).

Course Outcome 6 (CO6):

- 1. Apply appropriate techniques to prepare text for developing a word-based language model.
- 2. Illustrate the different approaches and methods of Word Sense Disambiguation (WSD) and summarize how WSD is necessary for implementing accurate analysis in text mining and Information Extraction (IE)
- 3. Demonstrate the language model design which shows how to design and fit a neural language model with a learned embedding and an LSTMhidden layer.

Concept Map



Syllabus

Introduction Computational Linguistics – NLTK Toolkit – Building Corpus - Web Scraping – Tokenization, Stemming, Lemmatization, Synsets, Hypernyms, WordNet, Edit Distance

Text Representation Word Vectors – BagOfWords – TF-IDF - N-grams - Word2Vec, CBOW, Skip-gram, TF-IDF Weighted Word2Vec, Glove

Text Processing Regular Expressions – Document Similarity Measures – Cosine and cluster measures – Spelling correction – POS Tagging – Sequential Tagging – MaxEnt, CRF

Language Modelling - Word Sense Disambiguation - Word Embeddings - Named Entity Recognition - Topic Modelling

Machine Translation - Perceptron - Back Propagation - Feed Forward Neural Network - Recurrent Neural Network - LSTM - Attention Mechanism - Transformer - BERT Model - GPT-3

Speech Processing Word Boundary Detection – Argmax Computation – HMM – APIs – TextToSpeech, SpeechToText

Applications— Sentiment Analysis — Stylometry — Document Clustering — Text Summarization — Spam detection — Resume mining — Natural Language Understanding (NLU) — Chatbot

Learning Resources

1. James Allen "Natural Language Understanding", Pearson Publication 8th Edition. 2012.

- 2. Christopher D. Manning and Hinrich Schutze, "Foundations of Natural Language Processing", 6th Edition, The MIT Press Cambridge, Massachusetts London, England, 2003
- 3. Daniel Jurafsky and James H. Martin "Speech and Language Processing", 3rd edition, Prentice Hall, 2009.
- 4. Chris Manning and HinrichSchütze, "Foundations of Statistical Natural Language Processing", 2nd edition, MITPress Cambridge, MA, 2003
- 5. Charniack, Eugene, Statistical Language Learning, MIT Press, 1993.
- 6. https://www.fast.ai/2019/07/08/fastai-nlp/
- 7. https://www.coursera.org/specializations/natural-language-processing
- 8. https://indicnlp.org

_	Contents and Lecture Schedule		
Module No.	Topic	No. of Hours	Course Outcome
1	Introduction		
1.1	Computational Linguistics	1	1
1.2	NLTK Toolkit	1	
1.3	Building Corpus	1	CO1
1.4	Web Scraping	1	001
1.5	Tokenization, Stemming, Lemmatization	1	
1.6	Synsets, Hypernyms	1	
1.7	WordNet, Edit Distance	1	
2	Text Representation		
2.1	Word Vectors – BagOfWords	1	
2.2	TF-IDF - N-grams	1	CO2
2.3	Word2Vec	1	002
2.4	CBOW, Skip-gram	1	
2.5	TF-IDF Weighted Word2Vec, Glove	1	
3	Text Processing		
3.1	Regular Expressions	1	
3.2	Document Similarity Measures	1	
3.3	Cosine and cluster measures	1	CO3
3.4	Spelling correction	1	
3.5	POS Tagging – Sequential Tagging	1]
3.6	MaxEnt, CRF	1	
4	Language Modelling		
4.1	Word Sense Disambiguation	1	1
4.2	Word Embeddings	1	CO2, CO4
4.3	Named Entity Recognition	1	1
4.4	Topic Modelling	1	1
5	Machine Translation		
	Perceptron – Back Propagation – Feed Forward Neural	1	1
5.1	Network		
5.2	Recurrent Neural Network	1	CO4, CO5
5.3	LSTM – Attention Mechanism	1	- 33 1, 333
5.4	Transformer – BERT Model	<u>.</u> 1	-
5.5	GPT-3	<u>·</u> 1	-
6	Speech Processing	Į.	
	Word Boundary Detection	1	-
6.1	· ·		-
6.2 6.3	Arg max Computation HMM	<u>1</u> 1	CO3, CO4
6.4	APIs	<u> </u>	1
6.5	Text To Speech	1 1	1
0.0	TOAL TO OPOCOTE	ı	1

6.6	Speech To Text	1	
7	Applications		
7.1	Sentiment Analysis - Stylometry	1	
7.2	Document Clustering Text Summarization – Spam	1	CO6
	detection- Resume mining		
7.3	Natural Language Understanding (NLU) - Chatbot	1	
	Total Lecture Hours	36	

Course Designers:

A.M. Abirami
 S. Karthiga
 S. Pudumalar

abiramiam@tce.edu
skait@tce.edu
spmit@tce.edu

18ITPY0	STORAGE SYSTEMS	Category	L	Т	Р	Credit
		PE	3	0	0	3

Preamble

This course provides a detailed knowledge, practical training and insight into the implementation and management of various storage technologies. It also focuses on evolution of storage and implementation models, storage device principles. This course also examine several case studies of real systems, demands placed on storage systems by important applications, and impacts of trends and emerging technologies on future storage systems.

Prerequisite

NIL

Course Outcomes

On the successful completion of the course students will be able to

CO Number	Course Outcome Statement	Weightage in %
CO1	Explain the various components of Storage System Environment	8.3
CO2	Examine the different storage environments and their functionalities	14
CO3	Select the suitable networked storage systems for the given application environment	22.2
CO4	Develop and deploy appropriate virtualization for the given storage infrastructure	22.2
CO5	Build the scalable storages for a cloud or serverless applications	22.2
CO6	Identify the appropriate storage management activities for a given scenario	11.1

CO Mapping with CDIO Curriculum Framework

	co mapping with object our routement								
CO	TCE	Lear	ning Domaiı	n Level	CDIO Curricular Components				
#	Proficiency	Cognitive	Affective	Psychomotor	(X.Y.Z)				
	Scale	9		,	` ,				
CO1	TPS2	Understand	Respond	Guided	1.2,2.3.1,3.1.1,3.2.4				
				Response					
CO2	TPS4	Analyze	Organise	Complex	1.2,2.3.2				
				Overt					
				Responses					
CO3	TPS3	Apply	Value	Mechanism	1.2,2.3.1,4.3.3				
CO4	TPS3	Apply	Value	Mechanism	1.2,2.3.4				
CO5	TPS3	Apply	Value	Mechanism	1.2,2.3.1, 3.2.4				
CO6	TPS3	Apply	Value	Mechanism	1.2,2.3.4,4.3.2				

Мар	Mapping with Programme Outcomes and Programme Specific Outcomes														
Co	РО	PO	РО	PS	PS	PS									
S	1	2	3	4	5	6	7	8	9	10	11	12	O1	O2	O3
CO	М	L											L		
1															
CO	S	S	М	L								L	M		
2															
CO	S	М	L		М			М	М	М		L	M	L	L

3													
CO	S	М	L	М		М	М	М	L	L	M	Г	L
4													
CO	S	М	L	М		М	М	М		L	М	L	L
5													
CO	S	М	L	М						L	М	L	
6													

S- Strong; M-Medium; L-Low

Assessment	Assessment Pattern: Cognitive Domain								
Cognitive	A	Continuc Assessmen			Assignm	ent	Terminal		
Levels	1	2	3	1	2	Examinati on			
Remember	20	20	20	-	-	-	20		
Understand	50	20	20	50	-	-	20		
Apply	30	40	40	50	100	-	40		
Analyse	-	20	20			100	20		
Evaluate	•	-	-				-		
Create	•	-	-				-		

Assessment Pattern: Psychomotor						
Psychomotor Skill	Miniproject /Assignment/Practical Component					
Perception	10					
Set	30					
Guided Response	60					
Mechanism	-					
Complex Overt Responses	-					
Adaptation	-					
Origination	-					

Sample Questions for Course Outcome Assessment**

Course Outcome 1(CO1):

- 1. Classify the major Components in Storage System environment?
- 2. Illustrate briefly the evolution of storage technology from non-intelligent internal storage to intelligent networked storage.
- 3. Explain the Information life cycle management with suitable examples.

Course Outcome 2(CO2):

- 1. List the key characteristics of a data center in the storage environments.
- 2. Distinguish the functionalities of traditional and modern storage infrastructure.
- 3. Analyze the architectural style of the modern storage infrastructure.

Course Outcome 3(CO3):

- XYZ Corporation is trying to decide between an integrated or a gateway NAS solution.
 The existing SAN at XYZ will provide capacity and scalability. The IT department is
 considering a NAS solution for the training department at XYZ for training videos. The
 videos will only be used by the training department for evaluation of instructors. Suggest
 a NAS solution.
- 2. SAN is configured for a backup to disk environment, and the storage configuration has additional capacity available. Can you have a NAS gateway configuration to use this SAN? Discuss the implications of sharing the backup-to-disk SAN environment with NAS.

^{** (2} to 3 at the cognitive level of course outcome)

3. A company is considering implementing storage. They do not have a current storage infrastructure to use, but they have a network that gives them good performance. Discuss whether native or bridged iSCSI should be used and explain your recommendation.

Course Outcome 4 (CO4):

- 1. Plan the best architectural design for the storage virtualization.
- 2. "Although Storage Virtualization is widely accepted today, it does have its limits". Comment on the statement.
- 3. Choose the block level storage virtualization and identify the monitoring and performance backup considerations.

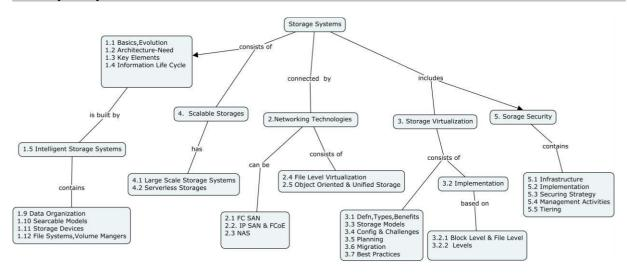
Course Outcome 5 (CO5):

- 1. Identify the best standards for your chosen serverless storage application.
- 2. You are developing a server less applications .Choose how to store access credentials, configuration settings and database connection strings?
- 3. Select the best storage service which assists S3 with transferring data?

Course Outcome 6(CO6):

- 1. Identify how failure systems are done at the data center and how fault tolerant mechanisms are implemented.
- 2. Apply the security strategies for the given Storage Infrastructure.
- 3. Choose the security solutions for FC-SAN and IP-SAN.

Concept Map



Syllabus

Storage Fundamentals: Basics of Storage Systems - Architecture - Need for Storage Systems - Evolution of Storage Systems- Key elements - Information Life Cycle Management - Data Center Infrastructure - Data Categorization - Key Challenges in Managing Information - Intelligent Storage System: Intelligent Storage Array, Data organization: File vs. Block, Object, Data store- Searchable models -Storage Devices - File Systems -Volume Managers.

Storage Networking Technologies: Fibre Channel Storage Area Networks: Components of FC SAN, FC connectivity, Fibre Channel Architecture, Zoning, FC SAN Topologies, Virtualization in SAN-IP SAN and FCoE: iSCSI, FCIP, FCoE-Network Attached Storage: Components of NAS, NAS I/O Operation, NAS File-Sharing Protocols, File-Level Virtualization-Object-Based Storage and Unified Storage: Object-Based Storage Devices, Content-Addressed Storage, Unified Storage. Case study: FreeNAS, XigmaNAS, Openfiler.

Storage virtualization: Definition-Drivers -Types - Benefits , Implementation Considerations: Storage virtualization on Block or file level, various levels of the storage network-Software defined storage models, Symmetric and Asymmetric Storage Virtualization in the Network - Configurations, Challenges, Planning for the Virtualized Storage Environment - Migrating Data to a Virtualized Storage Environment - Best Practices for Deploying Storage Virtualization. Case study: VMWare vmkfstools, IBM, S3

Scalable Storages: Large Scale Storage Systems: Google FS/BigTable, Cloud/Web-based systems (Amazon S3), FS+DB convergence, Programming models: Hadoop

Serverless storages: Storing data in a serverless application - File, log and data storages, Serverless Storage Properties Storage and Data Persistence in Serverless Computing, Storage Types That Work Well for Serverless Apps-databases, Object storages, In-memory cache. Case Study: Ceph, Serverless Databases, S3, EFS, Google Cloud

Storage Security: Securing the storage infrastructure - Risk, Security Domains, Security implementation in Storage networking, Securing storage infrastructure in Virtualized and cloud environment strategy, Managing the storage infrastructure -Monitoring, Management activities, Challenges, Storage Tiering.

Learning Resources

- 1. G.Somasundaram, A.Shrivastava, "EMC Corporation, Information Storage and Management: Storing, Managing and Protecting Digital Information in Classic, Virtualized and Cloud Environment", 2nd Edition, Wiley publication, 2012
- 2. Robert Spalding, "Storage Networks: The Complete Reference", 1st Edition, Tata McGraw Hill/Osborne, 2003
- 3. Frank Bunn, Nik Simpson, Robert Peglar and Gene Nagle, "SNIA Technical Tutorial on Storage virtualization
- 4. Danielle Ruest, Nelson Ruest, "Virtualization: A Beginner"s Guide", McGraw-Hill Osborne Media, 2009
- 5. Storage Virtualization, Clark Tom, Addison Wesley Publishing Company, 2005, ISBN : 9780321262516
- 6. Michael Hackett , Vikhyat Umrao , Karan Singh, "Ceph: Designing and Implementing Scalable Storage Systems", Packt Publishers, Jan 2019.
- 7. https://nptel.ac.in/content/syllabus_pdf/106108058.pdf

Course C	Course Contents and Lecture Schedule							
Module	Topic	No. of	Course					
No.		Hours	Outcome					
1.	Storage Fundamentals							
1.1	Basics & Evolution of Storage Systems	1	CO1					
1.2	Architecture-Need for Storage Systems		CO1					
1.3	Key elements		CO1					
1.4	Information Life Cycle Management		CO1					
1.5	Data Center Infrastructure	2	CO1					
1.6	Data Categorization		CO1					
1.7	Key Challenges in Managing Information	1	CO2					
1.8	Intelligent Storage System-Array							
1.9	Data organization- File vs. Block, Object, Data store	1	CO2					
1.10	Searchable models	1	CO2					
1.11	Storage Devices	1	CO2					
1.12	File Systems, Volume Managers	1	CO2					
2	Storage Networking Technologies							
2.1	Fibre Channel Storage Area Networks	1	CO3					

2.1.1	Components of FC SAN		
2.1.2	FC connectivity	1	
2.1.3	Fibre Channel Architecture	1	
2.1.4	Zoning	1	
2.1.5	FC SAN Topologies	1	CO3
2.1.6	Virtualization in SAN		
2.2	IP SAN and FCoE	1	CO3
2.2.1	iSCSI		
2.2.2	FCIP		
2.2.3	FCoE		
2.3	Network Attached Storage	1	CO3
2.3.1	Components of NAS		
2.3.2	NAS I/O Operation		
2.3.3	NAS File Sharing Protocols		
2.4	File-Level Virtualization	1	
2.5	Object-Based Storage and Unified Storage:	1	
2.5.1	Object-Based Storage Devices	2	CO3
2.5.2	Content-Addressed Storage	1 _	
2.5.3	Unified Storage	1	
	Case study: FreeNAS, XigmaNAS, Openfiler		
3	Storage virtualization	1	
3.1	Definition, Types, Benefits	1	CO4
3.2	Implementation Considerations	1	
3.2.1	Storage virtualization on Block or file level	1	CO4
3.2.2	Various levels of the storage Network	1	
3.2.3	Symmetric and Asymmetric storage virtualization in	1	CO4
0.1	the Network		
3.3	Software defined storage models	1	CO4
3.4	Configurations & Challenges	1	CO4
3.5	Planning for the Virtualized Storage Environment	1	CO4
3.6	Migrating Data to a Virtualized Storage Environment	2	CO4
3.7	Best Practices for Deploying Storage Virtualization		
	Case study: VMWare vmkfstools, IBM, S3		
4	Scalable Storages		
4.1	Large Scale Storage Systems	1	CO5
4.1.1	Google FS/BigTable	1	
4.1.2	Cloud/Web-based systems (Amazon S3)	1	CO5
4.1.3	Convergence of File system with Database	<u> </u>	
	Case study: Hadoop, Spark, Ceph		
4.2	Serverless storages	2	CO5
4.2.1	Storing data in a serverless application-File, log and]	
	data stores		
4.2.2	Serverless Storage Properties Storage and Data	2	CO5
	Persistence in Serverless Computing		
4.2.3	Storage Types That Work Well for Serverless Apps -	2	CO5
	databases, Object storages, In-memory cache		
	Case Study: Ceph, Serverless Databases, S3, EFS,		
	Google Cloud		
5	Storage Security		
5.1	Securing the storage infrastructure - Risk, Security	1	CO6
	Domains		
5.2	Security implementation in Storage networking	<u> </u>	

5.3	Securing storage infrastructure in Virtualized and	1	CO6
	cloud environment strategy		
5.4	Managing the storage infrastructure-	1	CO6
	Monitoring, Management activities, Challenges		
5.5	Storage Tiering		
Total Lec	tures	36	

Course Designers: 1. S.Padmavathi

S.Padmavathi spmcse@tce.edu
 C.Santhiya csit@tce.edu

18ITPZ0	NEXT GENERATION NETWORKS	(
		Г

Category	L	Т	Р	Credit
PE	3	0	0	3

Preamble

This course intends to cover the fundamental concepts and usecases of 5G Networks. This course also provides insights into the key enabling technologies for 5G such as Cloud RAN, Network virtualization, slicing and software defined networks.

Prerequisites

Nil

Course Outcomes

On the successful completion of the course students will be able to

CO	Course Outcome Statement	Weightage***
Number		in %
CO1	Recognize the key use cases and requirements for 5G communication	10%
CO2	Outline the enabling technologies for 5G such as Cloud RAN, SDN, NFV and Network Slicing	10%
CO3	Use the concepts of NFV and SDN for implementing better control and co-ordination of network resources	20%
CO4	Examine service discovery and resource allocation schemes for Device-to-Device communications	20%
CO5	Survey the challenges and enabling technologies for Network Slicing	20%
CO6	Demonstrate the applicability of softwarization and virtualization in emerging cellular technologies	20%

^{***} Weightage depends on Bloom's Level, number of contact hours,

CO Mapping with CDIO Curriculum Framework

CO	TCE	Lear	ning Domaii	n Level	CDIO Curricular Components
#	Proficiency Scale	Cognitive	Affective	Psychomotor	(X.Y.Z)
CO1	TPS2	Understand	Respond	Guided Response	1.2, 2.3.1, 2.4.6
CO2	TPS2	Understand	Respond	Guided Response	1.2, 2.3.1, 2.4.6
CO3	TPS3	Apply	Value	Mechanism	1.2, 2.3.1, 2.3.2, 2.3.4
CO4	TPS4	Analyse	Organize	Complex Overt Responses	1.2, 2.4.5, 2.4.6, 3.2.1 - 3.2.6, 4.3.1, 4.3.2
CO5	TPS4	Analyse	Organize	Complex Overt Responses	1.2, 2.4.5, 2.4.6, 3.2.1 - 3.2.6, 4.3.1, 4.3.2
CO6	TPS3	Apply	Value	Mechanism	1.2, 2.4.5, 2.4.6, 2.5.1, 3.1.1, 3.2.1 – 3.2.6, 4.5.3, 4.5.5

Mapping with Programme Outcomes and Programme Specific Outcomes

Cos	PO1	PO2	PO3	PO4	PO5	PO6	PO7	PO8	PO9	PO10	PO11	PO12	PSO1	PSO2	PSO3
CO1	М	L											L		
CO2	М	L											L		
CO3	S	М	L		S			L	М	M			M	M	L
CO4	S	S	М	L	S			L	М	M			S	M	L
CO5	S	S	М	L	S			L	М	М			S	M	L
CO6	S	М	L		S			L	М	M		L	M	M	L

S- Strong; M-Medium; L-Low

Assessment Pattern: Cognitive Domain

Assessment I attern. Cognitive Domain								
Cognitive	As	Continu ssessmer			Assignn	Terminal		
Levels	1	2	3	1	2	3	Examinati on	
Remember	20	20	20	20	10	10	20	
Understand	40	20	20	40	10	10	20	
Apply	40	60	60	40	20	20	60	
Analyse	0	0	0	0	60	60	0	
Evaluate	0	0	0	0	0	0	0	
Create	0	0	0	0	0	0	0	

Assessment Pattern: Psychomotor

rice e contenient i dineriii i e jenienii	
Psychomotor Skill	Miniproject /Assignment/Practical Component
Perception	-
Set	-
Guided Response	20
Mechanism	70
Complex Overt Responses	10
Adaptation	-
Origination	-

Sample Questions for Course Outcome Assessment**

Course Outcome 1(CO1):

- 1. Explain about evolution of Celluar Technologies with example.
- 2. Define RAN
- 3. Explain the major drawbacks of 5G and the vision of 6G

Course Outcome 2(CO2):

- 1. Describe about ARQ MAC Protocols
- 2. Discuss the Challenges of Radio Resource Management
- 3. Identify the Service Discovery Methods for a User management System in a Celluar Network.

Course Outcome 3(CO3):

- 1. Compute the role resource provision in SDN inorder to increase the availability.
- 2. Illustrate Service Admission Control policies for a User management.
- 3. Experiment with different use case for Resource Provisioing.

Course Outcome 4 (CO4):

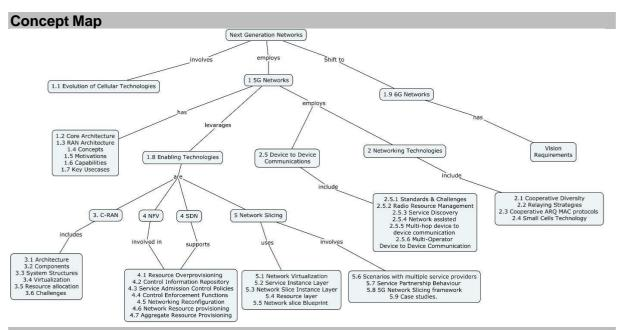
- 1. Interpret the C-RAN System Structures.
- 2. Organize Virtualizaiton methods in CRAN with examples
- 3. Examine features of SDN to adapt the C-RAN system.

Course Outcome 5 (CO5):

- 1. Examine the essentials of Network Virtualization methods.
- 2. Interpret the Network Slice Blueprint methods.
- 3. Survey the features of 5G Network slicing framework with sample use case.

Course Outcome 6 (CO6):

- 1. Utilize the appropriate tools to identify the features of Network Slicing.
- 2. Make use of appropriate tools to perform simple applications to capture the network parameters.
- 3. Interview the possible ways to perform different device to device communication in the network.



Syllabus

5G Architecture – Evolution of Cellular Technologies – RAN Architecture – 5g: Concepts, Motivations, Capabilities and Key Use cases – 5G Core Architecture– 5G Enabling Technologies – Shift to 6G - Vision and Requirements.

Next Generation Wireless Networking Technologies - Cooperative Diversity and Relaying Strategies - Cooperative ARQ MAC protocols - Small Cells Technology - Device to Device Communications: Standards, Challenges, Radio Resource Management, Service Discovery, Network assisted Multi-hop device to device communication - Multi-Operator Device to Device Communication

NFV and SDN for 5G – NFV and SDN – Concepts - Resource Overprovisioning - Control Information Repository - Service Admission Control Policies - Control Enforcement Functions Networking Reconfiguration – Network Resource provisioning – Aggregate Resource Provisioning – Case studies

Cloud RAN – C-RAN Architecture - Components – System Structures- Virtualization in CRAN – Resource allocation in C-RAN - Challenges – Role of SDN and NFV in C-RAN

Network Slicing – Network Virtualization - Service Instance Layer - Network Slice Instance Layer - Resource layer – Network slice Blueprint – Scenarios with multiple service providers – Service Partnership Behaviour – 5G Network Slicing framework - Case studies.

Learning Resources

- 1. Rodriguez, Jonathan. Fundamentals of 5G mobile networks. John Wiley & Sons, 2015.
- 2. Al-Dulaimi, Anwer, Xianbin Wang, and I. Chih-Lin, eds. *5G networks: fundamental requirements, enabling technologies, and operations management.* John Wiley & Sons, 2018.
- 3. Salman, Tara. "Cloud RAN: Basics, advances and challenges." A Survey on C-RAN Basics Virtualization Resource Allocation. Challenges (2016): 1-16.
- 4. Alliance, N. G. M. N. "Description of network slicing concept." NGMN 5G P 1.1 (2016).

Course C	Contents and LectureSchedule		
Module	Topic	No. of	Course
No.		Hours	Outcome
1.	5G Architecture		CO1
1.1	Evolution of Cellular Technologies	1	CO1
1.2	RAN Architecture	1	CO1
1.3	5g: Concepts, Motivations		CO1
1.4	Capabilities and Key Use cases	1	CO1
1.5	5G Core Architecture		CO1
		1	
1.6	5G Enabling Technologies	1	CO1
1.7	Shift to 6G - Vision and Requirements.	1	CO1
2	Next Generation Wireless Networking Technologies		CO2
2.1	Cooperative Diversity and Relaying Strategies	1	CO2
2.2	Cooperative ARQ MAC protocols	1	CO2
2.3	Small Cells Technology	1	CO2
2.4	Device to Device Communications: Standards, Challenges,	1	CO2
2.5	Radio Resource Management,	1	CO2
2.6	Service Discovery,	1	CO2
2.7	Network assisted Multi-hop device to device communication	1	CO2
2.8	Multi-Operator Device to Device Communication		CO2
3	NFV and SDN for 5G		CO3
3.1	NFV and SDN - Concepts	1	CO3
3.2	Resource Overprovisioning	1	CO3
3.3	Control Information Repository	1	CO3
3.4	Service Admission Control Policies	1	CO3
3.5	Control Enforcement Functions Networking	1	CO3
3.3	Reconfiguration	'	003
3.6	Network Resource provisioning	1	CO3
3.7	Aggregate Resource Provisioning	<u>·</u> 1	CO3
3.8	Case studies	•	CO3
4	Cloud RAN		CO4
4.1	C-RAN Architecture	2	CO4
4.2	Components	 1	CO4
4.3	System Structures	1	CO4
4.4	Virtualization in CRAN	1	CO4
4.5	Resource allocation in C-RAN	1	CO4
4.6	Challenges – Role of SDN and NFV in C-RAN	2	CO4
5	Network Slicing		CO5
5.1	Network Virtualization	1	CO5
5.2	Service Instance Layer	1	CO5
5.3	Network Slice Instance Layer	1	CO5
5.4	Resource layer	1	CO5
5.5	Network slice Blueprint	1	CO5
5.6	Scenarios with multiple service providers –	1	CO5
5.7	Service Partnership Behaviour	2	CO5

5.8	5G Network Slicing framework - Case studies	CO5
	Total Lectures	

Course Designers:

1. K Indira kiit@tce.edu

2. S Thiruchadai Pandeeswari eshwarimsp@tce.edu

B.Tech Information Technology 2018-19-PE

	INFORMATION SECURITY
18ITRA0	AUDITING
	AND MANAGEMENT

Category	L	Т	Р	Credit
PEES	3	0	0	3

Preamble

This course aims to provide an intensive conceptual and introduction to auditing, it mainly focuses on concepts and applications related to IT audit as well as risks of information systems.

Prerequisite

• 18IT520 Information Security

Course Outcomes

On the successful completion of the course students will be able to

CO Number	Course Outcome Statement	Weightage in %
CO1	Explain the need of information security and auditing with general policies and procedures.	10%
CO2	Demonstrate the working of IT Governance and its functions in an organization.	15%
CO3	Conduct IT Auditing in domains like ERP implementation, Data Management etc.,	15%
CO4	Verify the correctness of audit objectives and audit procedures in IT auditing.	20%
CO5	Investigate the various forms of information security risks.	20%
CO6	Manage information security policies for securing Systems, Application programs, Computer operations, Communications and Physical assets	20%

CO Mapping with CDIO Curriculum Framework

	So mapping with object our realism Framework												
	TCE	Lea	arning Domai	n Level	CDIO Curricular Components								
CO#	Proficiency Scale	Cognitive	Affective	Psychomotor	(X.Y.Z)								
CO1	TPS2	Underst and	Respond	Guided Response	1.3								
CO2	TPS3	Apply	Value	Mechanism	1.3,2.1.1,3.1.1,3.1.2,3.2.1,3.2.3,3.2.4, 3.2.6								
CO3	TPS3	Apply	Value	Mechanism	1.3,2.1.1,3.1.1,3.1.2,3.2.1,3.2.3,3.2.4, 3.2.6								
CO4	TPS3	Apply	Value	Mechanism	1.3,2.1.1,3.1.1,3.1.2,3.2.1,3.2.3,3.2.4, 3.2.6								
CO5	TPS4	Analyze	Organize	Complex Overt Responses	1.3,2.1.1,3.1.1,3.1.2,3.2.1,3.2.3,3.2.4, 3.2.6								
CO6	TPS4	Analyze	Organize	Complex Overt Responses	1.3,2.1.1,3.1.1,3.1.2,3.2.1,3.2.3,3.2.4, 3.2.6								

Марр	Mapping with Programme Outcomes and Programme Specific Outcomes														
COs	PO1	PO2	PO3	PO4	PO5	PO6	PO7	PO8	PO9	PO 10	PO 11	PO 12	PSO1	PSO2	PSO3
CO1	М	L											L		
CO2	S	М	L					L	М	М	М		М		М

CO3	S	М	L				L	М	М	М		М		М
CO4	S	М	L				L	М	М	М		М		M
CO5	S	S	М	L	М		М	S	S	S	М	S	М	М
CO6	S	S	М	L	М		М	S	S	S	М	S	М	М

S- Strong; M-Medium; L-Low

Assessment	Assessment Pattern: Cognitive Domain													
Cognitive	As	Contin ssessme	uous ent Tests		Assignme	Terminal								
Levels	1	2	3	1	2	3	Examination							
Remember	30	20	10				10							
Understand	30	40	20				20							
Apply	40	40	40	100	100	50	40							
Analyse			30			50	30							
Evaluate														
Create														

AssessmentPattern: Psychomo	otor
Psychomotor Skill	Mini-project / Assignment/Practical Component
Perception	-
Set	-
Guided Response	20
Mechanism	50
Complex Overt Responses	30
Adaptation	-
Origination	-

Sample Questions for Course Outcome Assessment

Course Outcome1 (CO1):

- 1. State the authority of the Office of Internal Audit and the Purpose of Internal Audit report.
- 2. Identify the information security policies, standards and procedures for completeness
- 3. List the responsible persons for internal controls and importance of IT Governance

Course Outcome2 (CO2):

- 1. Why should an organization centralize the acquisition, testing, and implementation of software and hardware within the corporate IT function?
- 2. Organizations sometimes locate their computer centers in the basement of their buildings to avoid normal traffic flows. Comment on this practice.
- 3. Gustave, CPA, during its preliminary review of the financial statements of Comet, Inc., found a lack of proper segregation of duties between the programming and operating functions. Comet owns its own computing facilities. Gustave, CPA, diligently intensified the internal control study and assessment tasks relating to the computer facilities. Gustave concluded in its final report that sufficient compensating general controls provided reasonable assurance that the internal control objectives were being met.

Course Outcome 3 (CO3):

- 1. Experiment the Triggers of Data Integrity Loss through the following parameters
 - a. Vulnerable code-in applications
 - b. Unauthorized devices connected to the corporate network
 - c. Inadequate or not applied segregation of duties (SoD)
 - d. Inability to track the use of privileged passwords, particularly when

passwords are shared

- 2. Predict the finest way of conducting periodic reviews of information systems.
- 3. Describe how to Provide assurance that the processes for information systems operations, maintenance and support meet the organization's strategies and objectives

Course Outcome 4 (CO4):

- 1. Categorize the assurance for the necessary leadership and organization structure and point out the processes that are in place to achieve objectives and to support the organization's strategy.
- 2. Analyze the IT management and monitoring of controls (e.g., continuous monitoring, QA) for compliance with the organization's policies, standards and procedure.
- 3. Identify the actual problem and the incident management practices to determine whether incidents, problems or errors are recorded, analyzed and resolved in a timely manner.

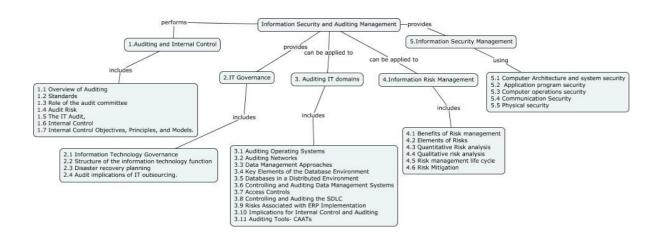
Course Outcome 5 (CO5):

- 1. Write down the steps to develop information security program
- 2. Outline the best practices to develop information security strategic plan
- 3. List the items in the checklist to verify the standard of given information security strategy

Course Outcome 6 (CO6):

- 1. State the Procedure for selecting audits and examine the technique that management uses to addresses the IT issues.
- 2. Report the Attacks on Data Integrity through Web site defacements, Logic bombs and Unauthorized modifications of operating systems etc, by the Following life cycle steps which includes
 - a) Entering, creating and/or acquiring data
 - b) Processing and/or deriving data
 - c) Storing, replicating and distributing data
 - d) Archiving and recalling data
 - e) Backing up and restoring data
 - f) Deleting, removing and destroying data
- 3. Relate the Standards and Best Practices for Risk Management and Compliance with the Security requirements for data management, information security with COBIT Deliver and Support and manipulate the improvement of the Data Integrity associated with it.

Concept Map



Syllabus

Auditing and Internal Control: Overview of Auditing, Standards, Role of the audit committee ,Audit Risk ,The IT Audit, Internal Control, Internal Control Objectives, Principles, and Models.

IT Governance: Information Technology Governance, Structure of the information technology function, disaster recovery planning, audit implications of IT outsourcing.

Auditing IT domains: Auditing Operating Systems, Auditing Networks, Data Management Approaches, Key Elements of the Database Environment, Databases in a Distributed Environment, Controlling and Auditing Data Management Systems, Access Controls. Controlling and Auditing the SDLC, Risks Associated with ERP Implementation, Implications for Internal Control and Auditing, Auditing Tools-CAATs.

Information Risk Management: Benefits of Risk management, Elements of Risks, Quantitative Risk analysis, Qualitative risk analysis, Risk management life cycle, Risk Mitigation.

Information Security Management: Computer Architecture and system security, Application program security. Computer operations security, Communication Security, Physical security.

Learning Resources

- 1. Chris Davis and Mike Schiller, -IT Auditing: Using Controls to protect Information Assetsl, Mc-Graw Hill, Second Edition, 2011
- 2. James A. Hall "Information Technology Auditing," Cengage Learning, Copyright, 4th Edition, 2016.
- 3. Global Technology Audit Guide (GTAG) 1: Information Technology Risk and Controls, 2nd Edition.
- 4. http://www.isaca.org/knowledge-center/itaf-is-assurance-audit-/IT-Audit-Basics/Pages/IT-Audit-Basics-Articles.aspx
- 5. http://intosaiitaudit.org/India_GeneralPrinciples.pdf
- 6. http://opentuition.com/wp-content/blogs.dir/1/files/group-documents/15/1289480671-COMPUTERASSISTEDAUDITTECHNIQUES.pdf

Course C	ontents and Lecture Schedule		
Module	Topic	No. of	Course
No.		Hours	Outcome
	Auditing and Internal Control		
1.1	Overview of Auditing	2	CO1
1.2	Standards	1	CO1
1.3	Role of the audit committee	1	CO1
1.4	Audit Risk	1	CO1
1.5	The IT Audit	1	CO1
1.6	Internal Control	1	CO1
1.7	Internal Control Objectives, Principles, and Models.	1	CO1
2	IT Governance		
	Information Technology Governance	1	CO2
2.2	Structure of the information technology function	1	CO2
	Disaster recovery planning	1	CO2
2.4	Audit implications of IT outsourcing	1	CO2
3	Auditing IT domains	_	_

3.1	Auditing Operating Systems	1	CO3
3.2	Auditing Networks	11	CO3
3.3	Data Management Approaches	11	CO3
3.4	Key Elements of the Database Environment	1	CO3
3.5	Databases in a Distributed Environment	1	CO3
3.6	Controlling and Auditing Data Management Systems	1	CO3
3.7	Access Controls	1	CO4
3.8	Controlling and Auditing the SDLC	1	CO4
3.9	Risks Associated with ERP Implementation	1	CO4
3.10	Implications for Internal Control and Auditing	1	CO4
3.11	Auditing Tools -CAATs	2	CO4
4	Information Risk Management		
4.1	Benefits of Risk management	1	CO5
4.2	Elements of Risks	1	CO5
4.3	Quantitative Risk analysis	1	CO5
4.4	Qualitative risk analysis	1	CO5
4.5	Risk management life cycle	2	CO5
4.6	Risk Mitigation	1	CO5
5	Information Security Management		
5.1	Computer Architecture and system security	1	CO6
5.2	Application program security	1	CO6
5.3	Computer operations security	1	CO6
5.4	Communication Security	1	CO6
5.5	Physical security	1	CO6
Total Led	ctures	36	

Course Designers:

R.Parkavi rpit@tce.edu
 C.Jeyamala jeyamala@tce.edu

18ITRB0	MULTIMEDIA SECURITY	Category	L	Т	Р	Credit
		PEES	3	0	0	3

Preamble

With the tremendous growth of the Internet and computer technologies, the protection and authentication of multimedia data such as images, video and audio has become extremely important. The course on Multimedia Security provides a foundation on Digital Rights Management, Encryption, Watermarking, Data Hiding and Multimedia Forensics.

Prerequisite

• 18IT520 Information Security

Course Outcomes

On the successful completion of the course students will be able to

CO Number	Course Outcome Statement	Weightage in %
CO1	Explain the requirements and architecture of Digital Rights Management framework	10
CO2	Perform encryption of images and videos using selective encryption, full encryption and syntax compliant encryption approaches	20
CO3	Generate digital watermarks for images in frequency and spatial domain	20
CO4	Perform cryptanalysis of watermarking and encryption algorithms	10
CO5	Perform steganlalysis to examine the strength of data hiding techniques	20
CO6	Explain the different types and procedure for conducting digital forensics	20

CO Mapping with CI	DIO Curriculum Framework
--------------------	--------------------------

	apping with	ODIO CUITI	cululli i rali	ICWOIK	
	TCE	Lea	arning Domai	n Level	CDIO Curricular Components
CO#	Proficiency Scale	Cognitive	Affective	Psychomotor	(X.Y.Z)
CO1	TPS2	Underst and	Respond	Guided Response	1.3
CO2	TPS3	Apply	Value	Mechanism	1.3, 2.1.1, 2.1.2, 2.1.5, 2.5.1
CO3	TPS3	Apply	Value	Mechanism	1.3, 2.1.1, 2.1.2, 2.1.5, 2.5.1
CO4	TPS4	Analyze	Organize	Complex Overt Responses	1.3, 2.1.1, 2.1.2, 2.1.5, 2.3.1, 2.5.1, 2.4.4, 2.4.6, 3.1.1, 3.2.2, 3.2.3
CO5	TPS4	Analyze	Organize	Complex Overt Responses	1.3, 2.1.1, 2.1.2, 2.1.5, 2.3.1, 2.5.1, 2.4.4, 2.4.6, 3.1.1, 3.2.2, 3.2.3
CO6	TPS4	Underst and	Respond	Guided Response	1.3

Mapp	Mapping with Programme Outcomes and Programme Specific Outcomes														
COs	PO1	PO2	PO3	PO4	PO5	PO6	PO7	PO8	PO9	PO 10	PO 11	PO 12	PSO1	PSO2	PSO3
CO1	М	L											L		
CO2	S	М	L		М			S	М	М		L	М	L	М
CO3	S	М	L		М			S	М	М		L	М	L	М
CO4	S	S	М	L	М			S	М	М		L	М	L	М
CO5	S	S	М	L	М			S	М	М		L	S	L	М
CO6	М	L											L		

S- Strong; M-Medium; L-Low

Assessment Pattern: Cognitive Domain								
Cognitive	As	Continus sessme	uous nt Tests		Assignme	Terminal		
Levels	1	2	3	1	2	3	Examination	
Remember	20	20	20				20	
Understand	20	20	20				20	
Apply	60	40	40	100	50	50	40	
Analyse		20	20		50	50	20	
Evaluate								
Create								

AssessmentPattern: Psychomotor						
Psychomotor Skill	Mini-project / Assignment/Practical Component					
Perception	-					
Set	-					
Guided Response	20					
Mechanism	50					
Complex Overt Responses	30					
Adaptation	-					
Origination	-					

Sample Questions for Course Outcome Assessment

Course Outcome1 (CO1):

- 1. Explain the architecture of Digital Right Management (DRM) framework.
- 2. Define tracing in DRM.
- 3. Enlist the need for copyright protection,

Course Outcome2 (CO2):

- 1. Distinguish between selective and full encryption,
- 2. Analyse the impact on the security parameters (entropy, PSNR, NPCR, UACI) due to the following actions in encrypting a digital image
 - a. Quantize the DCT coefficients using the standard JPEG quantization table.
 - b. Perform encryption on the DCT coefficients of images by the following shuffling methods and then perform inverse DCT on them.
 - c. Encrypting the DC coefficients of blocks. Don't change the AC coefficients.
 - d. Encrypting the AC coefficients within each block..
- 3. Develop the pseudo code for performing image encryption using logistic maps.

Course Outcome 3 (CO3):

- 1. Explain the procedure for Spread Spectrum watermarking.
- 2. Differentiate copy deterrence and copy protection.
- 3. Elaborate the steps with reference to the buyer seller watermarking protocol:
 - a. Watermark Generation
 - b. Watermark Insertion
 - c. Copy right violator identification
 - d. Dispute Resolution

Course Outcome 4 (CO4):

1. Comment on the strength of multimedia encryption based on logistic maps against statistical attacks.

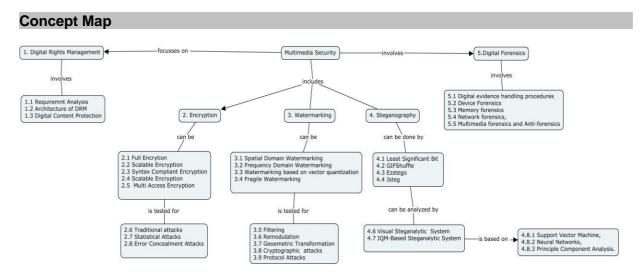
- 2. Define NPCR and UACI with reference to cryptanlaysis of multimedia encryption algorithms
- 3. Explain the various geometrical attacks against digital watermarking

Course Outcome 5 (CO5):

- 1. Enlist the various image metrics used for steganalyis.
- 2. Discuss the application of support vector machines for steganalysis
- 3. Develop the pseudo code for Least Significant Bit method of steganography.

Course Outcome 6 (CO6):

- 1. Define CoC in Computer Forensics.
- 2. Elaborate the process of extraction, identification and analysis in computer forensics.
- 3. Write the significance of ephemeral data in digital forensics



Syllabus

Digital Rights Management (DRM) framework: Requirements of a DRM system, Architectures, Dimensions to content protection: Tracing (fingerprinting), Authentication, Encryption, Key management and Access control.

Multimedia Encryption – Requirements and Applications, **Approaches** – Full Encryption, Selective Encryption, Joint Compression and Encryption, Syntax-Compliant Encryption, Scalable Encryption and Multi-Access Encryption. **Attacks** – Traditional Attacks, Statistical Attack, Error concealment attack.

Digital Watermarking – Requirements and Applications, **Watermarking Algorithms**-Spatial-Domain Watermarking - Substitution and Additive Watermarking. Frequency-Domain Watermarking - Substitution and Multiplicative Watermarking, Watermarking Based on Vector Quantization, Fragile Watermarking - Block-Based and Hierarchical Block-Based watermarking. **Attacks** - Filtering, Remodulation, Geometric Transformation -Image Scaling, Rotation, Image Clipping, Linear Transformation, Bending, Warping and Perspective Projection, Cryptographic attacks and Protocol attacks, Watermarking Tools.

Steganography – Least Significant Method, GIFshuffle, EzStego, Jsteg, **Steganalysis** - Statistical Properties of Images, The Visual Steganalytic System, IQM-Based Steganalytic System, Learning Strategies - Support Vector Machine, Neural Networks, Principle Component Analysis.

Digital Forensics: Digital evidence handling procedures (collection, processing and preservation), Device Forensics, Memory forensics, Network forensics, Multimedia forensics and Anti-forensics

Learning Resources

- 1. Amit Kumar Singh and Mohan Anand, Handbook of Multimedia Information Security: Techniques and Applications, Springer, 2019
- 2. Frank Y Shih, Multimedia Security Watermarking, Steganography and Forensics, CRC Press, Taylor and Francis, 2013
- 3. Borko Furht, Darko Kirovski, Multimedia Security Handbook, CRC Press, Taylor and Francis, 2020

Course C	ontents and Lecture Schedule		
Module No.	Topic	No. of Hours	Course Outcome
1	Digital Rights Management Framework		
1.1	Requirements of a DRM system	1	CO1
1.2	Architectures	1	CO1
1.3	Dimensions to content protection	1	CO1
1.3.2	Tracing Authentication	1	CO1
1.3.4	Encryption	1	CO1
1.3.5	Key management		
1.3.6	Access control.	1	CO1
2	Multimedia Encryption		
2.0	Requirements and Applications	1	CO2
2.1	Full Encryption	1	CO2
2.2	Selective Encryption	1	CO2
2.3	Syntax-Compliant Encryption	1	CO2
2.4 2.5	Scalable Encryption Multi-Access Encryption	1	CO2
2.6 2.7	Traditional Attacks Statistical Attacks	2	CO4
2.7	Error concealment attack	1	CO4
3	Digital Watermarking		
3.0	Requirements and Applications	1	CO3
3.1	Spatial Domain Watermarking	1	CO3
3.2	Frequency Domain Watermarking	1	CO3
3.3	Watermarking based on vector quantization	1	CO3
3.4	Fragile Watermarking	1	CO3
3.5 3.6	Attacks on watermarking – Filtering Remodulation	1	CO4
3.7	Geometric Transformation -Image Scaling, Rotation, Image Clipping, Linear Transformation, Bending, Warping and Perspective Projection	1	CO4
3.8 3.9	Cryptographic attacks Protocol attacks	1	CO4
4	Steganography		
4.1 4.2	Least Significant Bit Method, GIFshuffle	1	CO5
4.3 4.4	EzStego Jsteg	1	CO5
4.5	Statistical Properties of Images	1	CO5

4.6	The Visual Steganalytic System	1	CO5
4.7	IQM-Based Steganalytic System	1	CO5
4.8	Learning Strategies	2	CO5
5	Digital Forensics		
5.1	Digital evidence handling procedures	2	CO6
5.2	Device Forensics	1	CO6
5.3	Memory Forensics	1	CO6
5.4	Network Forensics	1	CO6
5.5 Multimedia Forensics and Anti Forensics		2	CO6
Total Lectures		36	

Course Designers:

C.Jeyamala jeyamala@tce.edu
 R.Parkavi rpit@tce.edu

18ITRC0

PROGRAMMING WIRELESS SENSOR NETWORKS

Category	L	Т	Р	Credit
PE	3	0	0	3

Preamble

This course provides a broad coverage of challenges and research issues to the design and management of wireless sensor networks. It also provides an insight of the programming of Wireless Sensor networks using simulator tool kits.

Prerequisite

Nil

Course Outcomes

On successful completion of the course, students will be able to

Course	Outcomes	Weightage in %
CO1	Describe the concepts underlying basic wired and wireless sensor network architectures.	12
CO2	Implement the conventional schedule-based MAC layer protocols for the given wireless sensor network.	20
CO3	Implement the conventional contention-based MAC layer protocols for the given wireless sensor network.	18
CO4	Interpret the use of network and transport layer characteristics and implement conventional protocols.	20
CO5	Illustrate the programming of Wireless Sensor Network using any WSN Operating Systems such as TinyOS, SenOS, Mate etc.,	14
CO6	Analyze the performance of sensor networks using Network Simulators such as NS-2, NS-3, OMNet++, J-Sim, MATLAB etc.,	16

CO Mapping with CDIO Curriculum Framework

CO	TCE	Learr	ning Domain	CDIO Curricular	
#	Proficiency Scale	Cognitive	Affective	Psychomotor	Components (X.Y.Z)
CO1	TPS2	Understand	Respond	Guided Response	1.3,2.3.1,2.3.2
CO2	TPS3	Apply	Value	Mechanism	1.3, 2.3.1, 2.3.2, 4.4.1,4.5.3
CO3	TPS3	Apply	Value	Mechanism	1.3, 2.3.1, 2.3.2, 3.1.2,4.4.1,4.5.3
CO4	TPS3	Apply	Value	Mechanism	1.3, 2.3.1, 2.3.2, 3.1.2, 4.4.1, 4.5.3
CO5	TPS3	Apply	Value	Mechanism	1.3, 2.3.1,2.3.2, 3.1.2, 4.4.1,4.5.3
CO6	TPS4	Analyse	Organise	Complex Overt Responses	1.3, 2.2.1, 2.5.1, 3.2, 4.1.1,4.1.2,4.1.3, 4.3, 4.4, 4.5.3

Mapping with Programme Outcomes and Programme Specific Outcomes

Cos	PO1	PO2	PO3	PO4	PO5	PO6	PO7	PO8	PO9	PO10	PO11	PO12	PSO1	PSO2	PSO3
CO1	М	L											L		
CO2	S	М	L		М							М	М	L	L
CO3	S	М	L		М							М	М	L	L
CO4	S	М	L		М							М	М	L	L
CO5	S	М	L		S	М		М	М	М		М	М	М	М
CO6	S	S	М	L	S	М		М	М	М		S	S	М	М

S- Strong; M-Medium; L-Low

Assessment Pattern: Cognitive Domain

Cognitive Levels	Continu	ous Asse Tests	ssment	N	lini Proje	Terminal Examination	
	1	2	3	1	2	3	
Remember	30	20	20	0	0	0	20
Understand	20	20	20	0	0	0	20
Apply	50	60	60	100	60	60	60
Analyze	0	0	0	0	40	40	0
Evaluate	0	0	0	0	0	0	0
Create	0	0	0	0	0	0	0

Assessment Pattern: Psychomotor

Psychomotor Skill	Mini project /Assignment/Practical Component
Perception	-
Set	-
Guided Response	-
Mechanism	60
Complex Overt Responses	40
Adaptation	-
Origination	-

^{*}CO5 and CO6 will be assessed through Mini Project.

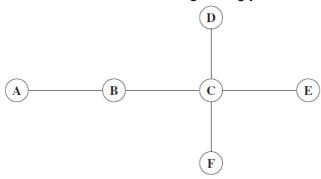
Sample Questions for Course Outcome Assessment

Course Outcome 1 (CO1):

- 1. Define Wireless Sensor Networks.
- 2. List the applications of Wireless Sensor Network.
- 3. Explain in detail about the architecture of Wireless Sensor Network.

Course Outcome 2 (CO2):

- 1. Apply a suitable MAC layer protocol to provide Home Automation service.
- 2. Experiment with the network topology in figure, where the lines indicate which nodes can communicate and interfere with each other. Assume a TDMA protocol with a frame size of 5 slots and that each node can only be sender or receiver during any timeslot.
 - (a) Generate a schedule such that every node has an opportunity to communicate to all if its neighbours.
 - (b) For your schedule, how many slots in a frame could each node sleep to preserve energy? What is your insight with respect to node density and energy preservation?
 - (c) Assume that node A sends a message to node E; how long (in number of time slots) does it take for E to receive the message using your schedule?



3. Demonstrate the cluster head election policy in the LEACH protocol for any network scenario and explain how LEACH can consider the available energy on each node in this election process.

Course Outcome 3 (CO3):

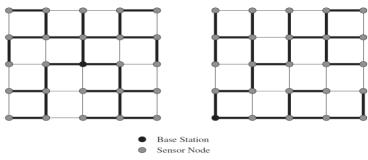
- 1. Apply the PAMAS scheme to implement energy efficiency for the given wireless sensor network architecture.
- 2. Illustrate a periodic listen and sleep mechanism using S-MAC principle to preserve the energy of the network.
- 3. Experiment with the T-MAC protocol for the wireless network and demonstrate the process of idle listening avoidance.

Course Outcome 4 (CO4):

- 1. Illustrate a WSN application for each of the following categories: time-driven, event driven, and query-driven.
- 2. Apply data-centric routing techniques for MANET environment.
- 3. A WSN is modelled as a 5×5 grid as shown in figure with the base station placed at the centre of the network (left topology) or at the bottom left corner (right topology).

Assume that each node can communicate with only its immediate neighbours on the grid and that packet transmission or forwarding over a link costs exactly one unit of energy (packet reception and processing costs are neglected).

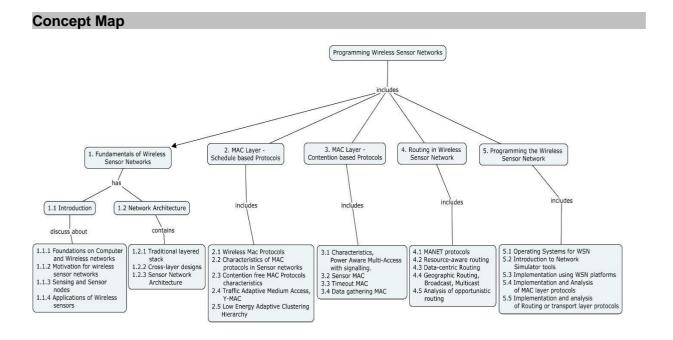
Compute an energy optimal graph of routes, that is, the energy cost for both the topologies.



*CO5 and CO6 will be assessed through Mini Project

Team formation for mini project: Students are split into project groups with 2 or 3 members in each group. Teams will be given or choose a problem statement for the given wireless sensor network environment. A team can implement a mini project using appropriate WSN specific OS and Simulation tools.

The operating systems like TinyOS, SenOS, Mate etc., and Simulation tools such as NS-2, NS-3, OMNet++, J-Sim, MATLAB etc., can be used for the implementations. At the end of the semester, the team members have to present their project, submit their report and share their lessons learnt/best practices with other teams.



Syllabus

Fundamentals of Wireless Sensor Networks: Introduction - Foundations on computer and wireless networks - Motivation for wireless sensor networks - Sensing and Sensor nodes - Applications of WSN. **Network Architecture -** Traditional layered stack - Crosslayer designs - Sensor network architecture.

MAC Layer - Schedule based Protocols: Characteristics of MAC protocols in Sensor networks - Contention free MAC Protocols - Traffic Adaptive Medium Access, Low Energy Adaptive Clustering Hierarchy.

MAC Layer - Contention based Protocols: Characteristics - Power Aware Multi-Access with signalling, Sensor MAC - Timeout MAC - Data gathering MAC.

Routing in Wireless Sensor Network: MANET Protocols - Resource-aware Routing - Datacentric Routing, Geographic Routing, Multicasting - Analysis of opportunistic routing.

Programming the Wireless Sensor Network: Operating Systems for WSN - Introduction to Network Simulator tools - Implementation using WSN platforms - Implementation and Analysis of MAC layer protocols - Implementation and analysis of Routing or Transport layer protocols.

Learning Resources

- Waltenegus Dargie, Christian Poellabauer, "Fundamentals of Wireless SensorNetworks, Theory and Practice", Wiley Series on wireless Communication and Mobile Computing, 2011
- 2. Kazem Sohraby, Daniel manoli, "Wireless Sensor networks- Technology, Protocols and Applications", Wiley InterScience Publications 2013.
- 3. C.S Raghavendra, Krishna M.Sivalingam, Taieb znati, "Wireless Sensor Networks", Springer Science 2010.
- 4. http://www.cse.unt.edu/~rakl/class5540/Sensors/tos_tutorial.pdf
- 5. https://www.nsnam.org/docs/tutorial/html/index.html
- 6. https://anrg.usc.edu/contiki/index.php/Contiki tutorials

Course Contents and Lecture Schedule						
Module No.	Topic	No. of Lecture Hours	Course Outcome			
1	Fundamentals of Wireless Sensor Networks					
1.1	Introduction					
1.1.1	Foundations on computer and wireless networks	1				
1.1.2	Motivation for wireless sensor networks	1				
1.1.3	Sensing and Sensor nodes	1				
1.1.4	Applications of WSN	1	CO1			
1.2	Network Architecture					
1.2.1	Traditional layered stack	1				
1.2.2	Cross-layer designs	1				
1.2.3	Sensor network architecture	1				
2	MAC Layer - Schedule based Protocols					
2.1	Characteristics of MAC protocols in Sensor networks	1				
2.2	Contention free MAC Protocols	2				

Module No.	Topic	No. of Lecture Hours	Course Outcome
2.3	Traffic Adaptive Medium Access	2	CO2
2.4	Low Energy Adaptive Clustering Hierarchy	2	
3	MAC Layer - Contention based Protocols		
3.1	Characteristics, Power Aware Multi-Access with signalling.	2	
3.2	Sensor MAC	2	CO3
3.3	Timeout MAC	1	-
3.4	Data gathering MAC	1	
4	Routing in Wireless Sensor Network		
4.1	MANET protocols	1	
4.2	Resource-aware Routing	2	
4.3	Data-centric Routing	1	CO4
4.4	Geographic Routing, Multicasting	2	
4.5	Analysis of opportunistic routing	2	
5	Programming the Wireless Sensor Network		
5.1	Operating Systems for WSN	1	
5.2	Introduction to Network Simulator tools	1	
5.3	Implementation using WSN platforms	2	1
5.4	Implementation and analysis of MAC layer protocols	2	CO5, CO6
5.5	Implementation and analysis of Network or Transport layer protocols	2	
	Total Lectures	36	

Course Designers:

Dr. S. Muthuramalingam smrit@tce.edu
 Mr. M. Manikandakumar mmrit@tce.edu

18ITRDO

CROSS PLATFORM APPLICATION DEVELOPMENT

Category	L	Т	Р	Credit
PEES	3	0	0	3

Preamble

The objective of the course is to cover the Critical concepts, architecture patterns, features and best practices for building robust Flutter apps. The course will provide a detailed description of Flutter's reactive framework, stateful and stateless widgets and integration of API..

Prerequisite

• 18IT660 - Mobile Application Development

Course Outcomes

On the successful completion of the course students will be able to

CO Number	Course Outcome Statement	Weightage in %
CO1	Understand the fundamentals of the Cross Platform Framework	11
CO2	Make use of Dart Programming concepts for the development of Flutter applications.	12
CO3	Implement widgets and state into your app	25
CO4	Use Material Design to enhance the user interface	22
CO5	Use Flutter's tools to enhance your development process	19
CO6	Develop Cross Platform applications for any real time applications	11

CO Mapping with CDIO Curriculum Framework

	Appinig With G	Dio Gairioan	aiii i aiiiov		
CO	TCE	Lear	ning Domaii	n Level	CDIO Curricular Components
#	Proficiency	Cognitive	Affective	Psychomotor	(X.Y.Z)
	Scale				, , ,
CO1	TPS2	Understand	Respond	Guided	1.2
				Response	
CO2	TPS3	Apply	Value	Mechanism	1.2, 2.1.1, 2.1.2, 2.1.5, 2.3, 2.5.1
CO3	TPS3	Apply	Value	Mechanism	1.2, 2.1.1, 2.1.2, 2.1.5, 2.3, 2.5.1
CO4	TPS3	Apply	Value	Mechanism	1.2, 2.1.1, 2.1.2, 2.1.5, 2.3, 2.5.1
CO5	TPS3	Apply	Value	Mechanism	1.2, 2.1.1, 2.1.2, 2.1.5, 2.3, 2.5.1
CO6	TPS3	Apply	Value	Mechanism	1.2, 2.1.1, 2.1.2, 2.1.5, 2.3, 2.5.1

Mapping with Programme Outcomes and Programme Specific Outcomes

Cos	PO 1	PO 2	PO 3	PO 4	PO 5	PO 6	PO 7	PO 8	PO 9	P 01 0	PO 11	PO 12	PS 01	PS O2	PS O3
CO1	М	L											М		
CO2	S	М	L		S			L	М	М			М	М	L
CO3	S	М	L		S			L	М	М			М	М	L
CO4	S	М	L		S			L	М	М			М	М	L
CO5	S	М	L		S			L	М	М			М	М	L
CO6	S	М	L		S			L	М	М			М	М	L

S- Strong; M-Medium; L-Low

AssessmentPattern: Cognitive Domain									
Cognitive	A	Continus Seessme			Assignme	Terminal			
Levels	1	2	3	1	2	3	Examination		
Remember									
Understand	20	0	0				30		
Apply	60	80	80	70	70	50	50		
Analyse	20	20	20	30	30	50	20		
Evaluate									
Create									

CO6 will be assessed only through Mini Project.

AssessmentPattern: Psychomotor							
Psychomotor Skill	Mini project/Assignment/Practical Component						
Perception	-						
Set	-						
Guided Response	30						
Mechanism	50						
Complex Overt Responses	20						
Adaptation	-						
Origination	-						

Sample Questions for Course Outcome Assessment Course Outcome 1 (CO1):

- 1. Describe how the flutter uses Skia, a Google's open-source graphics library to render low level graphics.
- 2. Know the differences between Material Design for Android application and Cupertino Style for IOS application.
- 3. Explain the role of foundation libraries in the flutter architecture.

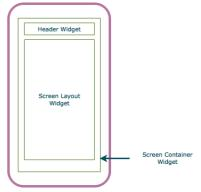
Course Outcome 2 (CO2):

- 1. Make use of Flutter functions to design a calculator which includes conventional operations for computing int and double values.
- 2. Use for- in loop in Dart to iterate through the following array and display the contents.

3. Apply the Scaffold widget which implements the basic material design visual layout structure and develop a mobile app for online ticket reservation system.

Course Outcome 3 (CO3):

1. Apply appropriate widgets to design a following application.



- 2. Demonstrate a mobile application for Restaurant Table booking system using flutter which must include the invisible widgets such as column, row, padding and stack.
- 3. Make use of stateful widgets such as Checkbox, Radio, Slider, InkWell, Form, and TextField to design a registration form in a University course registration application.

Course Outcome 4 (CO4):

1. Demonstrate a mobile application for online resort booking system which uses the following design to check the amenities. Use Chip material design for rendering the following design as output.



- 2. Use Bottom sheets which slides up from the bottom of the screen to reveal more content about the pictures in a mobile device such as share, edit, delete and move. Practice with showBottomSheet() method which implements a persistent bottom sheet and showModalBottomSheet() to implement a modal bottom sheet.
- 3. Illustrate an e-commerce mobile app that sells clothing and home goods and customize components to reflect any brand or style using MDC Flutter. The design layouts must include the following in the index page
 - a. An image of an app's logo and name
 - b. Username and password input fields
 - c. Two buttons for submit and reset.

Course Outcome 5 (CO5):

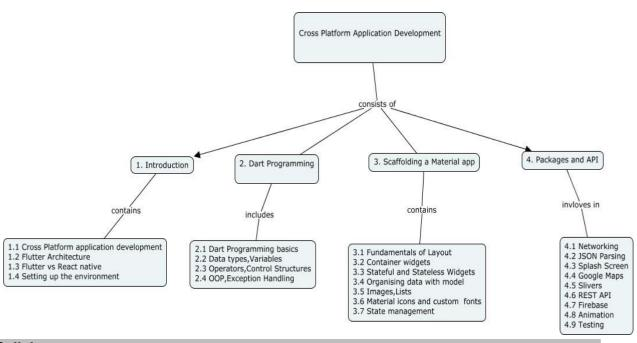
- Demonstrate Amplitude, a flutter developer tool for online shopping applications to understand how the users of the app are iterating with the app and also to track and monitor a wide range of data and integrate with all the popular mobile app development to take action based on user's data.
- 2. Illustrate a marketing mobile app using AppsFlyer to understand how marketing channels and campaigns are performing across devices and apps in one dashboard and integrates with more than 2000 media partners.
- 3. Compare the advantages in the following flutter tools
 - a. RevenueCat
 - b. WonderPush

c. Square

Course Outcome 6 (CO6):

- 1. Practice with cloud Firebase to develop a Tourism Mobile app using flutter. Design an index page with basic widgets, when the user clicks add button add placeID,Name and country details into the database. When view places button is clicked view the entered places in the next screen.
- 2. Use Flutter material design card to show the details of the drivers in an online cab booking mobile application.
- 3. Demonstrate the internationalization and localization is done in Flutter on an existing mobile application.

Concept Map



Syllabus

Introduction to Cross Platform Application Development - Cross Platform application development-Flutter Architecture-Setting up the environment

Dart Programming-Dart Programming basics-Datatypes, Variables-Operators-Control structures-OOP-Exception handling

Scaffolding a Material app-Fundamentals of Layout-Container widgets-Stateful and Stateless Widgets-Organizing data with model-Images, Lists-Material icons and custom fonts - State management

Packages and API-Networking -JSON Parsing -Splash Screen-Google Maps-Slivers-REST API-Firebase-Animation-Testing

Case Study - Performance optimisation- Rendering performance- Performance Metrics- Deployment- Build and Release as Android-ios-web app-Continuous Deployment

Learning Resources

- Marco L. Napoli, "Beginning Flutter: A Hands On Guide to App Development", Wrox; 1st edition, 2019.
- Rap Payne, "Beginning App Development with Flutter: Create Cross-Platform Mobile Apps" Apress; 1st edition, 2019
- Carmine Zaccagnino, "Programming Flutter: Native, Cross-Platform Apps the Easy Way", O'Reilly, 2020
- https://flutter.dev/

Course Contents	and	Lecture	Schedule
------------------------	-----	---------	----------

Module	Topic	No. of	COs
No.	·	Lectures	
1	Introduction to Cross Platform Application Development	ı	
1.1	Cross Platform application development	1	
1.2	Flutter Architecture	1	CO1
1.3	Flutter vs React native	1	001
1.4	Setting up the environment	1	
2	Dart Programming		
2.1	Dart Programming basics	1	
2.2	Data types,Variables	1	CO2
2.3	Operators, Control Structures	1	002
2.4	OOP,Exception Handling	1	
3	Scaffolding a Material app		
3.1	Fundamentals of Layout	1	
3.2	Container widgets	1	CO3
3.3	Stateful and Stateless Widgets	2	COS
3.4	Organising data with model	2	
3.5	Images,Lists	1	
3.6	Material icons and custom fonts	1	CO4
3.7	State management	2	
4	Packages and API		
4.1	Networking	2	
4.2	JSON Parsing	2	
4.3	Splash Screen	2	
4.4	Google Maps	2	
4.5	Slivers	2	CO5
4.6	REST API	2	
4.7	Firebase	2	
4.8	Animation	1	
4.9	Testing	1	
5	Case Study		
5.1	Performance optimisation	1	
5.2	Rendering performance		
5.3	Performance Metrics		
5.4	Deployment	1	CO5
5.5	Build and Release as Android-ios-web app	'	
5.5	Continuous Deployment		
5.	Continuous Deployment		

Course Designers:

Dr.S.Muthuramalingam
 S.Karthiga
 C.V.Nisha Angeline
 smrit@tce.edu
 skait@tce.edu
 cvnait@tce.edu

18ITRE0

FULL STACK TECHNOLOGIES

Category	L	Т	Р	Credit
PE	3	0	0	3

Preamble

This course covers the Front-end Development Environment for handling view layer, Component Management, Life Cycle Handling, State Management of the web application. It covers the application architecture and navigation controls and emphasizes the deployment environment with a backend as a service. The concepts will be illustrated with appropriate examples and tools.

Prerequisite

NIL

Course Outcomes

On the successful completion of the course students will be able to

CO Number	Course Outcome Statement	Weightage in %
CO1	Understand the Front-end Development Environment for handling the view layer for Web Applications using Bootstrap.	13
CO2	Examine the various React navigation components and Flow Architectures	12
CO3	Use Redux components for state management.	25
CO4	Build a Client Server communication in concern with application action using Redux and REST API.	25
CO5	Inference the essentials of JavaScript bundler for packing the modules of the Chosen web application	25

CO Mapping with CDIO Curriculum Framework

	TCE		Learning	Domain Level	CDIO Curricular
CO# Proficiency Scale		Cognitive	Psychomotor	Components (X.Y.Z)	
CO1	TPS2	Understand	Respond	Guided Response	1.3,
CO2	TPS3	Apply	Value	Mechanism	1.3, 2.5.1, 4.5.3
CO3	TPS4	Apply	Value	Mechanism	1.3, 2.5.1, 4.5.3
CO4	TPS3	Apply	Value	Mechanism	1.3, 2.5.1, 4.5.3
CO5	TPS4	Apply	Value	Mechanism	1.3, 2.5.1, 4.5.3

Mapping with Programme Outcomes and Programme Specific Outcomes

Cos	P O 1	PO 2	PO 3	PO 4	PO 5	PO 6	PO 7	PO 8	PO 9	P O 10	P O 11	P O 12	PSO 1	PSO 2	PSO 3
CO1	М	L											L		
CO2	S	М	L		S			S				S	М	М	L
CO3	S	М	L		S			S				S	М	М	L
CO4	S	М	L		S			S				S	М	М	L
CO5	S	М	L		S			S				S	М	М	L

S- Strong; M-Medium; L-Low

Assessment Pattern: Cognitive Domain

Cognitive	As	Continu ssessme			Assignmen	it	_ Terminal		
Levels	1	2	3	1	2	3	Examination		
Remember				-	-	-			
Understand	30	40	40	-	-	-	40		
Apply	70	60	60	100	100	100	60		
Analyse				-	-	-	-		
Evaluate	-	-	-	-	-	-	-		
Create	-	-	-	-	-	-	-		

Assessment Pattern: Psychomotor	
Psychomotor Skill	Mini-project / Assignment/Practical Component
Perception	-
Set	-
Guided Response	30
Mechanism	70
Complex Overt Responses	-
Adaptation	-
Origination	-

Sample Questions for Course Outcome Assessment

Course Outcome 1 (CO1):

- 1. Explain the Bootstrap4 Web UI components.
- 2. Illustrate the architecture of Full Stack
- 3. Summarize the advantages and disadvantages

Course Outcome 2 (CO2):

- 1. Sketch a single page application for an use case of your choice
- 2. Apply the components of React to build a Railway reservation web application.
- 3. Illustrate ReactDom for Hotel Management Application.

Course Outcome 3 (CO3):

- 1. Build a web application with client and server validation control.
- 2. Adapt the Redux Environment to overcome the traditional distributed system.

3. Apply all the state management API for a Client and Server communication

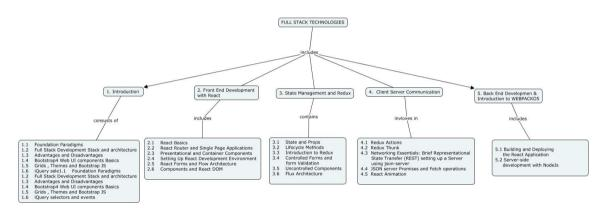
Course Outcome 4 (CO4):

- 1. Build a Client and Server Communication in a traditional system and compare the features of REST API.
- 2. Adapt the micro service API functions in the client server communication.
- 3. Apply the application action functions using Redux and REST API.

Course Outcome 5 (CO5):

- 1. Practice with React animation to perform a Glitch animation effects in a web page
- 2. Demonstrate the web application for the online Hotel booking system using React and express
- 3. Use Webpacko5 and illustrate how it takes all the resource files and other assets and transforms then into one huge file that can be sent by the server to a client's browser.

Concept Map



Svllabus

Introduction – Foundation Paradigms - Full Stack Development Stack and architecture – Advantages and Disadvantages - Bootstrap4 Web UI components Basics – Grids - Themes – Bootstrap JS – iQuery selectors and events.

Front End Development with React – React Basics - React Router and Single Page Applications – Presentational and Container Components- Setting Up React Development Environment – React Forms, Flow Architecture –Components - React DOM

State Management and Redux - State and Props - Lifecycle Methods - Introduction to Redux - Controlled Forms and form Validation-Uncontrolled Components - Flux Architecture

Redux Client-Server Communication - Redux Actions- Redux Thunk- Networking Essentials:Brief Representational State Transfer (REST)setting up a Server using json-server-Promises and Fetch operations-React Animation

Back End Development & Introduction to Webpack - Building and Deploying the React Application-Server side development with Express

Learning Resources

- Artemij Fedosejev, "React.js Essentials", Packt Publishing, First Edition, 2015.
- Greg Sidelnikov, "Learning React JavaScript Library From Scratch", River Tigris LLC, First Edition, 2016

https://reactjs.org/

Course Contents and Lecture Schedule

Module No.	Topic	No. of Lectures	COs
1	Introduction	l	
1.1	Foundation Paradigms	1	CO1
1.2	Full Stack Development Stack and architecture	1	CO1
1.3	Advantages and Disadvantages	1	CO1
1.4	Bootstrap4 Web UI components Basics	1	CO1
1.5	Grids, Themes and Bootstrap JS	1	CO1
1.6	iQuery selectors and events.	1	CO1
2	Front End Development with React		
2.1	React Basics	2	CO2
2.2	React Router and Single Page Applications	1	CO2
2.3	Presentational and Container Components	1	CO2
2.4	Setting Up React Development Environment	2	CO2
2.5	React Forms and Flow Architecture	1	CO2
2.6	Components and React DOM	2	
3	State Management and Redux		
3.1	State and Props	2	CO3
3.2	Lifecycle Methods	2	CO3
3.3	Introduction to Redux	2	CO3
3.4	Controlled Forms and form Validation	1	CO4
3.5	Uncontrolled Components	1	CO4
3.6	Flux Architecture	2	CO4
4	Client Server Communication		
4.1	Redux Actions	2	CO5
4.2	Redux Thunk	2	CO5
4.3	Networking Essentials: Brief Representational State Transfer (REST)setting up a Server using json-server	2	CO5
4.4	JSON server Promises and Fetch operations	2	CO5
4.5	React Animation	2	
5	Back End Development & Introduction to WEBPACKO5	•	ı
5.1	Building and Deploying the React Application	1	CO6
5.2	Server-side development with Express	1	CO6
	Total	36	

Course Designers:

S.Karthiga skait@tce.edu

K.Indira kiit@tce.edu

C.V.Nisha Angeline cvnait@tce.edu

18ITRF0	DATA ANALYTICS FOR INTERNET OF	Categor y	L	Τ	Р	Credi t	
	THINGS	PE	3	0	0	3	l
				-	-		l

Preamble

The course on Data analytics for IoT provides a platform to analysis huge data volumes generated by connected devices. The course facilitates the student to explore new processes and tools for collecting and processing IoT big data and analyzing the device information to glean insights embedded within vast amount of data. It also facilitates the student to introduces the data and analytic flows with a specific focus on IoT

Prerequisite

18IT630 - Internet of Things

Course Outcomes

On successful completion of the course, students will be able to

CO Number	Course Outcome Statement	Weightage in %
CO1	Describe the challenges and requirements coming from the different smart applications.	15
CO2	Adapt the appropriate protocols and components for transmitting data to and from different edge devices.	15
CO3	Illustrate various data storage options and cloud infrastructures for IoT applications.	10
CO4	Explain how to use big data tools to process IoT data in distributed computing	20
CO5	Use data to analyze the environmental impact with sustainability data Analytics.	15
CO6	Solve a real world problem by adapting Machine Learning models and its algorithmic techniques in handling IoT sensor data	25

CO Mapping with CDIO Curriculum Framework

CO	TCE	Learr	ning Domain	Level	CDIO Curricular
#	Proficiency	Cognitive Affective Psychomotor		Psychomotor	Components
	Scale				(X.Y.Z)
CO1	TPS2	Understand	Respond		1.3,2.3.1,2.3.2
CO2	TPS3	Apply	Value	Mechanism	1.3, 2.3.1, 2.3.2, 3.1.2,4.4.1,4.5.3
CO3	TPS3	Apply	Value	Mechanism	1.3, 2.3.1, 2.3.2, 3.1.2,4.4.1,4.5.3
CO4	TPS3	Apply	Value	Mechanism	1.3, 2.3.1, 2.3.2, 3.1.2, 4.4.1, 4.5.3
CO5	TPS3	Apply	Value	Mechanism	1.3, 2.3.1,2.3.2, 3.1.2, 4.4.1,4.5.3

CO6	TPS4	Analyse	Organise	Complex Overt Responses	1.3, 2.2.1, 2.2.3, 2.2,4, 2.3.1, 2.3.2, 2.4, 2.5, 3.1, 3.2, 4.1.1,4.1.2,4.1.3, 4.3, 4.4, 4.5.3, 4.5.5, 4.5.6
-----	------	---------	----------	-------------------------------	---

Mapping with Programme Outcomes and Programme Specific Outcomes

Cos	РО	PSO	PSO	PSO											
	1	2	3	4	5	6	7	8	9	10	11	12	1	2	3
CO 1	М	L											L		
CO 2	S	М	L		М			М				М	М	Ш	L
CO 3	S	М	L		М			М				М	М	L	L
CO 4	S	М	L		М			М				М	М	L	L
CO 5	S	М	L		М			М				М	М	L	L
CO 6	S	Ø	М	L	Ø	М		М	М	M		Ø	S	М	М

S- Strong; M-Medium; L-Low

Assessment Pattern: Cognitive Domain

Cognitive Levels	Continu	ous Asse Tests	ssment	A	Assignme	Terminal Examination	
	1	2	3	1	2	3	
Remember	30	20	20	0	0	0	20
Understand	20	20	20	0	0	0	20
Apply	50	60	60	100	60	60	60
Analyze	0	0	0	0	40	40	0
Evaluate	0	0	0	0	0	0	0
Create	0	0	0	0	0	0	0

Assessment Pattern: Psychomotor

Psychomotor Skill	Mini project /Assignment/Practical Component
Perception	-
Set	-
Guided Response	20
Mechanism	60
Complex Overt Responses	20
Adaptation	-

^{*}CO6 will be assessed through Mini Project / Assignment

Origination	-

Sample Questions for Course Outcome Assessment

Course Outcome 1 (CO1):

- 1. Describe the need of Big Data Analytics for Internet if Things Data
- 2. Explain the Big data challenges and requirements
- 3. Describe the Big Data Management Systems for the Exploitation of Pervasive Environments.

Course Outcome 2(CO2):

- 1. Illustrate the techniques and protocols for pushing data from the IoT gateway to Cloud.
- 2. Summarize the common issues and challenges in Internet of things in the Big Data Analytics perspective.
- 3. Demonstrate a Machine to Machine Communication using IoT with your ownexample.

Course Outcome 3(CO3):

- 1. Use Time Series Analytics for analyse anyone of the sensor data received from the sensors.
- 2. Demonstrate any one of the IoT Storage systems with an example.
- 3. Illustrate how edge computing comes into analytics to analyse the IoT sensor Data.

Course Outcome 4(CO4):

- 1. Demonstrate how the sustainability analytics helps in analysing IoT data.
- 2. Illustrate the different levels of cyber physical systems with example scenarios.
- 3. Summarize the points about how the IoT data can be analysed for social network analytics.

Course Outcome 5(CO5):

- 1. Apply the formulas for calculating accuracy and precision of the classification of Sensor data.
- 2. Demonstrate the steps to generate the Machine learning model for the sensor data received from the IoT gateway.
- 3. Summarize the benefits of any three un supervised Learning Techniques in terms of analysing IoT sensor data.

Course Outcome 6 (CO6):

*CO6 will be assessed through Mini Project / Assignment

Group formation: Students are split into project groups with around 3 or 4 members in each group. A team can execute the project using appropriate concepts like Big data platform,loT components, IoT data storage and Analytics, Sustainability data analytics and Machine learning for IoT. Students can use the software like R tool, and programming language in C, Java or python.

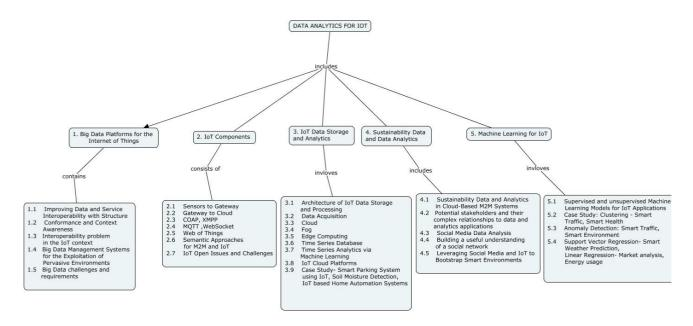
At the end of the semester, the team members have to present their project, submit their report and share their lessons learnt/best practices with other teams. Some of the activities may include: (but not limited to)

- Application identification
- Selecting relevant algorithms to extract knowledge from the chosen application
- Execution of the algorithm(s)
- Results and performance analysis
- Documentation

Some of the Mini-project titles may include: (but not limited to)

- Autonomous driving
- Industry Automation
- Healthcare
- Biological Processing
- Intrusion Detection
- News Recommendation
- Retail Industry
- Real time bidding
- Gaming
- Robotics
- Telecommunication Industry
- Education

Concept Map



Syllabus

Big Data Platforms for the Internet of Things: Improving Data and Service Interoperability with Structure, Conformance and Context Awareness, Interoperability problem in the IoT context, Big Data Management Systems for the Exploitation of Pervasive Environments - Big Data challenges and requirements

IoT Components:Sensors to Gateway – Gateway to Cloud - XMPP,COAP,MQTT,WebSocket, Web of Things, Semantic Approaches for M2M and IoT, IoT Open Issues and Challenges

IoT Data Storage and Analytics: Architecture of IoT Data Storage and Processing – Data Acquisition- Cloud-Fog-Edge Computing-Time Series Database- Time Series Analytics via Machine Learning – IoT Cloud Platforms. Case Study- Smart Parking System using **IoT**, Soil Moisture Detection, IoT based Home Automation Systems

Sustainability Data and Data Analytics: Sustainability Data and Analytics in Cloud-Based M2M Systems – Potential stakeholders and their complex relationships to data and analytics applications- SocialMedia Data Analytics - Building a useful understanding of a social network – Leveraging Social Media and IoT to Bootstrap Smart Environments

Machine Learning for IoT: Supervised and unsupervised Machine Learning Models for IoT Applications – Case Study: Clustering - Smart Traffic, Smart Health, Anomaly Detection: Smart Traffic, Smart Environment, Support Vector Regression- Smart Weather Prediction, Linear Regression- Market analysis, Energy usage

Learning Resources

- Pethuru Raj, T.Poongadi, BalamuruganBalusamy, Manju Khari, "The Internet of Things and Big Data Analytics" –Integrated Platforms and Indurstry Use Cases, CRC Press, Taylor & Francis Group, 2020
- Licht, A., Mantha, V., Nagode., "Big Data and The Internet of Things Enterprise Information Architecture for A New Age", Apress, 2015.
- Dr.John Bates, "Thingalytics- Smart Big Data Analytics for the Internet of Things", John Bates, 2015
- Adrian McEwen and Hakim Cassimally, Designing the Internet of Things, Wiley, 2015
- A. Bahga and V.Madisetti, Internet of Things: A hands on Approach, Universities Press, 2015
- Andrew Minteer, "Analytics for the Internet of Things (IoT), Kindle edition https://www.amazon.in/Analytics-Internet-Things-IoT-Intelligent-ebook/dp/B01MZ23IK1
- https://www.coursera.org/lecture/aws-iot-developing-and-deploying-an-internet-of-things/iot-analytics-part-1-p5qoe
- https://www.udemy.com/course/big-data-analytics-and-iot/

Course Contents and Lecture Schedule

Modul	Tonic	No.	Cos
eNo.	Topic	ofLectures	
1	Big Data Platforms for the Internet of Things		
1.1	Improving Data and Service Interoperability with Structure	1	CO1
1.2	Conformance and Context Awareness	1	CO1
1.3	Interoperability problem in the IoT context]	CO1
1.4	Big Data Management Systems for the Exploitation of	2	CO1
	Pervasive Environments		
1.5	Big Data challenges and requirements	1	CO1
2	IoT Components		
2.1	Sensors to Gateway	1	CO2
2.2	Gateway to Cloud	1	CO2
2.3	COAP, XMPP	1	CO2
2.4	MQTT ,WebSocket	2	CO2
2.5	Web of Things	1	CO2
2.6	Semantic Approaches for M2M and IoT	1	
2.7	IoT Open Issues and Challenges	1	CO2
3	IoT Data Storage and Analytics		
3.1	Architecture of IoT Data Storage and Processing	1	CO3
3.2	Data Acquisition	1	CO3
3.3	Cloud	1	CO3
3.4	Fog	2	CO3
3.5	Edge Computing		CO3
3.6	Time Series Database	1	CO3
3.7	Time Series Analytics via Machine Learning	1	CO3
3.8	IoT Cloud Platforms	1	CO3
3.9	Case Study- Smart Parking System using IoT , Soil Moisture Detection, IoT based Home Automation Systems	1	CO3

4	Sustainability Data and Data Analytics		
4.1	Sustainability Data and Analytics in Cloud-Based M2M	1	CO4
	Systems		
4.2	Potential stakeholders and their complex relationships to data	1	CO4
	and analytics applications		
4.3	Social Media Data Analytics	2	CO4
4.4	Building a useful understanding of a social network		CO4
4.5	Leveraging Social Media and IoT to Bootstrap Smart	2	CO4
	Environments		
5	Machine Learning for IoT		
5.1	Supervised and unsupervised Machine Learning Models for	1	CO5
	IoT Applications		
5.2	Case Study: Clustering - Smart Traffic, Smart Health	2	CO5
5.3	Anomaly Detection: Smart Traffic, Smart Environment	1	CO5
5.4	Support Vector Regression- Smart Weather Prediction, Linear	2	CO5
	Regression- Market analysis, Energy usage		
	Total	36	

Course Designers:

R.Suganya
 S. Karthiga

rsuganya@tce.edu
skait@tce.edu

18ITRG0	ARTIFICIAL INTELLIGENCE	Category	L	Т	Р	Credit
		PEES	3	0	0	3

Preamble

This course deals with the development of intelligent information systems that can be used to solve well-defined problems with the knowledge of Search techniques, Deep Learning, Natural language processing and Computer Vision systems.

Prerequisite

Nil

Course Outcomes

On the successful completion of the course students will be able to

CO Number	Course Outcome Statement	Weightage*** in %
CO1	Illustrate the significance and relevance of Intelligence and their ability associated in engineering.	10%
CO2	Apply appropriate Search algorithm for the given problem.	15%
CO3	Solve Constraint Satisfaction Problems such as Map Coloring, Job-Shop Scheduling by Backtracking search.	20%
CO4	Compare the different Deep learning algorithms for Natural Language Processing.	20%
CO5	Perform Image classification and Detection of objects with the knowledge of Computer Vision.	15%
CO6	Experiment Search techniques ,Deep learning, Computer Vision techniques for solving engineering problems in the fields of science, medicine, finance etc.	20%

^{***} Weightage depends on Bloom's Level, number of contact hours,

СО		Марр	oing)	wi	th		CDIC)	C	urricu	llum		Fram	ework		
СО	-	TCE	Т		Lear	ning l	Doma	in Le	vel		CDIO Curricular Components				nents		
#		ficienc Scale	у	Cogn	itive	Affe	ective	Ps	ychor	notor		((X.Y.Z))			
CO1	TPS	52		Unders	stand	Res	spond		ided spons	se	1.3,2.	1					
CO2	TPS3			Apply	Val	ue	Me	chan	ism	1.3,2.1,2.1							
CO3	TPS	33		Apply		Val	ue	Me	Mechanism		1.3,2.1,2.1			1.3,2.1,2.1			
CO4	TPS	64		Analys	е	Org	janise	Ov	Complex Overt Responses			1.3,2.1,2.2					
CO5	TPS	33		Apply		Val	ue		Mechanism			1,2.2					
CO6	TPS	64		Analys	е	Org	janise	Ov	mplex ert spons		1.3,2.1,2.2,2.4,3.1,4.1						
Маррі	ng	with	Pı	ogram	nme	Out	come	s a	nd	Progr	amme	Spo	ecific	Outo	omes		
Cos	PO 1	PO 2	PO 3	PO 4	PO 5	PO 6	PO 7	PO 8	PO 9	PO1 0	PO1 1	PO1 2	PSO 1	PSO 2	PSO 3		

CO 1	М	L									L		
CO 2	S	М	L		М					L	М	М	L
CO 3	S	М	L		М					L	М	М	L
CO 4	S	S	М	L	М					L	S	М	L
CO 5	S	М	L		М					L	М	М	L
CO 6	S	S	М	L	М		М	М	М	М	S	М	М

S- Strong; M-Medium; L-Low

Assessment Pattern: Cognitive Domain

Cognitive		ontinu essme	ious nt Tests		Assignme	Terminal	
Levels	1	2	3	1	2	3	Examination
Remember	10	10	10	-	-	-	10
Understand	15	15	15	-	-	-	15
Apply	75	75	60	100	100	-	65
Analyse	0	0	15	-	-	100	10
Evaluate	0	0	0	-	-	-	0
Create	0	0	0	-	-	-	0

Assessment Pattern: Psychomotor								
Psychomotor Skill	Miniproject /Assignment/Practical Component							
Perception	-							
Set	-							
Guided Response	30							
Mechanism	70							
Complex Overt Responses								
Adaptation								
Origination								

Sample	Questions	for	Course	Outcome	Assessment**

^{** (2} to 3 at the cognitive level of course outcome)

Course Outcome 1 (CO1):

- 1. Define Artificial Intelligence and explain its evolution.
- 2. Describe the history of Artificial Intelligence.
- 3. Explain the remarkable qualities of Turing test.
- 4. List the common characteristics of early expert systems such as DENDRAL, MYCIN and PROSPECTOR.
- 5. Why would evolution tend to result in systems that act rationally? What goals are such systems designed to achieve?

Course Outcome 2 (CO2):

1. Explain why problem formulation must follow goal formulation.

- 2. Your goal is to navigate a robot out of a maze. The robot starts in the center of the maze 113 facing north. You can turn the robot to face north, east, south, or west. You can direct the robot to move forward a certain distance, although it will stop before hitting a wall. a. Formulate this problem. How large is the state space? b. In navigating a maze, the only place we need to turn is at the intersection of two or more corridors. Reformulate this problem using this observation. How large is the state space now? c. From each point in the maze, we can move in any of the four directions until we reach a turning point, and this is the only action we need to do. Reformulate the problem using these actions. Do we need to keep track of the robot's orientation now? d. In our initial description of the problem, we already abstracted from the real world, restricting actions and removing details. List three such simplifications we made
- 3. Show that the 8-puzzle states are divided into two disjoint sets, such that any state is reachable from any other state in the same set, while no state is reachable from any state in the other set. Devise a procedure to decide which set a given state is in, and explain why this is useful for generating random states

Course Outcome 3 (CO3):

- 1. Consider the problem of placing k knights on an $n \times n$ chessboard such that no two knights are attacking each other, where k is given and $k \le n2$.
 - a. Choose a CSP formulation. In your formulation, what are the variables?
 - b. What are the possible values of each variable?
 - c. What sets of variables are constrained, and how?
 - d. Now consider the problem of putting as many knights as possible on the board with out any attacks. Explain how to solve this with local search by defining appropriate ACTIONS and RESULT functions and a sensible objective function.
- 2. Consider the graph with 8 nodes A1, A2, A3, A4, H, T, F1, F2. Ai is connected to Ai+1 for all i, each Ai is connected to H, H is connected to T, and T is connected to each Fi. Find a 3-coloring of this graph by hand using the following strategy: backtracking with conflict-directed backjumping, the variable order A1, H, A4, F1, A2, F2, A3, T, and the value order R, G, B.
- **3.** Explain why it is a good heuristic to choose the variable that is most constrained but the value that is least constraining in a CSP search.

Course Outcome 4 (CO4):

- 1. Consider the problem faced by an infant learning to speak and understand a language. Explain how this process fits into the general learning model. Describe the percepts and actions of the infant, and the types of learning the infant must do. Describe the subfunctions the infant is trying to learn in terms of inputs and outputs, and available example data.
- 2. Suppose you are running a learning experiment on a new algorithm for Boolean classification. You have a data set consisting of 100 positive and 100 negative examples. You plan to use leave-one-out cross-validation and compare your algorithm to a baseline function, a simple majority classifier. (A majority classifier is given a set of training data and then always outputs the class that is in the majority in the training set, regardless of the input.) You expect the majority classifier to score about 50% on leave-one-out cross-validation, but to your surprise, it scores zero every time. Can you explain why?
- 3. An HMM grammar is essentially a standard HMM whose state variable is N (nonterminal, with values such as Det, Adjective, Noun and so on) and whose evidence variable is W (word, with values such as is, duck, and so on). The HMM model includes a prior P(N0), a transition model P(Nt+1|Nt), and a sensor model P(Wt|Nt). Show that every HMM grammar can be written as a PCFG. [Hint: start by thinking about how the

- HMM prior can be represented by PCFG rules for the sentence symbol. You may find it helpful to illustrate for the particular HMM with values A, B for N and values x, y for W.]
- **4.** This exercise concerns grammars for very simple languages. a. Write a context-free grammar for the language anbn. b. Write a context-free grammar for the palindrome language: the set of all strings whose second half is the reverse of the first half. c. Write a context-sensitive grammar for the duplicate language: the set of all strings whose second half is the same as the first half.

Course Outcome 5 (CO5):

- 1. Consider a picture of a white sphere floating in front of a black backdrop. The image curve separating white pixels from black pixels is sometimes called the "outline" of the sphere. Show that the outline of a sphere, viewed in a perspective camera, can be an ellipse. Why do spheres not look like ellipses to you?
- 2. Consider an infinitely long cylinder of radius r oriented with its axis along the y-axis. The cylinder has a Lambertian surface and is viewed by a camera along the positive z-axis. What will you expect to see in the image if the cylinder is illuminated by a point source at infinity located on the positive x-axis? Draw the contours of constant brightness in the projected image. Are the contours of equal brightness uniformly spaced?
- 3. A stereoscopic system is being contemplated for terrain mapping. It will consist of two CCD cameras, each having 512 x 512 pixels on a 10 cm x 10 cm square sensor. The lenses to be used have a focal length of 16 cm, with the focus fixed at infinity. For corresponding points (u1, v1) in the left image and (u2, v2) in the right image, v1 = v2 because the x-axes in the two image planes are parallel to the epipolar lines—the lines from the object to the camera. The optical axes of the two cameras are parallel. The baseline between the cameras is 1 meter.
 - a. If the nearest distance to be measured is 16 meters, what is the largest disparity that will occur (in pixels)?
 - b. What is the distance resolution at 16 meters, due to the pixel spacing?
 - c. What distance corresponds to a disparity of one pixel?

Course Outcome6:

*CO6 will be assessed through Mini Project /Assignment

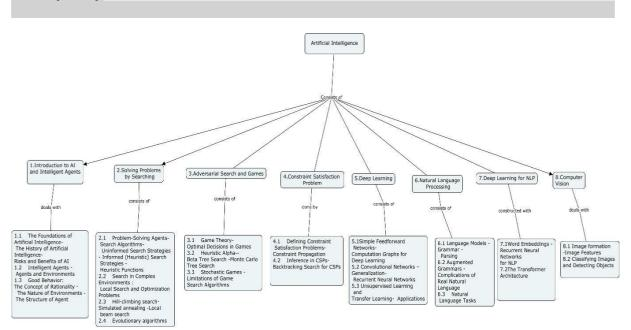
Group formation: Students are split into project groups with around 3 members in each group. A team can execute the project using appropriate AI techniques using Python,MatLab etc.

At the end of the semester, the team members have to present their project, submit their report and share their lessons learnt/best practices with other teams

Some of the Mini-project titles may include: (but not limited to)

- Face recognition
- Healthcare
- Gaming
- Finance
- Social Media
- Agriculture
- E-Commerce

Concept Map



Syllabus

Introduction to AI and Intelligent Agents: The Foundations of Artificial Intelligence- The History of Artificial Intelligence- Risks and Benefits of AI .Intelligent Agents - Agents and Environments- Good Behavior: The Concept of Rationality - The Nature of Environments - The Structure of Agent

Solving Problems by Searching: Problem-Solving Agents- Search Algorithms- Uninformed Search Strategies - Informed (Heuristic) Search Strategies - Heuristic Functions . Search in Complex Environments: Local Search and Optimization Problems- Hill-climbing search-Simulated annealing -Local beam search - Evolutionary algorithms.

Adversarial Search and Games: Game Theory- Optimal Decisions in Games - Heuristic Alpha--Beta Tree Search -Monte Carlo Tree Search- Stochastic Games -Limitations of Game Search Algorithms

Constraint Satisfaction Problem: Defining Constraint Satisfaction Problems- Constraint Propagation: Inference in CSPs- Backtracking Search for CSPs.

Deep Learning: Simple Feedforward Networks- Computation Graphs for Deep Learning-Convolutional Networks – Generalization- Recurrent Neural Networks- Unsupervised Learning and Transfer Learning- Applications

Natural Language Processing: Language Models - Grammar - Parsing - Augmented Grammars - Complications of Real Natural Language -Natural Language Tasks

Deep Learning for NLP: Word Embeddings -Recurrent Neural Networks for NLP - The Transformer Architecture

Computer Vision: Image formation-Image Features-Classifying Images and Detecting Objects

Learning Resources

- 1. "Artificial Intelligence: A Modern Approach" by S. Russell and P. Norvig, Prentice Hall, Third Edition, 2014
- 2. "ARTIFICIAL INTELLIGENCE: A Guide to Intelligent Systems", by Michael Negnevitsky, Addison-Wesley, Third Edition, 2011.
- 3. "Neural Networks: Algorithms, Applications and Programming Techniques", by Freeman and Skapura, Pearson Education Asia, 2001.
- "Fuzzy Set Theory", by J. Klir, St. Clair and Bo Yuan, Prentice Hall International, 1997.
 Fuzzy Controllers, Leonid Reznik
- 6. "LISP", by Patrick Henry Winson and B.K. Paul Horn, Third Edition, Addison-Wesley, 2000.

Course Co	ontents and Lecture Schedule		
Module	Topic	No. of	Course
No.	·	Hours	Outcome
1.	Introduction to AI and Intelligent Agents		
1.1	The Foundations of Artificial Intelligence- The History	1	CO1
	of Artificial Intelligence- Risks and Benefits of Al		
1.2	Intelligent Agents - Agents and Environments	1	
1.3	Good Behavior: The Concept of Rationality - The	1	
	Nature of Environments - The Structure of Agent		
2.	Solving Problems by Searching		
2.1	Problem-Solving Agents- Search Algorithms- Uninformed Search Strategies - Informed (Heuristic) Search Strategies - Heuristic Functions	2	
2.2	Search in Complex Environments : Local Search and Optimization Problems	1	CO2
2.3	Hill-climbing search- Simulated annealing -Local beam search	1	
2.4	Evolutionary algorithms	1	
3.	Adversarial Search and Games		
3.1	Game Theory- Optimal Decisions in Games	1	
3.2	Heuristic AlphaBeta Tree Search -Monte Carlo Tree Search		
3.3	Stochastic Games -Limitations of Game Search Algorithms	1	
4	Constraint Satisfaction Problem		
4.1	Defining Constraint Satisfaction Problems- Constraint Propagation	1	CO3
4.2	Inference in CSPs- Backtracking Search for CSPs	2	
5	Deep Learning		
5.1	Simple Feedforward Networks- Computation Graphs for Deep Learning-	1	1
5.2	Convolutional Networks – Generalization- Recurrent Neural Networks	2	CO4
5.3	Unsupervised Learning and Transfer Learning- Applications	2	
6	Natural Language Processing		
6.1	Language Models - Grammar - Parsing	1	

6.2	Augmented Grammars - Complications of Real Natural	2	
	Language		
6.3	Natural Language Tasks	1	
7.	Deep Learning for NLP		
7.1	Word Embeddings -Recurrent Neural Networks for	2	
	NLP		
7.2	The Transformer Architecture	1	
8	Computer Vision		
8.1	Image formation-Image Features	1	CO5
8.2	Classifying Images and Detecting Objects	2	
	Total Hours	36	

Course Designers:

1. Dr.S.Parasuraman s.parasuraman@monash.edu

2. Dr.C.Deisy cdcse@tce.edu3. Dr.K.V.Uma kvuit@tce.edu

18ITRH0	OPTIMIZATION TECHNIQUES FOR IT

Category	L	Т	Р	Credit
PEES	3	0	0	3

Preamble

This course focus on methods for formulating real world problems into mathematical models that can be solved with the help of various optimization techniques and algorithms. It also provides insights into various optimization algorithms and their implementation with computer aided tools.

Prerequisite

Nil

Course Outcomes

On the successful completion of the course students will be able to

CO	Course Outcome Statement	Weightage***
Number		in %
CO1	Outline the optimization process, terminologies, methods and algorithms	10
CO2	Summarize the different classes of optimization algorithms and their benefits and drawbacks	10
CO3	Formulate mathematical representation of a given optimization problem scenario with appropriate objectives and constraints	20
CO4	Apply a suitable evolutionary algorithm to solve a non-linear optimization problem	20
CO5	Solve IT related optimization problems by applying suitable methods and algorithms	20
CO6	Use suitable tools for solving optimization problems with computer	20

^{***} Weightage depends on Bloom's Level, number of contact hours,

CO Mapping with CDIO Curriculum Framework

CO	TCE	Learı	ning Domair	n Level	CDIO Curricular Components
#	Proficiency Scale	Cognitive	Affective	Psychomotor	(X.Y.Z)
CO1	TPS2	Understand	Respond	Guided Response	1.2,1.3,3.1.2
CO2	TPS2	Understand	Respond	Guided Response	1.2,1.3, 3.1.2
CO3	TPS4	Analyse	Organise	Complex Overt Responses	1.3, 2.1.1, 2.1.2, 3.1.2,3.2.3, 3.2.6, 4.5.1
CO4	TPS3	Apply	Value	Mechanism	1.3, 2.1.4, 2.1.5, 3.1.2, 3.2.3, 3.2.6, 4.5.1, 4.6.1
CO5	TPS3	Apply	Value	Mechanism	1.3, 2.1.4, 2.1.5, 3.1.2, 3.2.3, 3.2.6, 4.5.1. 4.6.1
CO6	TPS3	Apply	Value	Mechanism	1.3, 2.1.4, 2.1.5, 3.1.2, 3.2.3, 3.2.6, 4.5.1, 4.6.1

Mapping with Programme Outcomes and Programme Specific Outcomes

Ī	Cos	PO1	PO2	PO3	PO4	PO5	PO6	PO7	PO8	PO9	PO10	PO11	PO12	PSO1	PSO2	PSO3
- 1																

CO1	М	L									L		
CO2	М	L									L		
CO3	S	S	М	L	М			М	L		S	L	L
CO4	S	М	L		М			М	L		М	L	L
CO5	S	М	L		М	L		M	L	S	М	L	М
CO6	S	М	Ĺ		S		S	М	L	S	М	М	М

S- Strong; M-Medium; L-Low

Assessmen	Assessment Pattern: Cognitive Domain										
Cognitive Levels	Continuous T	s Asses: ests	sment	Mini		Terminal Examination					
	1	2	3	1	2	3					
Remember	10	10	10	-	-	-	10				
Understand	30	20	20	-	-	-	20				
Apply	60	40	40	80	80	80	40				
Analyse	•	30	30	20	20	20	30				
Evaluate	•	-	-	-	-	-					
Create	•	-	-	-	-	-					

Students may choose a real world optimization problem in any IT related domain and solve the same as part of the mini-project

Assessment Pattern: Psychomotor							
Psychomotor Skill	Miniproject /Assignment/Practical Component						
Perception	-						
Set	-						
Guided Response	80						
Mechanism	20						
Complex Overt Responses	-						
Adaptation	-						
Origination	-						

Sample Questions for Course Outcome Assessment**

Course Outcome1(CO1):

- 1. Write down the steps involved in designing optimization process.
- 2. What is meant by an objective function?
- 3. State five engineering applications of optimization.

Course Outcome2(CO2):

- 1. Differences between local search and global search techniques.
- 2. Identify the role of deterministic algorithm in problem solving approach.
- 3. List out the characteristics of stochastic programming problem

Course Outcome3(CO3):

1. A family farm plants corn, wheat and oats whose land area is 625 acres, water facility is available for 1000 acre-ft

Labor:upto 300 hours per week,

Requirements per acre	Corn	Wheat	Oats
Irrigation (acre-ft)	3.0	1.0	1.5
Labor (hrs/week)	0.8	0.2	0.3
Yield (\$)	400	200	250

Find the amount of each crop to be planted for maximum profit.

2. Solve the following IP Problem.

Max z = 5x1 + 8x2;

X1+x2<=6;

5x1+9x2 <= 45;

X1>=0,x2>=0,x1 and x2 are integers

3. Southern Oil Company produces two grades of gasoline: regular and premium. The profit contributions are \$0.30 per gallon for regular gasoline and \$0.50 per gallon for premium gasoline. Each gallon of regular gasoline contains 0.3 gallons of grade A crude oil and each gallon of premium gasoline contain 0.6 gallons of grade A crude oil. For the next production period, Southern has 18,000 gallons of grade A crude oil available. The refinery used to produce the gasoline has a production capacity of 50,000 gallons for the next production period. Southern Oil's distributors have indicated that demand for the premium gasoline for the next production period will be at most 20,000 gallons. Make use of the appropriate technique for solving the given problem in maximizing the total profit contribution. Assume the suitable set of initial inferences

Course Outcome 4 (CO4):

- 1. Discuss on the terms chromosome, fitness function, crossover and mutation and selection operator as used in genetic algorithm with suitable scenario
- 2. Explain the working methodology of ant colony optimization with an example.
- 3. Consider a function, f(x)=x(x-8). Use PSO with randomly initialized in the range(-10,10). Calculate the minimum value of f(x) upto three iterations

Course Outcome 5 (CO5):

- 1. What is meant by Integer programming
- 2. A cargo load is to be prepared from five types of articles. The weight wi, volume vi, and monetary value ci of different articles are given below.

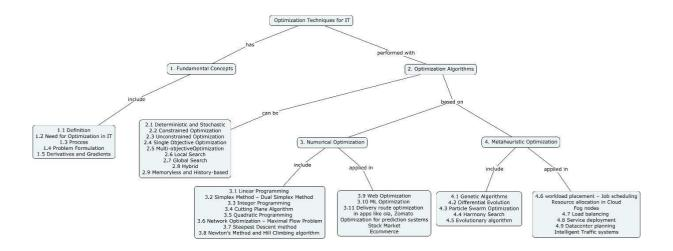
Article type	w_i	v_i	c_i	
1	4	9	5	
2	8	7	6	
3	2	4	3	
4	5	3	2	
5	3	8	8	

Find the number of articles xi selected from the ith type (i = 1, 2, 3, 4, 5), so that the total monetary value of the cargo load is a maximum. The total weight and volume of the cargo cannot exceed the limits of 2000 and 2500 units, respectively.

Course Outcome6(CO6):

- 1. Use Matlab/Maple to solve the crops plant problem
- 2. Prepare a report about the role of SEO in digital marketing
- 3. A toy manufacturing organization manufactures two types of toys A and B. Both the toys are sold at Rs.25 and Rs.20 respectively. There are 2000 resource units available every day from which the toy A requires 20 units while toy B requires 12 units. Both of these toys require a production time of 5 minutes. Total working hours are 9 hours a day. What should be the manufacturing quantity for each of the pipes to maximize the profits? Make use of R tool to solve the given problem.

Concept Map



Syllabus

Fundamentals of Optimization – Optimization – Definition – Need for Optimization in IT – Optimization Process – Problem Formulation – Derivatives and Gradients

Optimization algorithms – Deterministic and Stochastic algorithms – Constrained and Unconstrained Optimization algorithms – Single and Multi-objective Optimization – Local search and global search algorithms – Hybrid Algorithms – Memoryless and History based algorithms

Numerical Methods of Optimization – Linear Programming – Simplex Method – Dual Simplex Method - Integer Programming – Cutting Plane Algorithm - Quadratic Programming – Network Optimization – Maximal Flow Problem

Derivative based Optimization: Steepest Descent method – Newton's Method and Hill Climbing algorithm – Case Study: Web Optimization – ML Optimization – Delivery route optimization in apps like ola, Zomato – Optimization for prediction systems – Stock Market - Ecommerce

Metaheuristic Optimization Algorithms – Characteristics – Genetic Algorithms – Differential Evolution – Particle Swarm Optimization – Harmony Search – Evolutionary algorithms: Ant Colony – Bee Colony – Firefly – Cuckoo search – Case study: Application of metaheuristic optimization in workload placement – Job scheduling – Resource allocation in Cloud- Fog nodes –Load balancing – Service deployment – Datacenter planning – Intelligent Traffic systems

Learning Resources

- 1. Rao, Singiresu S. *Engineering optimization: theory and practice*. John Wiley & Sons, 4th Edition 2019.
- 2. Kochenderfer, M.J. and Wheeler, T.A., 2019. Algorithms for optimization. MIT Press.
- 3. Koziel, Slawomir, and Xin-She Yang, eds. *Computational optimization, methods and algorithms*. Vol. 356. Springer, 2011.
- 4. Sivanandam, S. N., and S. N. Deepa. *Principles of soft computing*, John Wiley & Sons, 2007.
- 5. NPTEL course on Optimization https://nptel.ac.in/courses/111/105/111105039/
- 6. Coursera course on Optimization Algorithms https://www.coursera.org/learn/operations-research-algorithms#about
- 7. OR Concepts http://people.brunel.ac.uk/~mastjjb/jeb/or/basicor.html
- 8. Genetic Algorithms https://towardsdatascience.com/introduction-to-genetic-algorithms-including-example-code-e396e98d8bf3

9. ML Optimization - https://serokell.io/blog/ml-optimization

Course C	Contents and Lecture Schedule		
Module	Topic	No. of	Course
No.		Hours	Outcome
1.	Fundamentals of Optimization		
1.1	Optimization – Definition – Need for Optimization in IT	1	CO1
1.2	Optimization Process	1	CO1
1.3	Optimization Problem Formulation	1	CO1
1.4	Derivatives and Gradients	1	CO1
2.	Optimization Algorithms		
2.1	Deterministic and Stochastic algorithms	1	CO2
2.2	Constrained Optimization	1	CO2
2.3	Unconstrained Optimization	1	CO2
2.4	Single objective Optimization	1	CO2
2.5	Multi-objective Optimization	1	CO2
2.6	Local search algorithms	1	CO2
2.7	Global search algorithms		CO2
2.8	Hybrid Algorithms	1	CO2
2.9	Memoryless and History based algorithms		CO2
3.	Numerical Methods of Optimization		CO2
3.1	Linear Programming	1	CO3,5,6
3.2	Simplex Method	1	CO3,5,6
3.3	Dual Simplex Method	1	CO3,5,6
3.4	Integer Programming	1	CO3,5,6
3.5	Cutting Plane Algorithm	1	CO3,5,6
3.6	Quadratic Programming	1	CO3,5,6
3.7	Network Optimization – Maximal Flow Problem	1	CO3,5,6
3.8	Steepest Descent method	1	CO3,5,6
3.9	Newton's Method and Hill Climbing algorithm	1	CO3,5,6
3.10	Case study : Web Optimization	1	CO3,5,6
3.11	ML Optimization	1	CO3,5,6
3.12	Optimization in Stock Market, Ecommerce, Prediction	1	CO3,5,6
	systems, Delivery routed		
4.	Metaheuristic Optimization		
4.1	Meheuristic algorithms – Characteristics and overview	1	CO4,5,6
4.2	Genetic Algorithms	3	CO4,5,6
4.3	Differential Evolution	1	CO4,5,6
4.4	Particle Swarm Optimization	1	CO4,5,6
4.5	Harmony Search	1	CO4,5,6
4.6	Evolutionary algorithms	3	CO4,5,6
4.7	Case study: Application of metaheuristic optimization	1	CO4,5,6
	in workload placement – Job scheduling – Resource		
	allocation in Cloud- Fog nodes		
4.8	Load balancing – Service deployment – Datacenter	2	CO4,5,6
	planning – Intelligent Traffic systems		
	Total Hours	3	36

Course Designers:

S.Padmavathi spmcse@tce.edu
 S.Thiruchadai Pandeeswari eshwarimsp@tce.edu

18IT1A0	VISUAL ANALYTICS	Category	L	Т	Р	Credit
		PEES	1	0	0	1

Preamble

Visual Analytics represents the advanced standard approach which aims in the development of decision support system for knowing complex and large scale data. This course represents the process, concepts, methods with the motto of algorithmic development concerning with data analysis and visualization.

Prerequisite

None

Course Outcomes

On the successful completion of the course students will be able to

CO Number	Course Outcome Statement	Weightage in %
CO1	Illustrate the view of complex data for developing Decision support models to handle Big data	15
CO2	Demonstrate the graphical perspective of time series, statistical graphics with multivariate data analysis	30
CO3	Adapt the suitable form of visualization method for the given data	35
CO4	Solve a real world problem by adapting visualization design standards to enhance interactivity and its functionality	20

CO Mapping with CDIO Curriculum Framework

OO 111	apping with	ODIO Curric	CWOIK						
CO	TCE	Lea	arning Doma	ain Level	CDIO Curricular Components				
#	Proficiency	Cognitive	Affective	Psychomotor	(X.Y.Z)				
	Scale								
CO1	TPS3	Apply	Value	Mechanism	1.2, 2.1.1, 2.1.2, 2.4.5, 2.4.6,				
					2.5.1, 3.1.1				
CO2	TPS3	Apply	Value	Mechanism	1.3, 2.1.2, 2.1.3, 2.1.4, 2.1.5,				
					2.3.1, 2.4.5, 2.4.6, 2.4.7,				
					2.5.1, 3.1.2, 3.2.1, 4.4.1,				
					4.5.3, 4.5.5				
CO3	TPS3	Apply	Value	Mechanism	1.3, 2.1.5, 2.3.1, 2.4.5, 2.4.6,				
					3.2.2, 4.5.3, 4.5.5				
CO4	TPS4	Analyze	Organize	Complex	1.3, 2.1, 2.3.1, 2.4.6, 2.4.7,				
		-		Overt	3.1.1, 3.1.2, 3.2.2, 3.2.6,4.1.1,				
				Responses	4.4.1, 4.4.2, 4.4.3, 4.5.3, 4.5.4,				
				-	4.5.5, 4.5.6				

Mapping with Programme Outcomes and Programme Specific Outcomes

COs	PO1	PO2	PO3	PO4	PO5	PO6	PO7	PO8	PO9	PO10	PO11	PO12	PSO1	PSO2	PSO3
CO1	S	М	L		S			М				L	М	М	L
CO2	S	M	L		S			M				L	М	М	L
CO3	S	М	L		S	М		S	M	М		М	М	S	L
CO4	S	S	М	L	S	М	М	S	S	S		S	М	S	М

S- Strong; M-Medium; L-Low

Assessment Pattern: Cognitive Domain

Cognitive Levels	Continuous Assessment Tests	Terminal Examination
Remember	0	10
Understand	20	30
Apply	50	60
Analyze	30	0
Evaluate	0	0
Create	0	0

CO4 will be assessed only through Mini Project.

Assessment Pattern: Psychomo	tor
Psychomotor Skill	Mini project/Assignment/Practical Component
Perception	-
Set	10
Guided Response	30
Mechanism	50
Complex Overt Responses	10
Adaptation	-
Origination	-

Sample Questions for Course Outcome Assessment Course Outcome 1 (CO1):

- 1. Compare the difference between Traditional BI Tools and Tableau.
- 2. List the Tableau Products and version with features.
- 3. Name the data types in Tableau.

Course Outcome 2 (CO2):

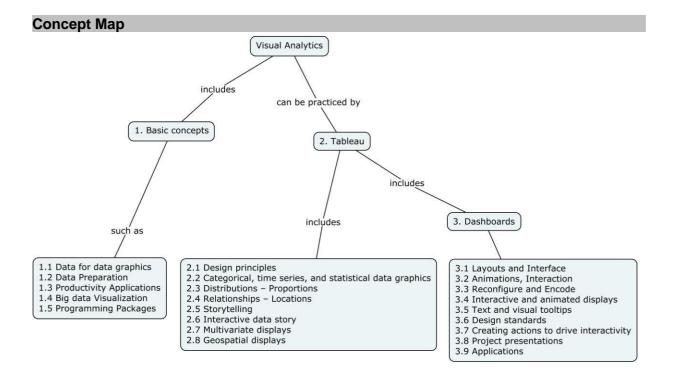
- 1. Design a view in a map such that if user selects any state, the cities under that state have to show profit and sales.
- 2. You are given with the survey data collected from COVID-19 vaccinated people of Tamilnadu. Infer the details by constructing tree map and heat map. Identify the suitable techniques to clean the data if any outliers present in the maps.
- 3. Construct a shared axis, combined axis and dual axis chart for the IPL 2020 data. URL: https://www.kaggle.com/aritrachakraborti/ipl-2020-ball-by-ball-data

Course Outcome 3 (CO3):

- 1. Name the components of a Dashboard.
- 2. Demonstrate the difference of Tableau Reader and Tableau online using a real time data.
- 3. You are given with the student database of our college. Demonstrate the different types of function and filters that can be used in Tableau.

Course Outcome 4 (CO4):

• CO4 is evaluated through mini project



Syllabus

Introduction to data visualization- Data for data graphics — Types — Preparation — exploration and selection — Productivity applications — Visualization software — Visualizing Big Data in 3D - Business Intelligence Tools — Programming packages — criteria selection

Tableau - Introduction - Design principles- Categorical, time series, and statistical data graphics- distributions - Proportions - Relationships - Locations - Storytelling- Interactive data story - Multivariate displays- Geospatial displays

Dashboards- Layouts - Interface - Animations - Interaction - Reconfigure and Encode - Filters - Interactive and animated displays - Text and visual tooltips - Design standards - Creating actions to drive interactivity- Advanced visual functionality - formatting, colors etc, - Project presentations and class wrap up - Applications

Learning Resources

- 1. C. O. Wilke, Fundamentals of data visualization: a primer on making informative and compelling figures. O'Reilly Media. 2019
- 2. K. Sosulski, *Data visualization made simple: insights into becoming visual.* Routledge, 2018.
- 3. C.N. Knaflic, Storytelling with data: A data visualization guide for business professionals. John Wiley & Sons, 2015.
- 4. Matthew Ward, Georges Grinstein, and Daniel Keim. *Interactive Data Visualization: Foundations, Techniques, and Applications*, AK Peters, 2010.
- 5. Alexandru C. Telea, Data Visualization: Principles and Practice, AK Peters, 2008.
- 6. Tableau Software (Pat Hanrahan, Chris Stolte, Jock Mackinlay), *Visual Analysis for Everyone: Understanding Data Exploration and Visualization*, 2007. PDF Online.
- 7. Edward Tuffle, *The visual display of Quantitative information*, Graphic Press, 2nd edition, 2001

Course Contents and Lecture Schedule

Module No	Topic	No. of Lecture Hours	Course Outcome
1	Introduction to data visualization		
1.1	Data for data graphics – Types	1	
1.2	Preparation, Exploration and selection		
1.3	Productivity applications, Visualization software	1	CO1
1.4	Visualizing Big Data in 3D - Business Intelligence Tools		001
1.5	Programming packages – criteria selection	1	
2	Tableau		
2.1	Introduction - Design principles	1	
2.2	Categorical, time series, and statistical data graphics	1	
2.3	Distributions – Proportions	4	
2.4	Relationships – Locations	1	CO2
2.5	Storytelling	1	
2.6	Interactive data story	l	
2.7	Multivariate displays	1	
2.8	Geospatial displays	1	
3	Dashboards		
3.1	Layouts and Interface	1	
3.2	Animations, Interaction	ı	
3.3	Reconfigure and Encode - Filters	4	
3.4	Interactive and animated displays	1	
3.5	Text and visual tooltips	1	CO3,
3.6	Design standards	l	CO4
3.7	Creating actions to drive interactivity	1	
3.8	Project presentations and class wrap	,	
	up	1	
3.9	Applications	44	
	Total Hours	14	

Course Designers:

- 1. Mrs. Sruthi Subramanian srusubra@in.ibm.com
- 2. Dr. A. Sheik Abdullah asait@tce.edu
- 3. Mr. E. Ramanujam erit@tce.edu

18IT1B0	VIRTUALIZATION MANAGEMENT	Category	L	Т	Р	Credit
1011120		PEES	1	0	0	1

Preamble

This course covers the basic mechanisms and techniques involved in managing the virtual machine with effective resources along with data protection and authentication methods functionality of today's typical computing system underlying physical hardware to simplify resource administration, enhance data analyses, and streamline the operations.

Prerequisite

NIL

Course Outcomes

On the successful completion of the course students will be able to

CO Number	Course Outcome Statement	Weightage in %
CO1	Illustrate the metrics of performance management techniques in Virtual Environment.	20
CO2	Experiment with the features of Networking and Storage in Enterprise Virtualized Environments.	20
CO3	Utilize the Data protection and Environment protection techniques in Virtual Environment.	10
CO4	Apply appropriate tools to deploy and manage application in a virtual environment for an application.	50

CO M	apping with C	CDIO Curricul	lum Framev	work	
СО	TCE	Lea	rning Domai	n Level	CDIO Curricular Components
#	Proficiency Scale	Cognitive	Affective	Psychomotor	(X.Y.Z)
CO1	TPS3	Understand	Respond	Guided Response	1.3, 2.1.1, 2.1.2, 2.4.5, 2.4.6,2.5, 3.1.1, 3.2.2, 3.2.3, 3.2.6, 4.1.1, 4.3.1, 4.4.2, 4.5.1, 4.5.3, 4.5.5
CO2	TPS4	Apply	Value	Mechanism	1.3, 2.1.1, 2.1.2, 2.1.4, 2.1.5, 2.3.1, 2.4.4, 2.4.6, 3.1.1, 3.2.2, 3.2.3, 3.2.6, 4.1.1, 4.3.1, 4.4.2, 4.5.1, 4.5.3, 4.5.5
СОЗ	TPS3	Apply	Value	Mechanism	1.3, 2.1.1, 2.1.2, 2.4.5, 2.4.6,2.5, 3.1.1, 3.2.2, 3.2.3, 3.2.6, 4.1.1, 4.3.1, 4.4.2, 4.5.1, 4.5.2, 4.5.3, 4.5.5
CO4	TPS3	Apply	Value	Mechanism	1.3, 2.1.1, 2.1.2, 2.4.5, 2.4.6, 2.5, 3.1.1, 3.2.2, 3.2.3, 3.2.6, 4.1.1, 4.3.1, 4.4.2, 4.5.1, 4.5.2, 4.5.3, 4.5.5

	Mapping with Programme Outcomes and Programme Specific Outcomes														
Cos	PO1	PO2	PO3	PO4	PO5	PO6	PO7	PO8	PO9	PO10	PO11	PO12	PSO1	PSO2	PSO3
CO1	М	L											L		
CO2	S	М	L									L	М		
CO3	S	М	L		М	М	М	L	М	М	L	М	М	М	М
CO4	S	М	L		S			М	М	М	М	М	М	М	M

S- Strong; M-Medium; L-Low

AssessmentPat	AssessmentPattern: Cognitive Domain									
Cognitive Levels	Continuous Assessment Tests	Assignment	Terminal Examination							
Remember	20	-	20							
Understand	20	40	20							
Apply	60	40	60							
Analyse		20								
Evaluate		-								
Create		-								

Attainment of CO2 is assessed through Practical Assignments.

Assessment Pattern: Psychomotor	
Psychomotor Skill	Miniproject/Assignment/Practical Component
Perception	-
Set	10
Guided Response	20
Mechanism	40
Complex Overt Responses	30
Adaptation	-

Sample Questions for Course Outcome Assessment

Course Outcome 1 (CO1):

Origination

- 1. Describe the need of Virtualization and limitation.
- 2. Experiment with difference virtual machine performance metrics
- 3. Compute the Performance Bottleneck for a virtual machine.

Course Outcome 2 (CO2):

- 1. Adapt the Provision and monitoring management of Datacenter.
- 2. Demonstrate the Software Management Interface.
- 3. Adapt the techniques used for Storage area and IP networks taken in the VM.

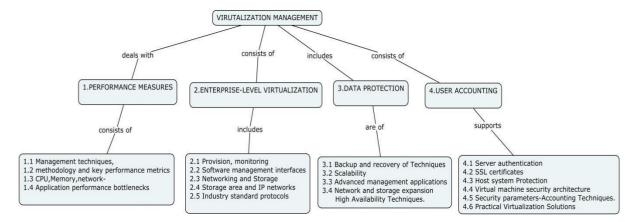
Course Outcome 3 (CO3):

- 1. Adapt the Server Authentication Techniques used in the VM for a application.
- 2. Experiment with VM Security Architecture.
- 3. Illustrate the different Accounting Techniques adopted in VM user allocation.

Course Outcome 4 (CO4):

- 1. Utilize the appropriate tools to identify the features of VM.
- 2. Make use of appropriate tools to perform simple Image Building process in VM.
- 3. Interview the possible ways to perform different VM performance metrics.

Concept Map



Syllabus

Performance Measures

Management techniques, methodology and key performance metrics- CPU, Memory, network-Application performance bottlenecks in a virtualized environment

Enterprise-Level Virtualization

Provision, monitoring and management of a virtual datacenter - Software management interfaces-Networking and Storage in Enterprise Virtualized Environments - Storage area and IP networks - Industry standard protocols.

Data Protection

Backup and recovery of Techniques; Scalability - Advanced management applications: Clustering, distributed network switches for clustering-Network and storage expansion; High Availability Techniques.

User Accounting

Server authentication- SSL certificates - Host system Protection - Virtual machine security architecture-Security parameters-Accounting Techniques.

Practical Virtualization Solutions:Amazon:AWS-VM Creation, Accessing & Working, :AWS-S3 Storage Creation and Accessing,ISO to Image Creation-Comparison of Virtualization Technologies: Guest OS/ Host OS Hypervisor Emulation Kernel Virtual machine, Enterprise Solutions: VMWareESXi, Microsoft Hyper-V, Virtual Box and VMWare Workstation-Image building - Image conversion - Image resizing.

Learning Resources

- 1. Gerardus Blokdyk, "Virtualization Management A Complete Guide",5Startooks Publisher" 2020.
- 2. Gerardus Blokdyk, "Heterogeneous Virtualization Management", Create Space Publisher" 2018.
- 3. Kenneth Hess, Amy Newman, "Practical Virtualization Solutions: Virtualization from the Trenches", Prentice Hall, 2010
- 4. Kai Hwang, Geoffrey C Fox, Jack G Dongarra, "Distributed and Cloud Computing, From Parallel Processing to the Internet of Things", Morgan Kaufmann Publishers, 2012.
- 5. David Marshall, Wade A. Reynolds, "Advanced Server Virtualization: VMware and Microsoft Platform in the Virtual Data Center", Auerbach Publications, 2006.
- 6. Chris Wolf, Erick M. Halter, "Virtualization: From the Desktop to the Enterprise", A Press 2005.
- 7. William von Hagen, "Professional Xen Virtualization", Wrox Publications, January, 2008.
- 8. Kumar Reddy, Victor Moreno, "Network virtualization", Cisco Press, July, 2006.
- 9. Danielle Ruest, Nelson Ruest, "Virtualization: A Beginner"s Guide", McGraw-Hill Osborne Media, 2009.

Course Contents and Lecture Schedule

Module .No	Topics	No. of Lectures	Course Outcome
1	PERFORMANCE MEASURES	200141.00	CO1
1.1	Management techniques	1	-
1.2	methodology and key performance metrics	1	
1.3	CPU, memory, network		=
1.4	application performance bottlenecks in a virtualized environment	1	
2	ENTERPRISE-LEVEL VIRTUALIZATION		
2.1	Provision, monitoring and management of a virtual datacenter	1	CO2
2.2	Software management interfaces		
2.3	Networking and Storage in Enterprise Virtualized Environments	1	
2.4	Storage area and IP networks	1	
2.5	Industry standard protocols.	ı	
3	DATA PROTECTION		CO3
3.1	Backup and recovery Techniques	1	
3.2	Scalability		
3.3	Advanced management applications: clustering, distributed network switches for clustering	1	
3.4	Network and storage expansion		
3.5	High Availability Techniques	1	
4	USER ACCOUNTING		
4.1	Server authentication	1	CO4
4.2	SSL certificates		
4.3	Protecting the host system	1	
4.4	Virtual machine security architecture	•	
4.5	Security parameters	1	
4.6	Accounting Techniques.	•	
5	PRACTICAL VIRTUALIZATION SOLUTIONS		
5.1	AWS-VM Creation, Accessing & Working	1	CO5
5.2	AWS-S3 Storage Creation and Accessing		
5.3	ISO to Image Creation	1	
5.4	Comparison of Virtualization Technologies: Guest OS/ Host OS Hypervisor Emulation Kernel Virtual machine,	1	
5.6	Enterprise Solutions: VMWareESXi, Microsoft Hyper-V, Virtual Box and VMWare Workstation-Image building - Image conversion - Image resizing.	1	
Total Led	cture Hours	14	

Course Designers:

1. Mahendran E mahendran.e@gmail.com

Industry : CDAC, Chennai

Area of expertise: Grid and Cloud computing (9 years of

experience)

2. Dr.S.Padmavathi spmcse@tce.edu

3. Indira K kiit@tce.edu

Course Designer's Profile:

Mr. Mahendran E working as a senior Engineer at CDAC Chennai. As a computer engineer, he spent over 9 years in Grid and Cloud computing. He played a vital role towards the Design and Development of Meghdoot, a Free and Open Source Cloud Product. He started his research career at Madras Institute of Technology, Anna University and shifted to CDAC, Chennai. His contributions include deployment of cloud in Tamil Nadu State Government Data Center, IDRBT and Private Organizations. Contributed R&D publications towards international conferences which includes a wide area of grid computing, virtualization and cloud computing.

18IT1C0	API Development and Deployment	Category	L	Т	Р	Credit
		PEES	1	0	0	1

Preamble

This course provides enables the learners to create, build and deploy web applications and APIs using back-end web scripting technologies like NodeJS, ExpressJS and NoSQL data models.

Prerequisite

Essentials of Information Technology

Course Outcomes

On the successful completion of the course students will be able to

CO Number	Course Outcome Statement	Weightage in %
CO1	Draw architecture design diagram for three tier Web Applications	15%
CO2	Use ExpressJS for building Web Applications	15%
CO3	Develop APIs using NodeJs, ExpressJS and MongoDB or PostgreSQL using suitable data formatting	50%
CO4	Use Webpack for packaging files for deployment	10%
CO5	Use Vue.JS components for designing user interface (UI)	15%

CO Mapping with CDIO Curriculum Framework

CO IVI	apping with	CDIO Cuillo	CWOIK		
CO	TCE	L	earning Don	nain Level	CDIO Curricular
#	Proficiency	Cognitive	Affective	Psychomotor	Components
	Scale				(X.Y.Z)
CO1	TPS3	Apply	Value	Mechanism	1.3, 3.2, 4.4.1 – 4.4.3
CO2	TPS3	Apply Value		Mechanism	1.3, 3.2, 4.4.1 – 4.4.3
CO3	TPS4	Analyze	Organize	Complex Overt	1.3, 3.2, 4.1.1, 4.2.1, 4.3.1,
				Responses	4.3.2, 4.4.1 – 4.4.3, 4.5.1,
					4.5.3, 4.5.5
CO4	TPS3	Apply	Value	Mechanism	1.3, 3.2, 4.4.1 – 4.4.3
CO5	TPS3	Apply	Value	Mechanism	1.3, 3.2, 4.4.1 – 4.4.3

Mapping with Programme Outcomes and Programme Specific Outcomes	utcomes
---	---------

COs	PO	PO	PO	PO	РО	PO	PSO	PSO	PSO						
	1	2	3	4	5	6	7	8	9	10	11	12	1	2	3
CO1	S	М	L		S							S	М	М	L
CO2	S	М	L		S							S	M	М	L
CO3	S	S	M	L	S			S	S	S	S	S	S	S	S
CO4	S	М	L		S							S	M	М	L
CO5	S	М	L		S							S	M	М	L

S- Strong; M-Medium; L-Low

Cognitive Levels	Mini Project	Terminal Laboratory Examination
Remember	-	-
Understand	40	40
Apply	40	40
Analyze	20	20
Evaluate	-	-
Create	-	-

Mini-Project Implementation

Team of 3 Students (UI, server side, database)

Problem selection in domains like Agriculture, Transport, Healthcare, Education, etc Project is evaluated on

-	Architectural Design	(10%)
-	Application Development with APIs	(30%)
-	Packaging and Deployment	(5%)
-	Documentation	(5%)
-	Presentation	(10%)

Assessment Pattern: Psychomotor					
Psychomotor Skill	Mini-project/Assignment/Practical Component				
Perception	-				
Set	-				
Guided Response	-				
Mechanism	30				
Complex Overt Responses	70				
Adaptation	-				
Origination	-				

Sample Questions for Course Outcome Assessment**

Course Outcome 1 (CO1):

- 1. Draw Application Architecture Diagram for the given problem
- 2. Draw Class Diagram for the identified entities for the given problem
- 3. Draw ER Diagram for the data flow between the entities for the given problem

Course Outcome 2 (CO2):

- 1. Explain the features of ExpressJS
- 2. Explain the Requests Responses mechanism of ExpressJS
- 3. Use ExpressJS for developing Web Applications

Course Outcome 3 (CO3):

- 1. Write suitable endpoints for APIs for the given problem
- 2. Identify security requirements for the given problem
- 3. Develop Web Application with suitable APIs and scripting languages

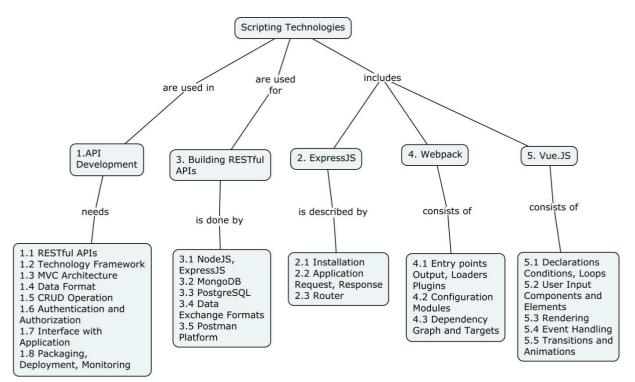
Course Outcome 4 (CO4):

- 1. Explain the purpose of Webpack
- 2. Use webpack for packaging files
- 3. Perform deployment and application testing

Course Outcome 5 (CO5):

- 1. Differentiate AngularJS, ReactJS and VueJS
- 2. Design simple UI using VueJS components and controls
- 3. Design simple animations using VueJS components and controls

Concept Map



Syllabus

API RESTful APIs – Technology Framework – MVC Architecture - Data Format – CRUD Operation – Authentication and Authorization - Interface with Application – Packaging - Deployment - Monitoring

ExpressJS Installation - Application Request, Response - Router

Build RESTful API NodeJS - ExpressJS - MongoDB - PostgreSQL - Data Exchange Formats, Postman platform

Webpack Entry points - Output - Loaders - Plugins - Configuration - Modules - Dependency Graph and Targets

VueJS – Declarations – Conditions – Loops - User Input Components and Elements – Rendering - Event Handling - Transitions - Animations

Learning Resources

- 1. Greg Lim, Beginning Node.js, Express & MongoDB Development Kindle Edition, 2019
- 2. Brian Cooksey, "An Introduction to APIs", Zapier, Inc. 2016
- 3. https://webpack.js.org/concepts/
- 4. https://vuejs.org/v2/guide/
- 5. http://expressjs.com/

Course Contents and Lecture Schedule

Module No	Topic	No. of Lecture Hours	Course Outcomes
1.	API		
1.1	RESTful APIs		1
1.2	Technology Framework	1	
1.3	MVC Architecture	1	
1.4	Data Format		CO1
1.5	CRUD Operation		1
1.6	Authentication and Authorization		
1.7	Interface with Application	1	
1.8	Packaging, Deployment and Monitoring		
2.	ExpressJS		
2.1	Installation	2	CO2
2.2	Application Request, Response		CO2
2.3	Router		
3	Building RESTful APIs		
3.1	NodeJS, ExpressJS	1	1
3.2	MongoDB	1	000
3.3	PostgreSQL	1	CO3
3.4	Data Exchange Formats	1	1
3.5	Postman Platform	2	1
4	Webpack		
4.1	Entry points, Output, Loaders, Plugins	2	CO4
4.2	Configuration, Modules		CO4
4.3	Dependency graph and Targets		
5	VueJS		
5.1	Declarations, conditions, loops		
5.2	User input Components and Elements	CO5	
5.3	Rendering		CO5
5.4	Event Handling	1	1
5.5	Transitions and Animations	1	
	Total Lecture Hours	14	

Course Designers:

1. P.Arunkumar
2. P.Karthikeyan
3. A.M.Abirami

XPJV68@zebra.com
karthikit@tce.edu
abiramiam@tce.edu

Profile:

Mr. P.Arunkumar, Technical Lead, Zebra Technologies, Bengaluru

18IT1D0	STREAM ANALYTICS	Category	L	Т	Р	Credit
10111100		Category L T P Cred PEES 1 0 0 1	1			

Preamble

This course covers the analysis of huge pools of current and "in-motion" data through the use of continuous queries, event streams.

Prerequisite

Basic Programming

Course Outcomes

On the successful completion of the course students will be able to

CO Number	Course Outcome Statement	Weightage in %
CO1	Apply Stream data model for a real-world application with the knowledge of Stream and Event Processing	20
CO2	Perform Clustering of Data Streams using Decision Trees Classification Method with Pipelines and Activities.	25
CO3	Apply query language elements and windowing for Stream Analytics	25
CO4	Experiment Stream Processing for the application chosen in different Cloud platforms.	30

CO Mapping with CDIO Curriculum Framework

CO	TCE	L	earning Don	CDIO Curricular	
#	Proficiency	Cognitive	Affective	Psychomotor	Components
	Scale			-	(X.Y.Z)
CO1	TPS3	Apply	Value	Mechanism	1.2, 3.2, 4.4.1 – 4.4.3
CO2	TPS3	Apply	Value	Mechanism	1.2, 3.2, 4.4.1 – 4.4.3
CO3	TPS3	Apply	Value	Mechanism	1.2, 3.2, 4.1.1, 4.2.1, 4.3.1, 4.3.2, 4.4.1 – 4.4.3, 4.5.1, 4.5.3, 4.5.5
CO4	TPS4	Analyse	Organise	Complex Overt Responses	1.2, 3.2, 4.4.1 – 4.4.3

Ма	pping	with	Pro	gram	me	Outco	omes	and	Pr	ograr	nme	Spe	cific	Outco	mes
COs	PO	РО	PO	PO	PO	РО	PO	PO	PO	PO	PO	PO	PSO	PSO	PSO
	1	2	3	4	5	6	7	8	9	10	11	12	1	2	3
CO1	S	M	L		М							М	M	L	L
CO2	S	M	L		М							М	M	L	L
CO3	S	M	L		М							М	M	L	L
CO4	S	S	М	L	S			М	М	М		М	S	M	М

S- Strong; M-Medium; L-Low

Cognitive Levels	Mini Project	Terminal Examination
Remember	-	-
Understand	40	40
Apply	40	40
Analyze	20	20
Evaluate	-	-
Create	-	-

Assessment Pattern: Psychomotor							
Psychomotor Skill	Mini-project/Assignment/Practical Component						
Perception	-						
Set	-						
Guided Response	-						
Mechanism	30						
Complex Overt Responses	70						
Adaptation	-						
Origination	-						

Sample	Questions	for	Course	Outcome	Assessment**

Course Outcome 1 (CO1):

- 1. Describe the essentials of Stream Processing
- 2. Explain the Challenges of statics data and stream data.
- 3. Describe the model of Pub/Sub in Web application in the event processing.
- 4. Illustrate the techniques and protocols for Event Correlation.
- 5. Build the Sliding Window techniques in the stream data model.
- 6. Demonstrate a use case for detecting outliers and Histograms analysis.

Course Outcome 2 (CO2):

- 1. Use Decision Tree model for interpreting the stream data for a chosen application.
- 2. Demonstrate any one of the Classification methods with an example.
- 3. Illustrate how pipeline activates are useful for stream data analysis.

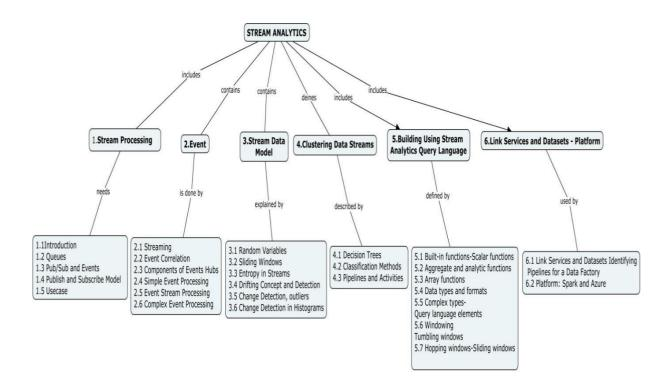
Course Outcome 3 (CO3):

- 1. Demonstrate Scalar function for a chosen stream dataset.
- 2. Illustrate the different levels of data types ad formats in stream Analytics query language with example scenarios.
- 3. Summarize the points about Sliding Window techniques in the Stream data.

Course Outcome 4(CO4):

- 1. Apply the techniques of Pipelines for a Data Factory in the stream data model.
- 2. Demonstrate the steps to generate stream data application analysis in Spark Platform.
- 3. Illustrate a simple application deployment by using Azure platform for stream analytics.

Concept Map



Syllabus

Stream Processing Introduction– Queues, Pub/Sub and Events – Publish and Subscribe Model – Use case of the Publish/Subscribe Model.

Event Streaming – Event Correlation-Components of Events Hubs-Simple Event Processing-Event Stream Processing-Complex Event Processing.

Stream Data Model - Random Variables - Sliding Windows- Entropy in Streams - Drifting Concept and Detection, Change Detection, outliers - Change Detection in Histograms.

Clustering Data Streams-Decision Trees - Classification Methods-Pipelines and Activities

Building Using Stream Analytics Query Language-Built-in functions-Scalar functions

Aggregate and analytic functions-Array functions-Data types and formats-Complex types

Query language elements-Windowing-Tumbling windows-Hopping windows-Sliding windows

Link Services and Datasets Identifying Pipelines for a Data Factory - Platform: Spark and

Azure

Learning Resources

- 1. https://nptel.ac.in/noc/courses/noc19/SEM1/noc19-cs33/
- 2. "Stream Analytics with Microsoft Azure" by Anindita Basak, Krishna Venkataraman, Ryan Murphy, Manpreet Singh, Packt Publishing,2017
- 3. https://www.coursera.org/learn/big-data-integration-processing
- 4. https://d20vrrgs8k4bvw.cloudfront.net/documents/enUS/Data+Streaming+Nanodegre e+Program+Syllabus.pdf
- 5. https://www.udacity.com/course/data-streaming-nanodegree--nd029
- 6. https://www.udemy.com/course/apache-spark-streaming-in-scala/

Modul e No	Topic	No. of Lecture Hours	Course Outcome s
1.	Stream Processing		
1.1	Introduction		
1.2	Queues	1	
1.3	Pub/Sub and Events		
1.4	Publish and Subscribe Model	1	
1.5	Use case of the Publish/Subscribe Model	'	
2.	Event		
2.1	Streaming		
2.2	Event Correlation	2	
2.3	Components of Events Hubs		CO1
2.4	Simple Event Processing		
2.5	Event Stream Processing	_ 2	
2.6	Complex Event Processing.		
3.	Stream Data Model		
3.1	Random Variables		
3.2	Entropy in Streams	1	
3.3	Drifting Concept and Detection		
3.4	Change Detection, outliers	1	
3.5	Change Detection in Histograms		
4.	Clustering Data Streams		
4.1	Decision Trees		000
4.2	Classification Methods	2	CO2
4.3	Pipelines and Activities		
5.	Building Using Stream Analytics Query Language		
5.1	Built-in functions-Scalar functions		
5.2	Aggregate and analytic functions	1	
5.3	Array functions		
5.4	Data types and formats		CO3
5.5	Complex types	1	003
	Query language elements		
5.6	Windowing-Tumbling windows-		
5.7	Hopping windows-Sliding windows	1	
6.	Link Services and Datasets - Platform:		
6.1	Identifying Pipelines for a Data Factory	1	CO4
6.2	Platform: Spark and Azure Cloud		CO4
	Total Lecture Hours	14	

- Course Designers:
 1. Mr.Sundhar Alagumalai
 - 2. Dr.K.V Uma
 - 3. Dr.K.Indira

sundharazure@gmail.com

kvuit@tce.edu kiit@tce.edu

Profile:

Mr.Sundhar Alagumalai, (2009 batch-Alumni)

BigData Developer At Blue Cross and Blue shield of Illinois, New Mexico, Texas.

Technical Role:

Big data Engineer/Lead with around 12years IT experience & Microsoft Certified: Azure Solutions Architect Expert, Strong knowledge with 5+ years of experience in Analytics space using Bigdata/Cloud technologies Apache Spark, Hadoop, Cloud Computing.

18IT1E0 FLUTTER TECHNOLOGIES

Categor	ı	т	D	Credi
у	_	•	Г	t
PEES	1	0	0	1

Preamble

This course enables the students to learn Flutter and Dart from the ground up, step-by-step and help them build engaging native mobile apps for both Android and iOS

Prerequisite

NIL

Course Outcomes

On the successful completion of the course students will be able to

CO Number	Course Outcome Statement	Weightage in %
CO1	Model the architecture of Dart and Flutter	15%
CO2	Use various Components to design the UI of the app.	15%
CO3	Make use of various web services and Firebase to deploy the app	50%
CO4	Utilize various debugging tools to handle errors and to perform Unit Testing	10%
CO5	Develop an application with appropriate API based on the societal or business requirements	15%

CO Mapping with CDIO Curriculum Framework

CO	TCE	L	earning Dom	CDIO Curricular	
#	Proficien	Cognitive	Affective	Psychomotor	Components
	cy Scale				(X.Y.Z)
CO1	TPS3	Apply	Value	Mechanism	1.2, 3.2, 4.4.1 – 4.4.3
CO2	TPS3	Apply	Value	Mechanism	1.2, 3.2, 4.4.1 – 4.4.3
CO3	TPS4	Apply	Value	Mechanism	1.2, 3.2, 4.4.1 – 4.4.3
CO4	TPS3	Apply	Value	Mechanism	1.2, 3.2, 4.4.1 – 4.4.3
CO5	TPS3	Apply	Value	Mechanism	1.2, 3.2, 4.4.1 – 4.4.3

Ma	pping	with	n Pro	gram	me	Outco	omes	and	l Pr	ograr	nme	Spe	cific	Outco	mes
COs	PO 1	PO 2	PO 3	PO 4	P O5	P 06	PO 7	P 08	P 09	P O 10	P O 11	P O 12	PS O1	PS O2	PS O3
CO1	S	М	L		S							S	М	М	L
CO2	S	M	L		S							S	М	М	L
CO3	S	М	L		S							S	М	М	L
CO4	S	M	Ĺ		S							S	М	M	Ĺ
CO5	S	M	L		S							S	М	М	L

S- Strong; M-Medium; L-Low

Assessment Pattern: Cognitive Domain									
Cognitive Levels	Mini Project	Terminal Laboratory Examination							
Remember	-	-							
Understand	40	40							
Apply	40	40							
Analyze	20	20							
Evaluate	-	-							
Create	-	-							

CO5 is to be assessed through Mini-Project

Assessment Pattern: Psychomotor								
Psychomotor Skill	Mini-project/Assignment/Practical Component							
Perception	-							
Set	-							
Guided Response	-							
Mechanism	100							
Complex Overt Responses	-							
Adaptation	-							
Origination	-							

Sample	Questions	for	Course	Outcome	Assessment**

Course Outcome 1 (CO1):

- 1. List the challenges of Hybrid app development
- 2. Draw Architecture Diagram of FLutter and label it
- 2. Explain the various versions of Flutter

Course Outcome 2 (CO2):

- 1. Explain the features of various Flutter versions.
- 2. Explain the benefits of Reactive user interface.
- 3. Use state management for an interactive application.

Course Outcome 3 (CO3):

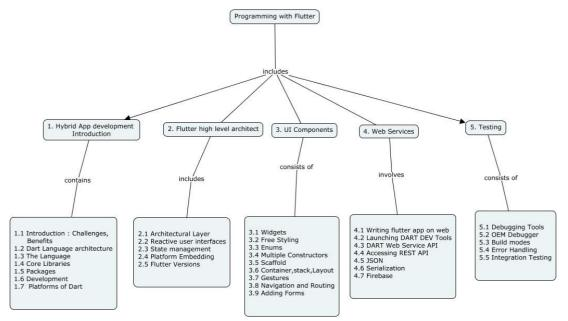
1. Apply different types of widgets for a chosen application

- 2. Identify the different layout for a good user interface application
- 3. Develop Web Application with suitable Navigation controls

Course Outcome 4 (CO4):

- 1. Explain the features of DART DEV Tools.
- 2. Use Serialization for remote client and server applications
- 3. Perform deployment and application testing in the OEM debugger environment.

Concept Map



Syllabus

Hybrid App development Introduction : Challenges - Benefits - Dart Language architecture: The Language - Core Libraries - Packages -Development- Platforms of Dart

Flutter high level architect : Architectural Layer - Reactive user interfaces - State management -Platform Embedding- Flutter Versions

UI Components: Widgets - Free Styling- Enums- Multiple Constructors- scaffold - Container-stack- Layout - Gestures - Navigation - Routing-Adding Forms

Web Services: Writing flutter app on web - Launching DART DEV Tools - DART Web Service API - Accessing REST API - JSON - Serialization - Firebase

Testing: Debugging Tools - OEM Debugger -Build modes: Error Handling - Integration Testing

Learning Resources

- https://dart.dev/
- https://flutter.dev/
- https://github.com/flutter/flutter

Course Contents and Lecture Schedule

Module No	Topic	No. of Lecture Hours	Course Outcomes	
1.	Hybrid App development Introduction			
1.1	Introduction : Challenges, Benefits		-	
1.2	Dart Language architecture	1		
1.3	The Language		004	
1.4	Core Libraries		CO1	
1.5	Packages	4		
1.6	Development	1		
1.7	Platforms of Dart			
2.	Flutter high level architect			
2.1	Architectural Layer			
2.2	Reactive user interfaces		000	
2.3	State management	2	CO2	
2.4	Platform Embedding			
2.5	Flutter Versions			
3	UI Components			
3.1	Widgets			
3.2	Free Styling	1		
3.3	Enums			
3.4	Multiple Constructors	1	CO2	
3.5	Scaffold	•	CO3	
3.6	Container,stack,Layout	2		
3.7	Gestures			
3.8	Navigation and Routing	2		
3.9	Adding Forms			
4	Web Services			
4.1	Writing flutter app on web			
4.2	Launching DART DEV Tools			
4.3	DART Web Service API		004	
4.4	Accessing REST API	2	CO4	
4.5	JSON			
4.6	Serialization			
4.7	Firebase			
5	Testing			
5.1	Debugging Tools			
5.2	OEM Debugger	_	005	
5.3	Build modes	2	CO5	
5.4	Error Handling			
5.5	Integration Testing			
	Total Lecture Hours	14		

Course Designers:

1. Mr.R,Gopinath gobinath@angleritech.com

2. S.Karthiga <u>skait@tce.edu</u>3. C.V.Nisha Angeline cvnait@tce.edu

Profile:

Mr.R,Gopinath,Angler Technologies

BOARD OF STUDIES MEETING

B.Tech Degree (Information Technology) Program



THIAGARAJAR COLLEGE OF ENGINEERING

(A Government Aided ISO 9001-2000 certified Autonomous Institution affiliated to Anna University)

MADURAI - 625 015, TAMILNADU

Phone: 0452 - 2482240, 41 Fax: 0452 2483427 Web: <u>www.tce.edu</u>

CURRICULUM AND DETAILED SYLLABI FOR

B.Tech DEGREE (INFORMATION TECHNOLOGY) PROGRAM ONE CREDIT AND TWO CREDIT COURSES

FOR THE STUDENTS ADMITTED FROM THE ACADEMIC YEAR 2018-19 ONWARDS

THIAGARAJAR COLLEGE OF ENGINEERING

(A Government Aided ISO 9001-2000 certified Autonomous Institution affiliated to Anna University)

MADURAI - 625 015, TAMILNADU

Phone: 0452 - 2482240, 41 Fax: 0452 2483427 Web: <u>www.tce.edu</u>

LIST OF ONE AND TWO CREDIT COURSES

COURSE CODE	COURSE NAME
18IT2A0	MULTIPLATFORM MOBILE APPLICATION
	DEVELOPMENT
18IT2B0	PENETRATION TESTING
	METHODOLOGIES
18IT2C0	EDGE AND MOBILITY NETWORK
	SECURITY SOLUTIONS
18IT2D0	DATA SCIENCE AND AI APPLICATONS
18CS1C0	CONTAINERIZATION TECHNOLOGIES(Common to IT
	and CSE)

18IT2A0

MULTIPLATFORM MOBILE APPLICATION DEVELOPMENT

Category	L	Т	Р	Credit	
PE	2	0	0	2	

Preamble

Multiplatform Mobile Application Development explores Javascript based mobile application development in the React library with various aspects of React UI components. This course offers knowledge and skill on mobile application development in Multiplatform environment.

Prerequisite

None

Course Outcomes

On the successful completion of the course students will be able to

CO Number	Course Outcome Statement	Weightage in %
CO1	Illustrate basic React Native components like Icons, Fonts and Buttons to develop hybrid mobile apps	15
CO2	Demonstrate Forms and Modals for specific mobile application domain	30
CO3	Adapt appropriate techniques to build a standalone apps.	35
CO4	Solve a real world problem by adapting capabilities of Devices in the native environment.	20

CO Mapping with CDIO Curriculum Framework

CO	TCE	Lea	arning Doma	in Level	CDIO Curricular Components
#	Proficiency	Cognitive	Affective	Psychomotor	(X.Y.Z)
	Scale	_		•	
CO1	TPS3	Apply	Value	Mechanism	1.3, 2.1.1, 2.1.2, 2.4.5, 2.4.6,
					2.5, 4.1, 4.5.3
CO2	TPS3	TPS3 Apply		Mechanism	1.3, 2.1.1, 2.1.2, 2.4.5, 2.4.6,
					2.5, 4.1, 4.5.3
CO3	TPS3	Apply	Value	Mechanism	1.3, 2.1.1, 2.1.2, 2.4.5, 2.4.6,
					2.5, 4.1, 4.5.3
CO4	TPS4	Analyze	Organize	Complex	1.3, 2.1.1, 2.1.2, 2.4.5, 2.4.6,
				Overt	2.5, 3.1, 3.2, 4.1, 4.5.3
				Responses	

Mapping with Programme Outcomesand Programme Specific Outcomes

	mapping with regramme outcomesand regramme opening outcomes														
COs	P01	PO2	PO3	PO4	PO5	PO6	P07	PO8	PO9	PO10	PO11	PO12	PSO1	PSO2	PSO3
CO1	S	М	L		М			L	L	L		L	M	L	L
CO2	S	М	L		М			L	L	L		L	М	L	L
CO3	S	М	L		M			L	L	L		L	М	L	L
CO4	S	S	М	L	S	S	L	S	S	S	S	S	S	S	S

S- Strong; M-Medium; L-Low

AssessmentPattern: Cognitive Domain

Cognitive Levels	Continuous Assessment Tests	Terminal Examination
Remember	0	20
Understand	30	40
Apply	40	40
Analyze	30	0
Evaluate	0	0
Create	0	0

CO4 will be assessed only through Mini Project.

Assessmenth	attern:	PS	ycnoı	motor

Psychomotor Skill	Mini project/Assignment/Practical Component
Perception	-
Set	10
Guided Response	30
Mechanism	60
Complex Overt Responses	-
Adaptation	-
Origination	-

Sample Questions for Course Outcome Assessment Course Outcome 1 (CO1):

- 1. Use JSX syntax to represent objects
- 2. Apply lifecycle methods to illustrate it with a class.
- 3. Use Props to show a notification in React.
- 4. Demonstrate Rendering and Extraction of Components in React.

Course Outcome 2 (CO2):

- 1. Use EventHandling to identify the focus on various components in the application
- 2. Apply conditional operators to differentiate signed up and new users in an application
- 3. Demonstrate the use of Inline if
- 4. Experiment with Keys and Lists in React

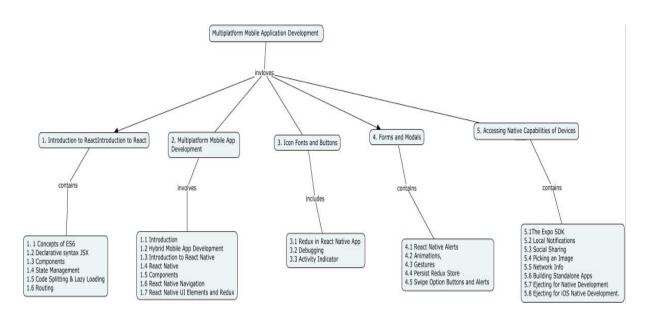
Course Outcome 3 (CO3):

- 1. Prepare a static version of your app in react
- 2. Produce a Form for Registration of a Job Fair
- 3. Relate if inheritance is needed with any application of your choice.
- 4. Relate various APIs that can be involved in building a commercial app.

Course Outcome 4 (CO4):

CO4 is evaluated through mini project

Concept Map



Syllabus

Introduction to React - Concepts of ES6 - Declarative syntax JSX - Components - State Management - Code Splitting & Lazy Loading - Routing.

Multiplatform Mobile App Development with React Native: An Introduction –Hybrid Mobile App Development - Introduction to React Native - React Native - Components – React Native Navigation - React Native UI Elements and Redux.

Icon Fonts and Buttons - Redux in React Native App – Debugging - Activity Indicator.

Forms and Modals- React Native Alerts -Animations - Gestures- Persist Redux Store – Swipe Option Buttons and Alerts.

Accessing Native Capabilities of Devices: The Expo SDK - Local Notifications - Social Sharing - Picking an Image - Network Info - Building Standalone Apps - Ejecting for Native Development - Ejecting for iOS Native Development.

Learning Resources

- 1. Emilio Rodriguez Martinez,"React: Cross-Platform Application Development with React Native" Build 4 real-world apps with React Native, Packt Publishing (March 13, 2018)
- 2. Devin Abbott, Houssein Djirdeh, Anthony Accomazzo, Sophia Shoemaker, "Fullstack React Native: Create beautiful mobile apps with JavaScript and React Native", Independently published (January 11, 2019).
- 3. Dan Ward,"React Native Cookbook: Recipes for solving common React Native development problems, Packt Publishing; 2nd edition(January 31, 2019).
- 4. Bonnie Eisenman Learning React Native: Building Native Mobile Apps with JavaScript O'Reilly Media; 2 edition (November 12, 2017)

Course C	ontents and Lecture Schedule		T		
Module No	Topic	No. of Lecture Hours	Course Outcome		
1	Introduction to React				
1.1	Concepts of ES6	1			
1.2	Declarative syntax JSX	1	7		
1.3	Components	1	CO1		
1.4	State Management	1	001		
1.5	Code Splitting & Lazy Loading	1			
1.6	Routing.	1			
2	Multiplatform Mobile App Development with React Native:				
2.1	An Introduction –Hybrid Mobile App Development Introduction to React Native	2			
2.3	React Native - Components	2	CO1		
2.4	React Native - Components React Native Navigation	<u>2</u> 1	\dashv		
2.5	React Native UI Elements and Redux	1	-		
3	Icon Fonts and Buttons	<u>'</u>			
3.1	Redux in React Native App	1			
3.2	Debugging	1	CO1		
3.3	Activity Indicator	1	1		
4	Forms and Modals				
4.1	React Native Alerts	1			
4.2	Animations	1			
4.3	Gestures	1	CO2		
4.4	Persist Redux Store	1	1		
4.5	Swipe Option Buttons and Alerts	1	1		
5	Accessing Native Capabilities of Devices				
5.1	The Expo SDK	1			
5.2	Local Notifications	1			
5.3	Social Sharing	1	CO3		
5.4	Picking an Image	1			
5.5	Network Info	1			
5.6	Building Standalone Apps	1			
5.7	Ejecting for Native Development	1	CO4		
5.8	Ejecting for iOS Native Development	1			
	Total Hours	28			

Course Designers:

1. **Industry Expert**: Mr.Manimaran Chellaperumal, Mobile Team Leader, Great Innovus Solutions, Madurai.

2. S.Karthiga skait@tce.edu
3. Mrs.K.Indira kiit@tce.edu
4. Mrs.C.V.Nisha Angeline cvnait@gmail.com

18IT2B0	PENETRATION TESTING	Category	L	Т	Р	Credit
	METHODOLOGIES	PE	2	0	0	2

Preamble

Penetration testing methodologies use offensive security tools available with the Kali Linux distribution. The course provides an ability to be presented with an unknown network, enumerate the targets within their scope, exploit them, and clearly document their results in a penetration test report.

Prerequisite

Nil

Course Outcomes

On the successful completion of the course students will be able to

CO Number	Course Outcome Statement	Weightage in %
CO1	Demonstrate the tools and techniques used to perform penetration testing in Kali Linux.	30%
CO2	Examine the given web application to perform attacks using Web application Hacking methodologies.	40%
CO3	Utilize the appropriate tools to perform Exploit analysis.	15%
CO4	Make use of appropriate tools to perform and detect Hardware based attacks.	15%

CO Mapping with CDIO Curriculum Framework

СО	TCE	Lea	rning Doma	in Level	CDIO Curricular Components
#	Proficiency Scale	Cognitive	Affective	Psychomotor	(X.Y.Z)
CO1	TPS3	Apply	Value	Mechanism	1.3, 2.1.1, 2.1.2, 2.4.5, 2.4.6, 2.5, 3.1.1, 3.2.2, 3.2.3, 3.2.6, 4.1.1, 4.3.1, 4.4.2, 4.5.1, 4.5.3, 4.5.5
CO2	TPS4	Analyse	Organise	Complex Overt Responses	1.3, 2.1.1, 2.1.2, 2.1.4, 2.1.5, 2.3.1, 2.4.4, 2.4.6, 3.1.1, 3.2.2, 3.2.3, 3.2.6, 4.1.1, 4.3.1, 4.4.2, 4.5.1, 4.5.3, 4.5.5
CO3	TPS3	Apply	Value	Mechanism	1.3, 2.1.1, 2.1.2, 2.4.5, 2.4.6, 2.5, 3.1.1, 3.2.2, 3.2.3, 3.2.6, 4.1.1, 4.3.1, 4.4.2, 4.5.1, 4.5.2, 4.5.3, 4.5.5
CO4	TPS3	Apply	Value	Mechanism	1.3, 2.1.1, 2.1.2, 2.4.5, 2.4.6, 2.5, 3.1.1, 3.2.2, 3.2.3, 3.2.6, 4.1.1, 4.3.1, 4.4.2, 4.5.1, 4.5.2, 4.5.3, 4.5.5

Марр	Mapping with Programme Outcomes and Programme Specific Outcomes														
Cos	PO1	PO2	PO3	PO4	PO5	PO6	PO7	PO8	PO9	PO10	PO11	PO12	PSO1	PSO2	PSO3
CO1	S	М	L	L	S	L	М	М	М	М		М	S	S	М
CO2	S	S	М	М	S	L	М	М	М	М	М	S	S	S	S
CO3	S	М	L	L	S	L	М	М	М	М		М	S	S	М
CO4	S	М	L	L	S	L	М	М	М	М		М	S	S	М

S- Strong; M-Medium; L-Low

Assessment F	Assessment Pattern: Cognitive Domain									
Cognitive Levels	Continuous Assessment Tests	Assignment	Terminal Examination							
Remember	20	-	20							
Understand	40	-	40							
Apply	40	40	40							
Analyse		60								
Evaluate		-								
Create		-								

Attainment of CO2 is assessed through Practical Assignments.

Assessment Pattern	: Psychomotor
---------------------------	---------------

Psychomotor Skill	Miniproject /Assignment/Practical Component
Perception	-
Set	10
Guided Response	20
Mechanism	40
Complex Overt Responses	30
Adaptation	-
Origination	-

Sample Questions for Course Outcome Assessment Course Outcome 1 (CO1):

- 1. Organize the procedures to install, configure and updating system and network services in Kali Linux.
- 2. Experiment with Windows 7 System to perform Target Scoping, Information gathering, and Target discovery as part of penetration testing phases.
- 3. Interview the outcome of Kali Linux Penetration testing phases.

Course Outcome 2 (CO2):

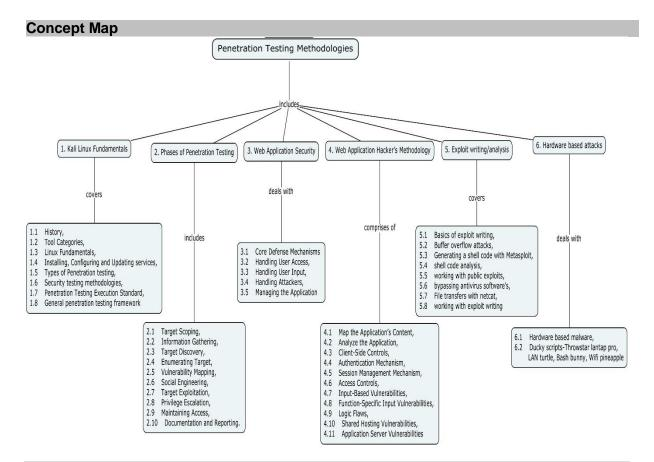
- 1. Examine the Ticket Booking web application against Handling User Access, Handling User Input, and Handling Attackers defensive measures.
- 2. Analyze the Banking web application against Client-Side Controls, Authentication Mechanism, and Session Management Mechanism.
- 3. Inspect Educational Attendance and Mark web application against Access Controls, Input-Based Vulnerabilities, Function-Specific Input Vulnerabilities and Logic Flaws.

Course Outcome 3 (CO3):

- 1. Identify the path to access Windows 7 system in a network indirectly by generating a shell code with Metasploit.
- 2. Experiment with Windows 7 system exploits to bypass antivirus software's and File transfers.
- 3. Interview the Linux system exploits to bypass security features and File transfers.

Course Outcome 4 (CO4):

- 1. Utilize the appropriate tools to identify the Hardware based malware in i7 processor system.
- 2. Make use of appropriate tools to perform simple Hardware based malware in i7 processor system.
- 3. Interview the possible ways to perform and identify Hardware based malware in any process system.



Syllabus

Kali Linux Fundamentals: History, Tool Categories, Linux Fundamentals, Installing, Configuring and Updating services, Types of Penetration testing, Security testing methodologies, Penetration Testing Execution Standard, General penetration testing framework

Phases of Penetration Testing: Target Scoping, Information Gathering, Target Discovery, Enumerating Target, Vulnerability Mapping, Social Engineering, Target Exploitation, Privilege Escalation, Maintaining Access, Documentation and Reporting, Enumeration Techniques.

Web Application Security: Core Defense Mechanisms - Handling User Access, Handling User Input, Handling Attackers, Managing the Application.

Web Application Hacker's Methodology: Map the Application's Content, Analyze the Application, Client-Side Controls, Authentication Mechanism, Session Management Mechanism, Access Controls, Input-Based Vulnerabilities, Function-Specific Input Vulnerabilities, Logic Flaws, Shared Hosting Vulnerabilities, Application Server Vulnerabilities.

Exploit writing/analysis: Basics of exploit writing, Buffer overflow attacks, Generating a shell code with Metasploit, shell code analysis, working with public exploits, bypassing antivirus software's, File transfers with netcat, working with exploit writing.

Hardware based attacks: Hardware based malware, Ducky scripts-Throwstar lantap pro, LAN turtle, Bash bunny, Wifi pineapple.

Tools essential:

Website Copier, The Harvester, Google-fu, Whois, SET, netcat, ncat, Wireshark, Tcpdump, Email harvesting, DNS, SMTP, SNMP, SMB, Metasploit, Shodan, Exploit-db, Nmap, Nikto, Password attacks.

Learning Resources

- 1. Raphaël Hertzog, Jim O'Gorman, Mati Aharoni, "Kali Linux Revealed Mastering the Penetration Testing Distribution", OFFSEC Press, 1st Editon, 2017.
- 2. Lee Allen, Tedi Heriyanto, Shakeel Ali, " Kali Linux Assuring Security by Penetration Testing", PACT Publishers, Second Edition, 2014.
- 3. Patrick Engebretson, "The Basics of Hacking and Penetration Testing: Ethical Hacking and Penetration Testing Made Easy", Syngress; 2 edition, 2013
- 4. Dafydd Stuttard, Marcus Pinto, "The Web Application Hacker's Handbook: Finding and Exploiting Security Flaws", Wiley, Second edition, 2011.
- 5. Owasp top 10, Url: https://www.owasp.org/index.php/Top_10_2017-Top_10
- 6. Exploit database, Url: https://www.exploit-db.com/
- 7. SecurityFocus, Url: http://www.securityfocus.com/
- 8. Packetstormsecurity, Url: https://packetstormsecurity.com/
- 9. Basic Linux Privilege Escalation, Url: http://blog.g0tmi1k.com/2011/08/basic-linux-privilege-escalation/
- 10. Windows Privilege Escalation Fundamentals,

Url: http://www.fuzzysecurity.com/tutorials/16.html

11. Capture the flag, Url: https://ctftime.org/

Course Contents and Lecture Schedule

Module No.	Торіс	No. of Lectures	Course Outcome
1	Kali Linux Fundamentals		
1.1	History,		
1.2	Tool Categories,		
1.3	Linux Fundamentals,	1	
1.4	Installing, Configuring and Updating services,		CO1
1.5	Types of Penetration testing,		
1.6	Security testing methodologies,		
1.7	Penetration Testing Execution Standard,	1	
1.8	General penetration testing framework		
2	Phases of Penetration Testing		
2.1	Target Scoping,		
2.2	Information Gathering,	1	
2.3	Target Discovery,		
2.4	Enumerating Target,		
2.5	Vulnerability Mapping,	1	CO1
2.6	Social Engineering,	·	001
2.7	Target Exploitation,	1	
2.8	Privilege Escalation,	•	
2.9	Maintaining Access,		
2.10	Documentation and Reporting & Enumeration Techniques	1	
3	Web Application Security		
3.1	Core Defense Mechanisms	1	
3.2	Handling User Access,		CO2
3.3	Handling User Input,	1	002
3.4	Handling Attackers,	1	
3.5	Managing the Application	1	
4	Web Application Hacker's Methodology		
4.1	Map the Application's Content,	1	CO2
4.2	Analyze the Application,	1	002
4.3	Client-Side Controls,	1	

4.4	Authentication Mechanism,	1	CO2
4.5	Session Management Mechanism,	1	COZ
5	Exploit writing/analysis		
5.1	Basics of exploit writing,	1	
5.2	Buffer overflow attacks,	ı	
5.3	Generating a shell code with Metasploit,	1	
5.4	shell code analysis,	ı	CO3
5.5	working with public exploits,		
5.6	bypassing antivirus software's,		
5.7	File transfers with netcat,	1	
5.8	working with exploit writing	ı	
6	Hardware based attacks		
6.1	Hardware based malware,.	2	CO4
6.2	Ducky scripts-Throwstar lantap pro, LAN turtle, Bash	2	004
0.2	bunny, Wifi pineapple	2	
	Total Lectures	28	·

Course Designers:

1. Mr..J.Reegun Richard reegunj@outlook.com

Industry Symantec Corporation, India

Area of Interests

Vulnerability researching in windows and web application penetration testing, analysing targeted attacks like exploit kits, Dynamic& static analysis of malware, Network traffic analysis, Adding rules to malicious network traffic, detailed analysis on malicious network traffic to get the URI patterns for exploit kits and targeted attacks, Expertise in

removing malwares/rootkits manually.

2. mtit@tce.edu Mr.M.Thangavel

18IT2C0 EDGE AND MOBILITY NETWORK SECURITY SOLUTIONS

Category	L	Т	Р	Credit
PE	2	0	0	2

Preamble

Edge and Mobility Network Security Solutions course provide the knowledge of a network security engineer to configure and implement security on network perimeter edge devices such as a switch, router, and ASA firewall. It also provides knowledge of a network security engineer on the variety of Intrusion Prevention Systems (IPS) and Virtual Private Network (VPN) solutions on the ASA firewall.

Prerequisite

Nil

Course Outcomes

On the successful completion of the course students will be able to

CO Number	Course Outcome Statement	Weightage in %
CO1	Outline the vulnerabilities, attacks, risks, countermeasures and threats of the given Network.	30%
CO2	Configure the Firewall to implement security on network perimeter edge and mobility devices.	15%
CO3	Configure the IPS and VPN for securing communications with the network perimeter edge and mobility devices.	20%
CO4	Examine the given network to identify the possible attacks and appropriate configuration of network edge and mobility devices.	35%

CO Mapping with CDIO Curriculum Framework

СО	TCE	Lear	ning Domai	n Level	CDIO Curricular				
#	Proficiency Scale	Cognitive	Affective	Psychomotor	Components (X.Y.Z)				
CO1	TPS2	Understand	Respond	Guided Response	1.3, 2.1.1, 2.3.1				
CO2	TPS3	Apply	Value	Mechanism	1.3, 2.1.1, 2.1.2, 2.4.5, 2.4.6, 2.5, 3.1.1, 3.2.2, 3.2.3, 3.2.6, 4.1.1, 4.3.1, 4.4.2, 4.5.1, 4.5.3, 4.5.5				
CO3	TPS3	Apply	Value	Mechanism	1.3, 2.1.1, 2.1.2, 2.4.5, 2.4.6, 2.5, 3.1.1, 3.2.2, 3.2.3, 3.2.6, 4.1.1, 4.3.1, 4.4.2, 4.5.1, 4.5.3, 4.5.5				
CO4	TPS4	Analyse	Organise	Complex Overt Responses	1.3, 2.1.1, 2.1.2, 2.1.4, 2.1.5, 2.3.1, 2.4.4, 2.4.6, 3.1.1, 3.2.2, 3.2.3, 3.2.6, 4.1.1, 4.3.1, 4.4.2, 4.5.1, 4.5.3, 4.5.5				

Марр	Mapping with Programme Outcomes and Programme Specific Outcomes														
Cos	PO1	PO2	PO3	PO4	PO5	PO6	PO7	PO8	PO9	PO10	PO11	PO12	PSO1	PSO2	PSO3
CO1	М	L			S							L	L		L
CO2	S	М	L	L	S	L	М	М	М	М		М	S	М	S
CO3	S	М	Ш	L	S	L	М	М	М	М		М	S	М	S
CO4	S	S	М	М	S	L	М	М	М	М	М	S	S	М	S

S- Strong; M-Medium; L-Low

Cognitive Levels	Continuous Assessment Tests	Assignment	Terminal Examination
Remember	20	-	20
Understand	40	-	40
Apply	40	40	40
Analyse		60	
Evaluate		-	
Create		-	

Attainment of CO4 is assessed through Practical Assignments.

Assessment Pattern: Psychomo	otor
Psychomotor Skill	Miniproject /Assignment/Practical Component
Perception	-
Set	10
Guided Response	20
Mechanism	40
Complex Overt Responses	30
Adaptation	-
Origination	-

Sample Questions for Course Outcome Assessment**

Course Outcome 1 (CO1):

- 1. Relate VLANs and VTP.
- 2. Compare the features of NAT and PAT.
- 3. Outline the security issues in TCP/IP, DNS and Routing.

Course Outcome 2 (CO2):

- 1. Identify the procedure to implement the Firewall ASA with application filtering, protocol inspection, and security contexts.
- 2. Experiment with Packet tracer, Packet capture and Syslog to monitor the Firewall.
- 3. Build an Firewall with three or more interfaces (inside, outside and DMZ) for an Educational institution with 8 departments connecting 1500 systems in the network.

Course Outcome 3 (CO3):

- 1. Build an IPS signatures with appropriate attributes, type, file, micro, triggers and action to stop incoming malicious traffic in an educational institution network.
- 2. Construct an secure network with appropriate symmetric cryptosystem, asymmetric cryptosystem, key management, public key infrastructure and certificate authorities for remotely connected examination system
- 3. Interview the feasibility of implementing Site-to-site and Remote access VPN in an Educational organization.

Course Outcome 4 (CO4):

- 1. Examine the GUIs and CLI Management to access the network devices with firewall.
- 2. Analyze the strength of IPS against event actions and suppression thresholds, correlation policies, SNORT rules, SSL decryption policies.
- 3. Compare the concept of Traffic analysis and content filtering with the appropriate tools result.

4.1 Configurations - traffic redirection and capture methods

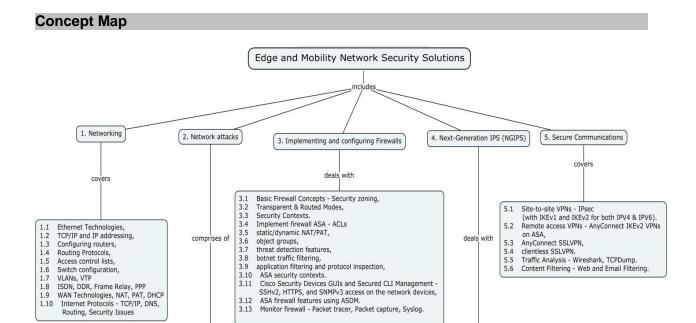
inline modes: inline interface pair and inline tap mode

preprocessors and detection engines, event actions and suppression thresholds,

Deployments - inline or passive modes

correlation policies.

SNORT rules, SSL decryption policies.



Syllabus

Denial of Services

Fragmentation attack,

Unauthorized Access

Attacks on Protocols,

Internal v/s External Threats

Smurf Attacks, Packet Replay,

MITM Attacks.

2.2 2.3 2.4

Networking: Ethernet Technologies, TCP/IP and IP addressing, Configuring routers, Routing Protocols, Access control lists, Switch configuration, VLANs, VTP, ISDN, DDR, Frame Relay, PPP, WAN Technologies, NAT, PAT, DHCP, Internet Protocols - TCP/IP, DNS, Routing, Security Issues.

Network attacks: Denial of Services, Smurf Attacks, Packet Replay, Fragmentation attack, Unauthorized Access, Remote Code Execution, Attacks on Protocols, MITM Attacks, Internal v/s External Threats.

Implementing and configuring Firewalls: Basic Firewall Concepts - Security zoning, Transparent & Routed Modes, Security Contexts. Implement firewall ASA - ACLs, static/dynamic NAT/PAT, object groups, threat detection features, botnet traffic filtering, application filtering and protocol inspection, ASA security contexts. Cisco Security Devices GUIs and Secured CLI Management - SSHv2, HTTPS, and SNMPv3 access on the network devices, ASA firewall features using ASDM. Monitor firewall - Packet tracer, Packet capture, Syslog.

Next-Generation IPS (NGIPS): Configurations - traffic redirection and capture methods, preprocessors and detection engines, event actions and suppression thresholds, correlation policies, SNORT rules, SSL decryption policies. Deployments - inline or passive modes, inline modes: inline interface pair and inline tap mode.

Secure Communications: Site-to-site VPNs - IPsec (with IKEv1 and IKEv2 for both IPV4 & IPV6). Remote access VPNs - AnyConnect IKEv2 VPNs on ASA, AnyConnect SSLVPN, clientless SSLVPN. Traffic Analysis - Wireshark, TCPDump. Content Filtering - Web and Email Filtering.

Learning Resources

- 1. Catherine Paquet, "Implementing Cisco Threat Control Solutions (SITCS) Foundation Learning Guide: (CCNP Security 300-207)", Cisco Press, 2015
- 2. Mark Bernard, David Burns, " CCNP Security SENSS 300-206 Official Cert Guide (Certification Guide)", Cisco Press, 2015
- 3. Natalie Timms, " CCNP Security SIMOS 300-209 Official Cert Guide (Certification Guide)", Cisco Press, 2015
- 4. William Stallings, "Network Security Essentials Applications and Standards", Pearson Education, Fourth Edition, 2011
- 5. John R. Vacca, "Network and System Security", Syngress Media, U.S., 2010.
- 6. "VPN Security", The Government of the Hong Kong Special Administrative Region 2008.
- 7. Douglas R. Stinson, "Cryptography Theory and Practice", Third Edition, Chapman & Hall/CRC, 2006
- 8. Joseph Migga Kizza, "Computer Network Security", Springer, 2005.
- 9. Jan L. Harrington, "Network Security: A Practical Approach", Morgan Kaufmann, 2005

Course Contents and Lecture Schedule

Module No.	Торіс	No. of Hours	Course Outcome
1.	Networking	-1	
1.1	Ethernet Technologies,	1	
1.2	TCP/IP and IP addressing,	1	
1.3	Configuring routers,	1	
1.4	Routing Protocols,	l	
1.5	Access control lists,		CO1
1.6	Switch configuration,	1	COI
1.7	VLANs, VTP		
1.8	ISDN, DDR, Frame Relay, PPP	1	
1.9	WAN Technologies, NAT, PAT, DHCP	1	
1.10	Internet Protocols - TCP/IP, DNS, Routing, Security Issues	1	
2.	Network attacks	1	
2.1	Denial of Services,	1	
2.2	Smurf Attacks,		
2.3	Packet Replay,	1	
2.4	Fragmentation attack,		CO1
2.5	Unauthorized Access,	1	
2.6	Remote Code Execution,	1	
2.7	Attacks on Protocols,		
2.8	MITM Attacks,	1	
2.9	Internal v/s External Threats.		
3.	Implementing and configuring Firewalls		
3.1	Basic Firewall Concepts - Security zoning,	1	
3.2	Transparent & Routed Modes,	1	
3.3	Security Contexts.		
3.4	Implement firewall ASA - ACLs	1	CO2 &
3.5	static/dynamic NAT/PAT,		CO2 &
3.6	object groups,		
3.7	threat detection features,	1	
3.8	botnet traffic filtering,		
3.9	application filtering and protocol inspection,		_
3.10	ASA security contexts.	1	

Module No.	Topic	No. of Hours	Course Outcome
3.11	Cisco Security Devices GUIs and Secured CLI	1	
	Management - SSHv2, HTTPS, and SNMPv3 access on		CO2 &
0.40	the network devices,		CO4
3.12	ASA firewall features using ASDM.	1	
3.13	Monitor firewall - Packet tracer, Packet capture, Syslog.	1	
4.	Next-Generation IPS (NGIPS)		
4.1	Configurations - traffic redirection and capture methods,	1	
4.2	preprocessors and detection engines,		
4.3	event actions and suppression thresholds,	1	CO3 &
4.4	correlation policies,		CO4
4.5	SNORT rules,	1	004
4.6	SSL decryption policies.		
4.7	Deployments - inline or passive modes,	1	
4.8	inline modes: inline interface pair and inline tap mode.		
5.	Secure Communications		
5.1	Site-to-site VPNs - IPsec (with IKEv1 and IKEv2 for both IPV4 & IPV6).	1	
5.2	Remote access VPNs - AnyConnect IKEv2 VPNs on ASA,	1	CO3 &
5.3	AnyConnect SSLVPN,	1	CO4
5.4	clientless SSLVPN.	1	
5.5	Traffic Analysis - Wireshark, TCPDump.	1	
5.6	Content Filtering - Web and Email Filtering.	1	
	Total Lectures	28	

Course Designers:

1. Manigandan Sellamuthu sendmanigandan@gmail.com

Industry : Symantec Corporation, India

Profile : His professional background includes more than

14 years of experience as Network & Information Security Engineer with extensive technical and project management skills. He currently Holding

various vendor certification such SANS - (GCIA,GCIH,GSSEC), Checkpoint - (CCSA,CCSE),

Cisco -(CCSP,CCIE-Written), Sourcefire -(SFCP).

2. Mr.M.Thangavel mtit@tce.edu

18IT2D0	DATA SCIENCE AND AI APPLICATONS	Category	L	Т	Р	Credit
		PE	2	0	0	2

Preamble

The course aims to provide theoretical and practical foundations on Data Science and Artificial Intelligence techniques. It focuses on handling different use cases and solving them using Python packages and libraries.

Prerequisite

Basic Programming Knowledge in Python and familiarity with Machine Learning Algorithms

Course Outcomes

On the successful completion of the course students will be able to

CO Number	Course Outcome Statement	Weightage in %
CO1	Use suitable machine learning techniques like Naïve Bayes, and SVM for language identification in text analytics	15%
CO2	Use suitable deep learning techniques like CRF, LSTM for automation in text analytics	15%
CO3	Select suitable machine learning techniques like SVM, Decision trees and Neural network for automating the solution	20%
CO4	Apply regression modelling techniques to solve appropriate real time manufacturing machines level problems	20%
CO5	Use suitable machine learning algorithms with modification for the given problem and imbalanced dataset	15%
CO6	Compare performance of different machine learning algorithms for the given problem and dataset	15%

CO	Mapping with	CDIO	Curriculum	Framework
\sim	IVIADDIIIM WILII	ODIO	Ouriculum	I I allie wolk

CO#	TCE	Lea	rning Doma	in Level	CDIO Curricular Components
	Proficiency	Cognitive	Affective	Psychomotor	(X.Y.Z)
	Scale				
CO1	TPS3	Apply	Value	Mechanism	1.3, 2.1.1, 2.1.2, 2.4.5, 2.4.6,
001	11 33	Дрріу	value	Medianism	2.5, 4.1, 4.5.3
CO2	TPS3	Apply	Value	Mechanism	1.3, 2.1.1, 2.1.2, 2.4.5, 2.4.6,
CO2	1753	Apply	Value	iviechanism	2.5, 4.1, 4.5.3
				Complex	1.3, 2.1.1, 2.1.2, 2.4.5, 2.4.6,
CO3	TPS4	PS4 Analyze		Overt	2.5, 4.1, 4.5.3
				Responses	2.0, 4.1, 4.0.0
CO4	TPS3	Apply	Value	Mechanism	1.3, 2.1.1, 2.1.2, 2.4.5, 2.4.6,
004	11 33	Дрріу	value	Mechanism	2.5, 4.1, 4.5.3
CO5	TPS3	A mmb.	Value	Maahaniam	1.3, 2.1.1, 2.1.2, 2.4.5, 2.4.6,
COS	1753	Apply	Value	Mechanism	2.5, 4.1, 4.5.3
				Complex	1.3, 2.1.1, 2.1.2, 2.4.5, 2.4.6,
CO6	TPS4	Analyze	Organize	Overt	2.5, 3.1, 3.2, 4.1, 4.5.3
				Responses	2.5, 5.1, 5.2, 4.1, 4.5.5

	Maj	oping	with P	rograi	mme C	Outcon	nes ar	nd Pro	gramn	ne Sp	oecifi	c Outco	omes		
COs	PO1	PO2	PO3	PO4	PO5	PO6	P07	PO8	PO9	PO 10	PO 11	PO12	PSO1	PSO2	PSO3
CO1	S	М	L		S	S	L	L				S	М	S	L
CO2	S	М	L		S	S	L	L				S	М	S	L
CO3	S	S	М	L	S	S	L	L				S	S	S	L
CO4	S	М	L		S	S	L	L				S	М	S	L
CO5	S	М	L		S	S	L	L				S	М	S	L
CO6	S	S	М	L	S	S	L	S	S	S	S	S	S	S	S

S- Strong; M-Medium; L-Low

Assessment Pattern: Cognitive Domain

Cognitive Levels	Continuous Assessment Tests	Terminal Examination
Remember	0	20
Understand	30	40
Apply	40	40
Analyze	30	0
Evaluate	0	0
Create	0	0

Assessment Pattern: Psychomotor

Assessment I attern. I sycholiotol							
Psychomotor Skill	Mini-project/Assignment/Practical Component						
Perception	-						
Set	10						
Guided Response	30						
Mechanism	60						
Complex Overt Responses	-						
Adaptation	-						
Origination	-						

Sample Questions for Course Outcome Assessment

Course Outcome1 (CO1):

- 1. Explain language identification problem in NLP
- 2. Use Naïve Bayes classifier for text analytics
- 3. Use SVM classifier for text analytics

Course Outcome2 (CO2):

- 1. Explain sequence classification problem
- 2. Discuss the principle of LSTM technique
- Use CRF and LSTM techniques for the given product or service reviews or customer reviews.

Course Outcome3 (CO3):

- 1. Explain the approach how machine learning algorithm can be automated
- 2. Apply different machine learning algorithms for the given problem and dataset
- 3. Explain how does machine learning tools help in automation

Course Outcome 4 (CO4):

- 1. Use linear regression algorithm for the prediction of machine failure data set
- 2. Use multiple linear regression algorithm for the prediction of machine failure data set
- 3. Explain basis functions in machine learning.

Course Outcome 5(CO5):

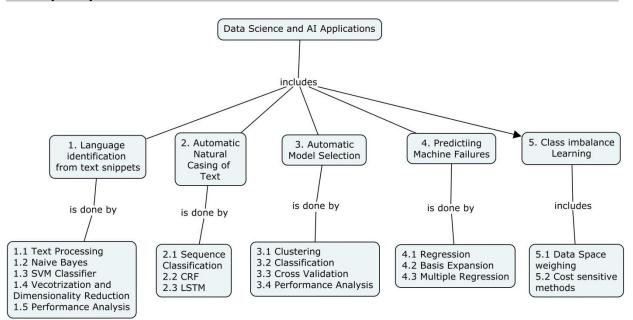
- 1. Explain the need for imbalanced classes use in machine learning techniques
- 2. Differentiate data space weighing and cost sensitive methods
- 3. Use suitable machine learning techniques for the given imbalanced data set

Course Outcome 6(CO6):

CO6 is evaluated through mini project

(Mini-project using dataset from Kaggle / UCI repository and Python packages/libraries)

Concept Map



Syllabus

Use case UC1 Language Identification from Text Snippets – Text Processing, Naïve Bayes, SVM Classifiers, Vectorization and Dimensionality Reduction – Performance Analysis

Use case UC2 Automatic Natural Casing of Text - Sequence classification, Conditional Random Field (CRF), Long Short Term Memory (LSTM) techniques

Use case UC3 Automatic Model Selection - Clustering, Classification, Cross-validation - Performance Analysis

Use case UC4 Predicting Machine Failures from manufacturing data - Regression, Basis Expansion and Multiple Regressions

Use case UC5 Class Imbalance Learning - Data space weighting, Cost-sensitive methods.

Project Implementation

Learning Resources

- Sebastian Raschka and Vahid Mirjalili, "Python Machine Learning: Machine Learning and Deep Learning with Python, scikit-learn, and Tensor Flow", 3rd Edition, Packt Publishers, 2020.
- 2. AurélienGéron, "Hands-On Machine Learning with Scikit-Learn and TensorFlow: Concepts, Tools, and Techniques to Build Intelligent Systems, 2nd Edition, O'Reilly, 2020.
- 3. Web Reference https://towardsdatascience.com/

4. Dataset: https://www.kaggle.com/

Course Contents and Lecture Schedule

Module No.	Торіс	No. of Hours	Course Outcome	
1	Language Identification from Text Snippets			
1.1	Text Processing			
1.2	Naïve Bayes Classifier	5	CO1	
1.3	SVM Classifier	3	COT	
1.4	Vectorization and Dimensionality Reduction			
1.5	Performance Analysis			
2	Automatic Natural Casing of Text			
2.1	Sequence Classification Problem	5	CO2	
2.2	Conditional Random Field (CRF)	3	002	
2.3	Long Short Term Memory (LSTM)			
3	Automatic Model Selection			
3.1	Clustering technique			
3.2	Classification techniques	5	CO3	
3.3	Cross-validation			
3.3	Performance Analysis			
4	Predicting Machine Failures from manufacturing data			
4.1	Regression Technique	5	CO4	
4.2	Basis Expansion	3	004	
4.3	Multiple Regression Techniques			
5	Class Imbalance Learning			
5.1	Data space weighting	5	CO5	
5.2	Cost-sensitive methods.			
6	Project Implementation	3	CO6	
	Total Hours	28		

Course Designers:

1. Mr. Sudarsun Santhiappan sudar@buddi.ai

Industry : Chief Scientist @ BUDDI.AI, India

Dr.R. Suganya
 Dr.A.M. Abirami
 Dr.A.Sheik Abdullah

rsuganya@tce.edu
abiramiam.@tce.edu
asait@tce.edu

OUTCOME BASED EDUCATION CURRICULUM AND DETAILED SYLLABI FOR

B.Tech. INFORMATION TECHNOLOGY DEGREE PROGRAMME GENERAL ELECTIVES COURSES

FOR THE STUDENTS ADMITTED IN THE ACADEMIC YEAR 2018-19 ONWARDS

THIAGARAJAR COLLEGE OF ENGINEERING

(A Government Aided ISO 9001:2008 certified Autonomous Institution affiliated to Anna University) **MADURAI – 625 015, TAMILNADU**

> Phone: 0452 – 2482240, 41 Fax: 0452 2483427 Web: www.tce.edu

LIST OF GENERAL ELECTIVES COURSES

S. No.	COURSE CODE	COURSE NAME
1.	18ITGA0	Database Management System
2.	18ITGB0	Python for Data science
3.	18ITGC0	Object Oriented Programming with Java
4.	18ITGD0	Software Engineering
5.	18ITGE0	Cloud Technologies
6.	18ITGF0	Assistive Technology

18ITGA0	DATABASE MANAGEMENT SYSTEM	Category	L	Т	Р	Credit
1011070		GE	3	0	0	3

Preamble

This course is intended for enabling students to understand the various functionalities of Database management systemand develop solutions for the real world problem. It emphasizes the need for design of database systems and provides an in depth coverage of various principles of database systems.

Prerequisite

None

Course Outcomes

On the successful completion of the course students will be able to

CO Number	Course Outcome Statement	Weightage*** in %
CO1	Explain structured, unstructured data and Data Base Management Systems.	19%
CO2	Apply DDL and DML Commands to solve the simple SQL query.	19%
CO3	Illustrate the use of complex query languages to populate, update and retrieve the data from database.	14%
CO4	Use PL/SQL to perform various Query operations for a given database.	22%
CO5	Apply normalization techniques to design a database for a givenapplication.	14%
CO6	Explain transaction, concurrency control mechanism.	5%
CO7	Develop an application by incorporating database concepts with Database connectivity.	7%

^{***} Weightage depends on Bloom's Level, number of contact hours,

CO Mapping with CDIO Curriculum Framework

CO	TCE	Learn	ing Domain	Level	CDIO Curricular Components
#	Proficiency	Cognitive	Affective	Psychomotor	(X.Y.Z)
	Scale				
CO1	TPS2	Understand	Respond	Guided	1.3,2.3.2,2.3.3
				Response	
CO2	TPS3	Apply	Value	Mechanism	1.3,2.1,2.2.3,4.3.1,4.3.2,4.3.3,4.4
CO3	TPS3	Apply	Value	Mechanism	1.3,2.1,2.2.3,4.3.1,4.3.2,4.3.3,4.4
CO4	TPS3	Apply	Value	Mechanism	1.3,2.1,2.2.3,4.3.1,4.3.2,4.3.3,4.4
CO5	TPS3	Apply	Value	Mechanism	1.3,2.1,2.2.3,4.3.1,4.3.2,4.3.3,4.4
CO6	TPS2	Understand	Respond	Guided	1.3,2.1,2.2.3,4.3.1,4.3.2,4.3.3,4.4
				Response	
CO7	TPS3	Apply	Value	Mechanism	1.3,2.1,2.2.3,4.3.1,4.3.2,4.3.3,4.4

Mapping with Programme Outcomes and Programme Specific Outcomes

Cos	P01	PO2	PO3	PO4	PO5	P06	P07	PO8	PO9	PO10	PO11	PO12	PSO1	PSO2	PSO3
CO1	М	L											L		
CO2	S	М	L		S			S	S	М		L	М	М	М
CO3	S	М	Ш		S			S	S	М		L	М	М	М
CO4	S	М	L		S			S	S	М		L	М	М	М
CO5	S	М	L										М		
CO6	М	L											Ĺ		
CO7	S	М	L		S			S	S	М		L	М	М	М

S- Strong; M-Medium; L-Low

AssessmentPattern: Cognitive Domain

Cognitive	С	ontinuousAss entTests	sessm		Assignme	Terminal	
Levels	1	2 (Practical)	3	1	2	3	Examinati on
Remember	20	0	20	-	-	_	20
Understand	30	0	30	-	-	-	20
Apply	50	100	50	100	100	100	60
Analyse	0	0	0	-	-	-	-
Evaluate	0	0	0	-	-	-	-
Create	0	0	0	-	-	-	-

Assessment Pattern: Psychomotor

Psychomotor Skill	Mini project /Assignment/Practical Component
Perception	-
Set	20
Guided Response	20
Mechanism	60
Complex Overt Responses	-
Adaptation	-
Origination	-

Sample Questions for Course Outcome Assessment**

Course Outcome 1 (CO1):

- 1. Discuss the main categories of data models. What are the basic differences between the relational model, the object model, and the XML model?
- 2. Describe the three-schema architecture. Why do we need mappings between schema levels? How do different schema definition languages support this architecture?
- 3. Construct the Entity Relationship (ER) diagram for the "Airline Reservation System".

^{** (2} to 3 at the cognitive level of course outcome)

Course Outcome 2 (CO2):

1. Consider the following relations:

Employee (emplD, FirstName, LastName, address,

DOB, sex, position, deptNo),

Department(dtptNo,deptName,mgr,empID),

Project(projNo,projName,deptNo),

Workon(empID,projNo,hoursworked).

Writethe SQL statements for the following:
a. List the name and addresses of all employees who work for the IT department.
b. List the total hours worked by each employee, arranged in order of department number and within department, alphabetically by employee surname.
c. List the total number of employees in each department for those departments with more than 10 employees.

- d. List the project number, project name and the number of employees who work on that project.
- 2. Consider the following relational schema:

Suppliers(sid:integer, sname:string, city:string, street:string)

Parts(pid:integer, pname:string, color:string)

Catalog(sid:integer, pid:integer, cost:real)

- (A) Find the names of all suppliers who have supplied a non-blue part.
- (B) Find the names of all suppliers who have not supplied a non-blue part.
- (C) Find the names of all suppliers who have supplied only blue parts.
- (D) Find the names of all suppliers who have not supplied only blue parts.
- (E) Find the number of supplier who live in Madurai
- 3. Consider the following relations:

Student(snum: integer, sname: string, major: string, level: string, age: integer)

Class(name: string, meets at: string, room: string, fid: integer)

Enrolled(snum: integer, cname: string)

Faculty(fid : integer , fname: string , deptid: integer)

The meaning of these relations is straightforward; for example, Enrolled has one record per student-class pair such that the student is enrolled in the class.

Major means Subjects like history, data structures.etc. Level means Junior (JR) or Senior (SR).

Write the following queries in SQL. No duplicates should be printed in any of the answers.

- a) Find the names of faculty members who teach in every room in which some class is taught.
- b) Find the names of faculty members for whom the combined enrollment of the courses that they teach is less than five.
- c) For each level, print the level and the average age of students for that level.
- d) For all levels except JR, print the level and the average age of students for that level.
- e) For each faculty member that has taught classes only in room R128, print the faculty member's name and the total number of classes she or he has taught.
- f) Find the names of students enrolled in the maximum number of classes.
- g) Find the names of students not enrolled in any class.

Course Outcome 3 (CO3):

1. Specify the following views in SQL on the COMPANY database schema

EMPLOYEE

Fname	Minit	Lname	Ssn	Bdate	Address	Sex	Salary	Super_ssn	Dno		
DEPARTMENT											
Dname	me <u>Dnumber</u> Mgr_ssn Mgr_start_date										
DEPT_LOCATIONS											
Dnumbe	<u>Dnumber</u> <u>Dlocation</u>										
PROJECT	Г										
Pname	Pnumb	<u>per</u> Ploc	ation	Dnum							
WORKS_	ON										
Essn Pno Hours											
DEPENDENT											
Essn	Depend	ent_name	Sex	Bdate	Relations	ship					

- a. A view that has the department name, manager name, and manager salary for every department
- b. A view that has the employee name, supervisor name, and employee salary for each employee who works in the 'Research' department.
- c. A view that has the project name, controlling department name, number of employees, and total hours worked per week on the project for each project.
- d. A view that has the project name, controlling department name, number of employees, and total hours worked per week on the project for each project with more than one employee working on it.
- 2. In SQL, specify the following queries on the database in Question No. 1 using the concept of nested queries and concepts.
 - a. Retrieve the names of all employees who work in the department that has the employee with the highest salary among all employees.
 - b. Retrieve the names of all employees whose supervisor's supervisor has '888665555' for Ssn.
 - c. Retrieve the names of employees who make at least \$10,000 more than the employee who is paid the least in the company.
- 3. Perform Natural Join, Left Join, Right Join operation for the relations Suppliers (sid:integer, sname:string, city:string, street:string)

 Parts (pid:integer, pname:string, color:string)

Course Outcome 4 (CO4):

- 1. Write a PL/SQL Function to find square root and cube root of a given number
- 2. Consider the Employee Database

Employee(<u>Employee_name</u>,street,city)
Works (<u>Employee_name</u>, company_name, salary)

Company(Company_name,city)

Manages (Employee_name, Manager_name)

Write PL/SQL procedure to display the employee name and salary

3. Consider the following relations.

SUPPLIER(Sno, Sname) PART(Pno, Pname) PROJECT(Jno, Jname) SUPPLY(Sno, Pno, Jno)

- a) Create one system defined exception and one user defined exception for any of the relation given above.
- b) Write a PL/SQL procedure to find the minimum number among 3 given numbers.

Course Outcome 5 (CO5):

1. Consider the following relational schema:

Suppliers(sid:integer, sname:string, city:string, street:string)

Parts(pid:integer, pname:string, color:string)

Catalog(sid:integer, pid:integer, cost:real)

Assume that, in the suppliers relation above, each supplier and each street within a city has a unique name, and (sname, city) forms a candidate key. No other functional dependencies are implied other than those implied by primary and candidate keys. Apply all possible Normalization techniques in the above relations and display the table before and after normalization.

- 2. Suppose that we have the following requirements for a university database that is used to keep track of students' transcripts:

 a. The university keeps track of each student's name (SNAME); student number (SNUM); social security number (SSN); current address (SCADDR) and phone (SCPHONE); permanent address (SPADDR) and phone (SPPHONE); birth date (BDATE);sex(SEX);class (CLASS) (freshman, sophomore, ..., graduate); major department(MAJORCODE); minor department (MINORCODE) (if any); and degree program (PROG) (B.A., B.S., ..., PH.D.). Both SSSN and student number have unique values for each student.
 - b. Each department is described by a name (DNAME), department code (DCODE), office

number (DOFFICE), office phone (DPHONE), and college (DCOLLEGE). Both name andcode have unique values for each department. c. Each course has a course name (CNAME), description (CDESC), course number (CNUM), number of semester hours (CREDIT), level (LEVEL), and offering department(CDEPT). The course number is unique for each course. d. Each section has an instructor (INAME), semester (SEMESTER), year (YEAR), course(SECCOURSE), and section number (SECNUM). The section number distinguishesdifferent sections of the same course that are taught during the same semester/yearits

values are 1, 2, 3, .up to the total number of sections taught during each semester. e. A grade record refers to a student (SSN), a particular section, and a grade (GRADE).

Prepare a relational database schema for this database application. First show all the functional dependencies that should hold among the attributes. Then design relation schemas for the database that are each in 3NF or BCNF. Specify the key attributes of each relation.

3. Convert the following table that that no cyclic dependencies exist.

propertyNo	itemDescription	supplierNo
PG4	Bed	S1
PG4	Chair	S2
PG16	Bed	S2
PG4	Bed	S2

Course Outcome 6 (CO6):

- 1. List the different types of Transaction failures.
- 2.Describe ACID properties.
- 3. Explain Two phase locking protocol.

Course Outcome 7 (CO7):

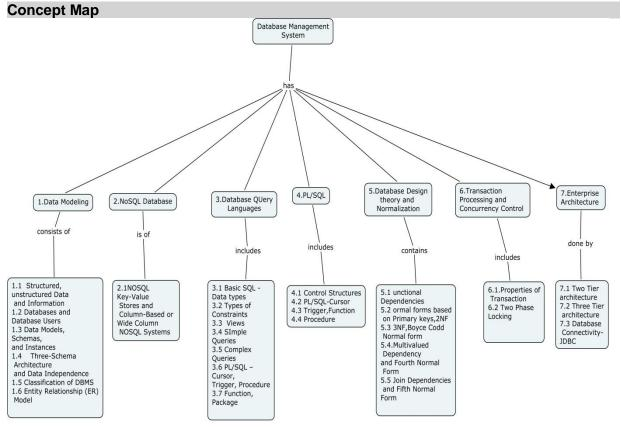
- 1.Write a JDBC program to connect the Employee database and perform insertion, updation and deletion.
- 2. Consider student database system .Calculate the number of students in individual department by using Java Program.
- 3. Consider the following relational schema:

Suppliers (sid:integer, sname:string, city:string, street:string)

Parts (pid:integer, pname:string, color:string)

Catalog (sid:integer, pid:integer, cost:real)

Write a Java program to get the user preference and retrieve the Suppliers details from the database.



Syllabus

Database Systems Concepts: Structured data, unstructured data and Information, Databases and Database Users. Data models and its Types, Schemas and Instances, Three Schema Architecture, Classification of DBMS.**Data Modeling:** Entity Relationship (ER) Model .**NOSQL database**- NOSQL Key-Value Stores- Column-Based or Wide Column NOSQL Systems.

Database query language: Basic SQL- Data types –Types of Constraints, Views, Simple and Complex Queries.

Programming Language Extension to SQL (PL/SQL)— Fundamentals, Control Structures, PL/SQL –Cursor, Trigger, Procedure, and Function.

Database Design Theory and Normalization: Functional Dependencies-Normal forms based on Primary keys-2NF-3NF-Boyce Codd Normal form-Multivalued dependence and Fourth Normal form-Join dependencies and Fifth Normal Form.

Transaction: Properties of Transaction. **Concurrency Control** –Two Phase Locking **Enterprise Architecture** – Two tier architecture, Three tier architecture, Database Connectivity, JDBC.

Learning Resources

- 1. RamezElmasri, Shamkant B. Navathe,"Fundamentals of Database Systems", Pearson, Seventh Edition, 2016
- 2. Nilesh Shah, "Database Systems using Oracle", 2nd edition, Prentice Hall of India Pvt Ltd, 2007
- 3. C.J Date, A.Kannan, S.Swamynathan , "An Introduction to database systems", Pearson Education, Eighth Edition, 2006.
- 4. Abraham Silberschatz, Henry F.Korth and Sudarshan, "Database System Concepts", Tata Mcgraw-Hill, Sixth edition, 2010
- 5. Raghu Ramakrishnan, Johannes Gehrke, —Database Management Systemsll, McGraw Hill ,Fourth Edition, 2010
- 6. Pramod J. Sadalage, Martin Fowler, NoSQL Distilled: A Brief Guide to the Emerging World of Polyglot Persistence, Pearson, 2013
- 7. Web Reference : http://nptel.ac.in/courses/106106093/ Course Name: Database Design.

Course Contents and Lecture Schedule

Module No	Topic	No. of Lecture Hours	Course Outcome
1	Database Systems Concepts and Data Modeling		
1.1	Structured data, unstructured data and Information	1	
1.2	Databases and Database Users		
1.3	Data models and its Types, Schemas and Instances	1	
1.4	Three Schema Architecture	1	004
1.5	Classification of DBMS	1	CO1
1.6	Entity Relationship (ER) Model	1	
2	NOSQL Database		
2.1	NOSQL Key-Value Stores- Column-Based or Wide Column NOSQL Systems.	2	
3	Database query language		
3.1	Basic SQL- Data types	2	CO2
3.2	Types of Constraints	1	
3.3	Views	1	
3.4	Simple Queries	3	
3.5	Complex Queries	5	CO3
4	Programming Language Extension to SQL (PL/SQL)		
4.1	Control Structures	2	
4.2	PL/SQL - Cursor	2	CO4
4.3	Trigger, Function	2	004
4.4	Procedure	2	
5	Database Design Theory and Normalization: Functiona	I Dependend	ies
5.1	Functional Dependencies	1	
5.2	Normal forms based on Primary keys, 2NF	1	
5.3	3NF, Boyce Codd Normal form	1	CO5
5.4	Multivalued dependence and Fourth Normal form	1	CO5
5.5	Join dependencies and Fifth Normal Form	1	
6	Transaction, Concurrency Control, and Enterprise Arc	hitecture	
6.1	Properties of Transaction	1	COS
6.2	Two Phase Locking	1	CO6
6.3	Two tier architecture, Three Tier Architecture	1	
6.4	Database Connectivity, JDBC	1	CO7
	Total Lectures	36	

Course Designers:

- 1. K.V.UMA kvuit@tce.edu
- 2 .S. SRIDEVI sridevi@tce.edu

18ITGB0	DATA SCIENCE	Category	L	Т	Р	Credit
		GE	3	0	0	3

Preamble

Data Science is used in organizations for making better business decisions and is used in sciences to verify or disprove existing models or theories. This course will provide an overview of the wide area of data science, with a particular focus on to the tools required to store, clean, manipulate, visualize, model, and ultimately extract information from large amounts of data.

Prerequisite

Nil

Course Outcomes

On the successful completion of the course students will be able to

CO	Course Outcome Statement	Weightage***
Number		in %
CO1	Explain Data Science life cycle process.	11%
CO2	Explain different Data sampling techniques.	15%
CO3	Demonstrate Exploratory data analysis for the given dataset.	15%
CO4	Apply Data Visualisation technique for the given dataset.	5%
CO5	Demonstrate Supervised learning technique such as Decision tree, Regression .	22%
CO6	Demonstrate Unsupervised learning technique such as K Means ,Kmedoids clustering.	16%
CO7	Develop data models for any real time applications by following Data science life cycle process using Python.	16%

^{***} Weightage depends on Bloom's Level, number of contact hours,

CO Mapping with CDIO Curriculum Framework

CO	TCE	Learning Domain Level		Level	CDIO Curricular Components
#	Proficiency	Cognitive	Affective	Psychomotor	(X.Y.Z)
	Scale	_			
CO1	TPS2	Understand	Respond	Guided	1.3,2.3.2,2.3.3
				Response	
CO2	TPS2	Understand	Respond	Guided	1.3,2.3.2,2.3.3
				Response	
CO3	TPS3	Apply	Value	Mechanism	1.3,2.1,2.2.3,4.3.1,4.3.2,4.3.3,4.4
CO4	TPS3	Apply	Value	Mechanism	1.3,2.1,2.2.3,4.3.1,4.3.2,4.3.3,4.4
CO5	TPS3	Apply	Value	Mechanism	1.3,2.1,2.2.3,4.3.1,4.3.2,4.3.3,4.4
CO6	TPS3	Apply	Value	Mechanism	1.3,2.1,2.2.3,4.3.1,4.3.2,4.3.3,4.4
CO7	TPS3	Apply	Value	Mechanism	1.3,2.1,2.2.3,4.3.1,4.3.2,4.3.3,4.4

Mapping with Programme Outcomes and Programme Specific Outcomes

Cos	PO1	PO2	PO3	PO4	PO5	PO6	P07	PO8	PO9	PO10	PO11	PO12	PSO1	PSO2	PSO3
CO1	М	L											L		
CO2	М	L											L		
CO3	S	М	L		S			S	S	М			М	М	М
CO4	S	М	L		S			S	S	М			М	М	М
CO5	S	M	L		S			S	S	М			М	М	М
CO6	S	M	Ĺ		S			S	S	М			М	М	М
CO7	S	M	L		S			S	S	М		L	М	М	М

S- Strong; M-Medium; L-Low

AssessmentPattern: Cognitive Domain

	Conti	ntinuousAssessmentTests Assignment					
Cognitive Levels	1	2	3	1	2	3	Terminal Examination
Remember	20	20	20	-	-	-	20
Understand	30	30	30	-	•	-	30
Apply	50	50	50	100	100	100	50
Analyse	0	0	0	-	-	-	-
Evaluate	0	0	0	-	•	-	-
Create	0	0	0	-	-	-	-

Assessment Pattern: Psychomotor

Psychomotor Skill	Mini project /Assignment/Practical Component
Perception	-
Set	20
Guided Response	30
Mechanism	50
Complex Overt Responses	-
Adaptation	-
Origination	-

Sample Questions for Course Outcome Assessment**

Course Outcome 1 (CO1):

- 1. Describe the standard life cycle phases of the data science project.
- 2. Explain Descriptive statistics.
- 3. Explain the different types of data.

Course Outcome 2 (CO2):

- 1. Relate sampling techniques with and without replacement.
- 2. Explain the different Data collection methods.
- 3. Explain Stratified sampling with an example.

Course Outcome 3 (CO3):

- 1. Consider the following data for the attribute *age*: 13, 15,16, 16, 19, 20, 20, 21, 22, 25, 25, 25, 25, 30, 33, 35, 35, 35, 35, 36, 40, 45, 46,52, 70.

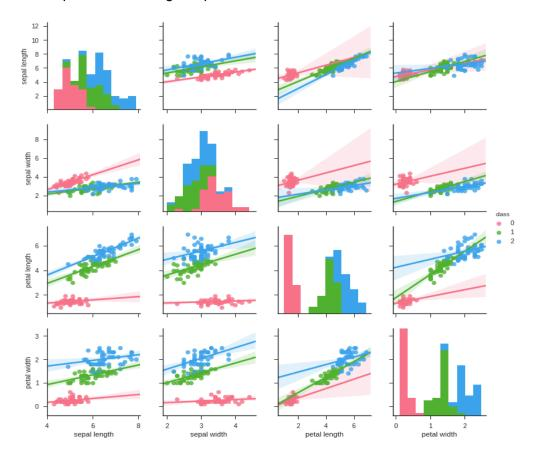
 Use min-max normalization to transform the value 35 for *age* onto the range [0.0, 1.0]. And, apply z-score normalization to transform the value 35 for *age*, where the standard deviation of *age* is 12.94 years.
- 2. Determine the use of Outlier data present in a dataset.
- 3. Suppose that the data for analysis includes the attribute age. The age values for the data tuples are 75, 63, 55, 47, 77, 48, 63, 54, 60, 38, and 54.
 - a. Find the mean, median and mid-range of the data.
 - b. Can you find (roughly) the first quartile (Q1) and the third quartile (Q3) of the data?
 - c. Comment on the data's modality (i.e., bimodal, trimodal, etc.).

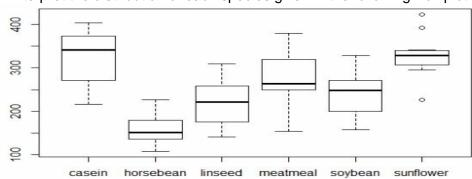
Course Outcome 4 (CO4):

1. Use scatter plot for the following hospital data and mention the relationship between the age and fat.

age	23	23	27	27	39	41	47	49	50
%fat	9.5	26.5	7.8	17.8	31.4	25.9	27.4	27.2	31.2
age	52	54	54	56	57	58	58	60	61
%fat	34.6	42.5	28.8	33.4	30.2	34.1	32.9	41.2	35.7

2. Interpret the following Pairplot of Iris dataset.





3. Interpret the distribution of each species given in the following Box plot.

Course Outcome 5 (CO5):

1. Consider the following Loan Repayment dataset that contains the whether the borrower is default or not. Classify by Decision tree algorithm.

(Hint: Discretize the Annual Income (60K to 100K as "medium" and >100K as "high")

Tid	Home Owner	Marital Status	Annual Income	Defaulted Borrower
1	Yes	Single	125K	No
2	No	Married	100K	No
3	No	Single	70K	No
4	Yes	Married	120K	No
5	No	Divorced	95K	Yes
6	No	Married	60K	No
7	Yes	Divorced	220K	No
8	No	Single	85K	Yes
9	No	Married	75K	No
10	No	Single	90K	Yes

2. Compute the value of 'Profit' attribute for the following test tuple using Naïve bayes Classification. X = (Age = Middle-aged, Competition = Yes, Type = Hardware, Profit = ?)

Age	Competition	Туре	Profit
Senior	Yes	Software	Down
Senior	No	Software	Down
Senior	No	Hardware	Down
Middle-aged	Yes	Software	Down
Middle-aged	Yes	Hardware	Down
Middle-aged	No	Hardware	Up
Middle-aged	No	Software	Up
Youth	Yes	Software	Up

Youth	No	Hardware	Up

3. Depict a predictive model using multiclass classification techniques for any real-time application.

Course Outcome 6 (CO6):

1. Cluster the following flower data set into 3 clusters. The distance function is Euclidean distance. Use K-Means algorithm to show the final three clusters

Flower No	Sepal Length	Sepal Width	Petal Length	Petal Width
1.	5.1	3.5	1.3	0.2
2.	4.6	3.1	1.4	0.2
3.	4.5	2.3	1.5	0.2
4.	7.0	3.2	1.7	0.4
5.	5.2	2.7	1.4	0.1
6.	5.7	2.8	1.5	0.3
7.	6.5	3.0	1.7	0.2
8.	6.9	3.1	1.4	0.3

- 2. Use ML technique which is used to determine the optimal value of K to perform the K-Means Clustering Algorithm.
- 3. Consider the Iris data given above. Use K-Medoid algorithm to show the final two clusters.

Course Outcome 7(CO7):

*CO6 will be assessed through Mini Project / Assignment

Guidelines for the Mini-Project:

Group formation: Students are split into project groups with around 3 members in each group. A team can execute the project using appropriate data mining algorithms and improve the efficiency of the algorithm by pre-processing methods using any of the data mining software like R tool, Rapid Miner and python etc.

At the end of the semester, the team members have to present their project, submit their report and share their lessons learnt/best practices with other teams. Some of the activities may include: (but not limited to)

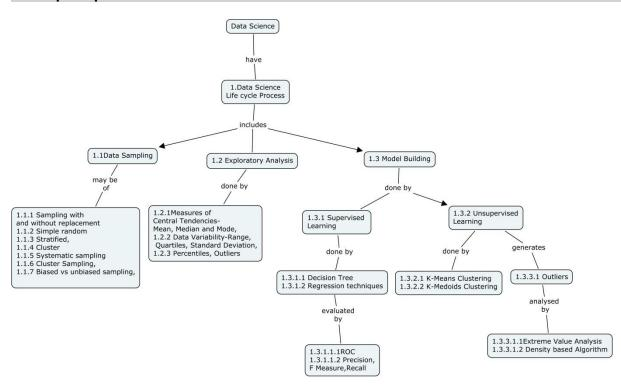
- ✓Application identification and data set collection
- ✓Selecting relevant data mining algorithm to extract knowledge from the data set
- ✓Design diagram / Data Modeling
- ✓Results and performance analysis for the chosen data mining technique
- ✓Documentation

Some of the Mini-project titles may include: (but not limited to)

- Financial Data Analysis
- Retail Industry

- Telecommunication Industry
- Biological Data Analysis
- Intrusion Detection
- Healthcare data Analysis
- Market Basket Analysis

Concept Map



Syllabus

Data Science: Data Science life cycle process. Applied statistics in business- Descriptive Statistics, Inferential Statistics. Type of Data - Quantitative vs Qualitative Data

Data Sampling: Sampling with and without replacement, Simple random, Stratified, Cluster, Systematic sampling, Cluster Sampling, Biased vs unbiased sampling, Sampling Error. Data Collection methods.

Exploratory Analysis: Measures of Central Tendencies, Mean, Median and Mode, Data Variability: Range, Quartiles, Standard Deviation, Calculating Standard Deviation-Score/Standard Score, CalculatingPercentiles, Outliers

Data visualization: Scatter plot, Line plot, Bar plot, Histogram, Box plot, Pair plot.

Supervised Learning:Decision Tree, Regression-Linear, Multiple, Logistic regression ,Naïve Bayes Classification.Receiver Operating Characteristics RoC – Metrics Precision, Recall, F Measure, Accuracy – Cross validation.

Unsupervised Learning: K-means clustering, K-Medoids Clustering.

Outlier Analysis: Extreme Value Analysis, Density based algorithm

Case Study: Churn Prediction and Air quality prediction using Python Machine learning libraries

Learning Resources

- 1.Bart Baesens, "Analytics in a Big Data World", The Essential Guide to Data Science and its Applications, , Wiley, First edition, 2014.
- 2. Samir Madhavan," Mastering python for data science", Ingram short title,2010

- 3. Douglas Montgomery ,"Applied statistics and probability for engineers" Wiley; Sixth edition, 2016.
- 4. Web Reference: https:// https://swayam.gov.in/nd1_noc19_cs59/preview Course Name: Python for Data Science

Course Contents and Lecture Schedule

Module No	Topic	No. of Lecture Hours	Course Outcome
1	Data Science		
1.1	Data Science life cycle Process	2	CO4
1.2	Applied statistics in business- Descriptive Statistics, Inferential Statistics.	1	CO1
1.3	Type of Data - Quantitative vs Qualitative Data	1	
2.	Data Sampling		
2.1	Sampling with and without replacement	1	
2.2	Simple random, Stratified, Cluster, Systematic sampling, Cluster Sampling	1	CO2
2.3	Biased vs unbiased sampling	1	
2.4	Sampling Error	1	
2.5	Data Collection methods.	1	
3.	Exploratory Analysis		
3.1	Measures of Central Tendencies, Mean, Median and Mode	1	
3.2	Data Variability: Range, Quartiles, Standard Deviation, Calculating Standard Deviation-Score/Standard Score,	2	CO3
3.3	Calculating Percentiles, Outliers	2	
4	Data visualization		
4.1	Scatter plot, Line plot, Bar plot, Histogram, Box plot, Pair plot.	2	CO4
5.	Supervised Learning		
5.1	Decision Tree	2	
5.2	Regression- Linear, Multiple, Logistic regression	3	CO5
5.3	Naïve Bayes Classification	1	
5.4	Receiver Operating Characteristics RoC – Metrics Precision, Recall, F Measure, Accuracy – Cross validation	2	
6	Unsupervised Learning		
6.1	K-means clustering	2	
6.2	K-Medoids Clustering.	2	
7.	Outlier Analysis		CO6
7.1	Extreme Value Analysis, Density based algorithm	2	
8	Case Study		

8.1	Python Machine learning libraries	3	CO7
8.2	Churn Prediction and Air quality prediction	3	
	Total	36	

Course Designers:

- 1. K.V.UMA kvuit@tce.edu
- 2 .S. KARTHIGAskait@tce.edu

18ITGC0	Object Oriented Programming with	Category	L	Т	Р	Credit
	Java	GE	3	0	0	3

Preamble

This course aims to provide students with broad theoretical and practical skills in inobject oriented programming. This course focus on various OOP concepts like Class, Object, Encapsulation, Inheritance and Polymorphism. It also focuses on various libraries & Swing for programming an interactive real world application.

Prerequisite

None

Course Outcomes

On successful completion of the course, students will be able to

Cours	se Outcomes	Weightage*** in %
CO1	Use programming constructs like Data types, Control structures, looping statements	16
CO2	Construct object-oriented programs for the given scenario using object oriented concepts like abstraction, encapsulation, polymorphism and inheritance.	17
СОЗ	Apply JAR, package, and exception handling mechanism for the given problem.	17
CO4	Implement various libraries like String, I/O, Collection classes and JDBC	16
CO5	Develop interactive, user friendly software for real world applications using swing and Event Handling	17
CO6	Construct Java based solutions for various domain areas.	17

CO Mapping with CDIO Curriculum Framework

CO	TCE	Learning D	omain Leve	el	CDIO Curricular Components
#	Proficiency Scale	Cognitive	Affective	Psychomotor	(X.Y.Z)
CO1	TPS3	Apply	Value	Mechanism	1.2, 2.1.1, 2.1.2,2.1.5
CO2	TPS3	Apply	Value	Mechanism	1.2, 2.1.1, 2.1.2,2.1.5
CO3	TPS3	Apply	Value	Mechanism	1.2, 2.1.1, 2.1.2,2.1.5
CO4	TPS3	Apply	Value	Mechanism	1.2, 2.1.1, 2.1.2,2.1.5
CO5	TPS3	Apply	Value	Mechanism	1.2, 2.1.1, 2.1.2,2.1.5
CO6	TPS3	Apply	Value	Mechanism	1.2, 2.1.1, 2.1.2,2.1.5,2.4.3, ,2.4.6, 2.5.1,3.1.1,3.2.1-3.2.6, 4.4.1,4.5.1

Mapping with Programme Outcomes and Programme Specific Outcomes

Cos	PO1	PO2	PO3	PO4	PO5	PO6	P07	PO8	PO9	PO10	PO11	PO12	PSO1	PSO2	PSO3
CO1	М	L	L		L			М				М	L	L	
CO2	М	L	L		L			М				М	L	L	
CO3	М	L	L		L			М				М	L	L	
CO4	S	М	L		S			М				М	S	S	М
CO5	S	М	L		S			S	S	S		S	S	S	М
CO6	S	М	L		S			S	S	S		S	S	S	М

S- Strong; M-Medium; L-Low

Assessment Pattern: Cognitive Domain

Cognitive Levels	Continu	ontinuous Assessment Tests			ssignme	Terminal Examination	
	1	2	3	1	2	3	
Remember	20	20	20	-	-	-	20
Understand	30	30	20	-	-	-	20
Apply	50	50	60	100	100	100	60
Analyze	0	0	0	-	-	1	-
Evaluate	0	0	0	-	-	-	-
Create	0	0	0	-	-	-	-

Assessment Pattern: Psychomotor

Assessment Fattern. Psycholiotor	
Psychomotor Skill Perception	Mini project /Assignment/Practical Component
·	
Set	-
Guided Response	-
Mechanism	-
Complex Overt Responses	-
Adaptation	-
Origination	-

CO6 is assessed through Mini Project

Mini Project Details:

- 1. Group formation: Students are split into project groups
- 2. Identify a suitable problem from various domain areas.
- 3. Select suitable java concepts
- 4. Identify appropriate library classes.
- 5. Implement and submit the results and findings.

Course Level Assessment Questions

Course Outcome 1 (CO1):

- 1. Explain about the benefits of Object oriented Programming.
- 2. Write a Java program to create 2 two-dimensional arrays which hold numbers. Write a method which takes the arrays as arguments to perform matrix multiplication.

Course Outcome 2 (CO2):

- 1. Write a Java Program to implement multilevel inheritance for the following classes: Project, Task and Module. Assume the data members and methods used.
- 3. Write a java program to create an abstract class named Shape that contains two integers and an empty method named printArea(). Provide three classes named Rectangle, Triangle and Circle such that each one of the classes extends the class Shape. Each one of the classes contain only the method printArea() that prints the area of the given shape.
- 4. Illustrate compile time and runtime polymorphism for employee management system using a java program.
- 5. Discuss the ways of implementing interface with example program.

Course Outcome 3 (CO3):

- 1. Illustrate the following exceptions with a sample program and handle it using try with multiple catch.
 - Number Format Exception
 - Array Index Out of Bounds Exception
 - Arithmetic Exception
- 2. Differentiate checked exception from unchecked exception.
- 3. Write a Java program to create a package which has classes and methods to read Student Admission details.

Course Outcome 4 (CO4):

- 1. Create any 3 collections for different types of books. Find the name of the book based on the given id. Generate the bill for the purchased books.
- 2. List out various Collection Interfaces.
- 3. Write a Java Program to Copy the file contents from one to another.
- 4. Identify the suitable collection for storing the student name (inclusive of duplicates) in the random order. Perform the following operations.

Display the student name without duplicate

Arrange the name in ascending order

Count the number of students with duplicate

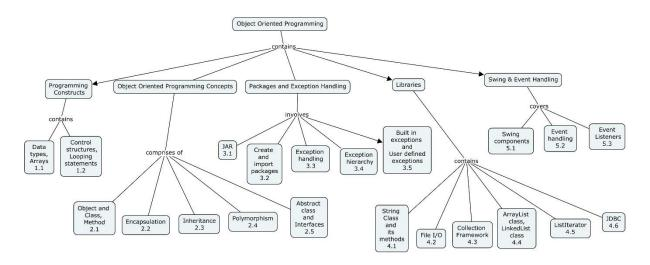
Remove the student whose index is at '5'

Identify any three levels of logs for electrical billing application. Write a program to generate it and store it in a file.

Course Outcome 5 (CO5):

- 1. Design and develop an application for bill calculation of a book shop using swing with events.
- 2. Write an applet to perform the 4 basic arithmetic operations as buttons in a form accepting two integers in text boxes and display their result.
- 3. List out any four Listener Interfaces in Event Handling.
- 4. Recall the syntax of different layouts in swing handling.
- 5. Write a java program that simulates a traffic signal. The program lets the user select one of three lights: red, yellow, or green with radio buttons. On selecting a button, an appropriate message with "stop" or "ready" or "go" should appear above the buttons in a selected color. Initially there is no message shown.

Concept Map



Syllabus

Programming Constructs: Data types, Arrays, Control structures, Looping statements,

Object Oriented Programming Concepts: Object and Class, Method, Encapsulation, Inheritance, Polymorphism, Abstract class and Interfaces

Packages and Exception Handling: JAR, Create and import packages, Exception handling, Exception hierarchy, Built in exceptions and User defined exceptions

Libraries: String Class and its methods, File I/O, Collection Framework-ArrayListclass,LinkedListclass,ListIterator,JDBC

Swing & Event Handling: Swing components, Eventhandling, Event Listeners

Text Books

• Herbert Schildt, "Java: The Complete Reference", McGraw-Hill. Ninth Edition, 2014.

References

- Paul Deitel and Harvey Deitel, "Java How to Program (Early Objects)", Pearson, Eleventh Edition, 2017.
- E.Balagurusamy, "Programming with Java", McGraw-Hill, Fifth Edition, 2014.
- Kathy Sierra, "Head First Java", Shroff publications, Second edition, 2005.
- Cay S. Horstmann and Gary Cornell, "Core Java, Volume I Fundamentals", Prentice Hall, Ninth Edition, 2013.
- Cay S. Horstmann and Gary Cornell, "Core Java, Volume II Advanced Features : 2", Prentice Hall, Eleventh Edition, 2018.

Course Contents and Lecture Schedule

Module No	Торіс	No. of Lecture Hours	Course outcome
1	Programming Constructs		
1.1	Data types, Arrays	2	CO1
1.2	Control structures, Looping statements	2	
2	Object Oriented Programming Concepts		
2.1	Object and Class, Method	2	CO2
2.2	Encapsulation	2	
2.3	Inheritance	2	
2.4	Polymorphism	2	
2.5	Abstract class and Interfaces	2	
3	Packages and Exception Handling		
3.1	JAR	2	CO3
3.2	Create and import packages	2	
3.3	Exception handling	2	
3.4	Exception hierarchy	1	
3.5	Built in exceptions and User defined exceptions	2	
4	Libraries		
4.1	String Class and its methods	1	CO4
4.2	File I/O	1	
4.3	Collection Framework	2	
4.4	ArrayListclass,LinkedList class	2	
4.5	ListIterator	1	
4.6	JDBC	2	
5	Swing & Event Handling		
5.1	Swing components	1	CO5
5.2	Event handling	2	
5.3	Event Listeners	1	
	Total Lectures	36	

Course Designers

- 1. Ms.C.V.Nisha Angeline cvnait@tce.edu
- 2. Mr.M.Manikandakumar mmrit@tce.edu

18ITGDO	SOFTWARE ENGINEERING	Category	L	Т	Р	Credit
		GE	3	0	0	3

Preamble

The course highlights the application of systematic, disciplined, quantifiable approach to the development, operation and maintenance of software. Aims to impart knowledge on the basic principles, concepts and standard practices of software lifecycle process. The course also enables the students to acquire team building and managerial skills through team project activities using agile practices

Prerequisite

NIL

Course Outcomes

On the successful completion of the course students will be able to

CO Number	Course Outcome Statement	Weightage*** in %
CO1	Compare various software process models and Devops practices.	16
CO2	Identify functional and non-functional requirements for any given problem and document it systematically.	16
CO3	Prepare design documents with standards for any given user requirements.	25
CO4	Build optimal test cases using appropriate testing techniques.	22
CO5	Illustrate the benefits upon usage of version controlling and tracking mechanisms in software development	11
CO6	Develop an application using software engineering best practices and standards.	10

CO Mapping with CDIO Curriculum Framework

OO 1111	Co mapping with oblo curriculum ramework												
CO	TCE	Learr	ning Domair	n Level	CDIO Curricular Components								
#	Proficiency	Cognitive	Affective	Psychomotor	(X.Y.Z)								
	Scale												
CO1	TPS2	Understand	Respond	Guided	1.2,2.3.1,2.3.2								
				Response									
CO2	TPS3	Apply	Value	Mechanism	1.2,2.3.1,2.3.2,2.3.3,2.3.4,3.1.4,								
					3.1.5								
CO3	TPS3	Apply	Value	Mechanism	1.2,2.3.1,2.3.2,2.3.3,2.3.4,3.2.3,								
					4.4.1, 4.4.2								
CO4	TPS3	Apply	Value	Mechanism	1.2,2.3.1,2.3.2,2.3.3,2.3.4,4.4.1,								
					4.4.2 4.5.5								
CO5	TPS2	Understand	Respond	Guided	1.2,4.3.4								
			-	Response									
CO6	TPS3	Apply	Value	Mechanism	1.2,2.1.1,2.1.4,3.1,4.5.1								

Mapping with Programme Outcomes and Programme Specific Outcomes

	mapping with Frogramme Outcomes and Frogramme Opecine Outcomes														
Cos	PO1	PO2	PO3	PO4	PO5	PO6	PO7	PO8	PO9	PO10	PO11	PO12	PSO1	PSO2	PSO3
CO1	М	L				М		L	S	S			L	L	М
CO2	S	М	L		М				S	S			М	L	М
CO3	S	М	L		S								М	L	
CO4	S	М	L										М		
CO5	М	L											٦		
CO6	S	М	L						S	S	S	М	М		S

S- Strong; M-Medium; L-Low

Assessment	Pattern: (Cognitive	Domain					
Cognitive	As	Continu ssessme			Assignme	Terminal		
Levels	1	2	3	1	2	3	Examinati	
							on	
Remember	20	20	20	-	-	-	10	
Understand	40	30	30	-	-	-	30	
Apply	40	50	50	100	100	100	60	
Analyse	-	-	-	-	-	-	-	
Evaluate	-	-	-	-	-	-	-	
Create	-	-	-	-	-	-	-	

Assessment Pattern: Psychomotor									
Psychomotor Skill	Miniproject /Assignment/Practical Component								
Perception	-								
Set	-								
Guided Response	-								
Mechanism	100								
Complex Overt Responses	-								
Adaptation	-								
Origination	-								

Sample Questions for Course Outcome Assessment**

Course Outcome 1(CO1):

- 1. Define Software Engineering.
- 2. Explain the pros and cons of Waterfall model and spiral model with diagram.
- 3. Discuss Kanban- agile software development methodology in detail.

Course Outcome 2(CO2):

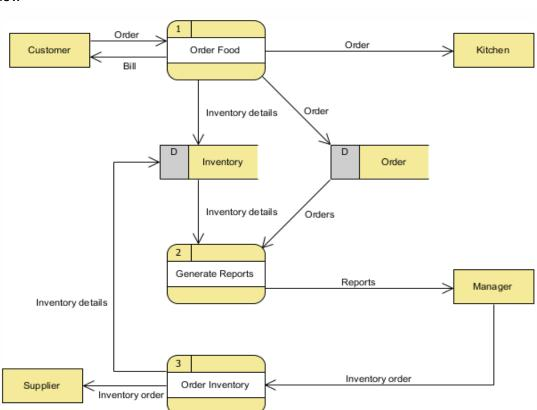
Scenario:1 With the advancement of technology, Company ABC has agreed to develop the Web portal for the Hospital XYZ. Mutual agreement has been drawn to address the following requirements: Software has to maintain and manage all patient records. It needs to give results for patient and physician queries like past treatment undergone, lab reports, medical prescription, etc. using patient identification number. Patient can make appointments with his physicians or doctors online. And also the system should send reminder to the patients for periodic check-ups. Hospital makes billing for patient and it can be settled through Mediclaim policy issued by insurance company PQRS.

Considering the above scenario,

- 1. Prepare a FR and NFR document for the system.
- 2. Draw Use case diagram with appropriate notations.
- 3. Identify features and sequence of activities required and depict them using User story map

Course Outcome 3(CO3):

- 1. Draw the following Data Flow Diagrams for the Scenario 1
 - Level 0 DFD
 - Level 1 DFD
 - Level 2 DFD



2. Describe the given Data Flow Diagram w.r.t its notations, entities, processes and data flow

3. For the given **Scenario 1**, draw class diagram, activity and sequence diagrams

Course Outcome 4 (CO4):

- 1. Explain the various types of black-box testing methods.
- 2. A program specs state the following for an input field: The program shall accept an input value of 4 digit integer equal or greater than 2000 and less than or equal 8000. Determine the test cases using
 - (i) Equivalence class partitioning.
 - (ii) Boundary Value Analysis.
- 3. Show the proper pseudo-code and generate test cases for simple subtraction.

Course Outcome 5 (CO5):

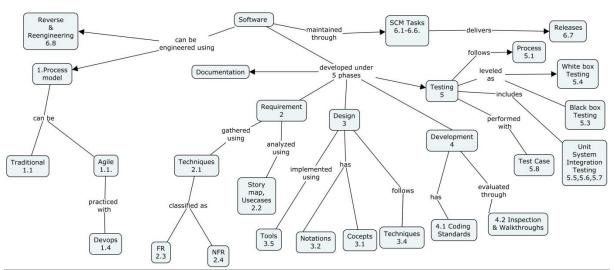
- 1. Describe the tasks involved in Software Configuration management
- 2. Define version control
- 3. Differentiate reverse engineering and reengineering concepts

Course Outcome 6(CO6):

CO6 would be evaluated through Mini-project that may include but not limited to the following topics

- 1. Health Monitoring System
- 2. Smart City Applications
- 3. Farmer support system
- 4. Vehicle Tracking System

Concept Map



Syllabus

Software Process: Traditional Process Models Vs Agile Process model, Software Quality Attributes, Roles and responsibilities of software project manager, Devops-lifecycle process, principles and practices.

Software Requirements Analysis: Requirement Gathering techniques – User story map - Functional Requirements - Non-functional Requirements, Use Cases – Documentation.

Software Design: Design concepts, Design notations, Design techniques-UML diagrams, Data Flow Diagrams, Design guidelines, Design Tools, Documentation.

Software Development: Coding standards, code inspection, reviews and walkthroughs.

Software Testing: Testing process, Testing levels- Black box testing, White box testing, Unit testing, Integration testing, System testing, Test case generation.

Software Configuration and maintenance Management: Tasks- version control- tracking-VC tools-Git, CVS, Monotone, Bazaar- software release and maintenance, reverse engineering and reengineering.

Learning Resources

- 1. Pankaj Jalote, "An Integrated Approach to Software Engineering", Narosa Publishing House, 3rd edition, 2014.
- 2. Roger S.Pressman, "Software Engineering A Practitioner's Approach', McGraw Hill, 6th edition, 2014.3.
- 3. Agile Project Management: Creating Innovative Products (2nd Edition) 2nd Edition by <u>Jim Highsmith</u>.
- 4. P. Bourque and R.E. Fairley, eds., *Guide to the Software Engineering Body of Knowledge, Version 3.0*, IEEE Computer Society, 2014; www.swebok.org.
- 5. https://cloudacademy.com/blog/introduction-to-devops/
- 6. https://www.edx.org/learn/software-engineering/

Course	Contents	and Lac	tura Sch	alubar
COLLICE	C.OHIPHIS	ano i ec	THE 501	16(11116

Journey C	Ocurse Contents and Ecotare Contents										
Module	Topic	No. of	Course								
No.		Hours	Outcome								
1.	Software Process										
1.1	Traditional Process Models Vs Agile Process model	2	CO1								
1.2	Software Quality Attributes	1									
1.3	Roles and responsibilities of software project manager										
1.4	Devops-lifecycle process	2									
1.5	Devops principles and practices	1									
2	Software Requirements Analysis										

2.1	Requirement Gathering techniques	1	CO2,CO6
2.2	User story map	1	,
2.3	Functional Requirements	1	
2.4	Non-functional Requirements	1	
2.5	Use Cases	1	
2.6	Documentation	1	
3	Software Design		
3.1	Design concepts	1	CO3
3.2	Design notations	1	
3.3	Design techniques	4	CO3,CO6
3.4	Design guidelines	1	
3.5	Design Tools	2	
3.6	Documentation		
4.	Software Development		
4.1	Coding standards	1	CO6
4.2	code inspection ,reviews and walkthroughs	1	
5.	Software Testing		
5.1	Testing process	1	CO4
5.2	Testing levels		
5.3	Black box testing	1	
5.4	White box testing	1	
5.5	Unit testing	1	
5.6	Integration testing	1	
5.7	System testing	1	
5.8	Test Case generation	2	CO4,CO6
6	Software Configuration and maintenance manage	ement	
6.1	Tasks	1	CO5
6.2	version control		
6.3	tracking	1	
6.4	Software release and maintenance	1	
6.5	Reverse engineering and reengineering.	1	
	Total Lectures	36	

Course Designers: 1. Santhiya.C

santhiya.c@gmail.com spmit@tce.edu

2. Pudumalar.S

18ITGE0	CLOUD TECHNOLOGIES	Category	L	Т	Р	Credit
		GE	3	0	0	3

Preamble

Cloud technologies are pervasive, touching our daily lives whenever accessing the World Wide Web, a mobile app, or making retail. The objective of this course is to provide a comprehensive study of cloud concepts and capabilities across the various cloud service models. The students will able to apply principles of best practice in cloud application design and management through the study of the state-of –the –art solutions for cloud computing developed by Google, Amazon, Microsoft, Yahoo etc.

Prerequisite

NIL

Course Outcomes

On the successful completion of the course students will be able to

CO	Course Outcome Statement	Weightage***
Number		in %
CO1	Explain the core concepts behind the cloud computing paradigm	19
CO2	Discuss the virtualization and their role in enabling the cloud system model	17
CO3	Make use of the appropriate cloud service model for a given application	17
CO4	Utilize the fundamental concepts of cloud storage such as Amazon S3 for the real time application	14
CO5	Choose the appropriate infrastructure to solve the core issues such as resource provisioning and managing SLAs	19
CO6	Deploy applications over commercial cloud computing infrastructures such Amazon Web services, Google App Engine	14

CO Mapping with CDIO Curriculum Framework

CO	TCE	Learr	ning Domair	n Level	CDIO Curricular Components
#	Proficiency Scale	Cognitive	e Affective Psychomoto		(X.Y.Z)
CO1	TPS2	Understand	Respond	Guided Response	1.3, 2.3.1,3.2.3
CO2	TPS2	Understand	Respond	Guided Response	1.3, 2.3.1, 3.2.3
CO3	TPS3	Apply	Value	Mechanism	1.3, 2.4.5, 2.4.6, 2.5.1, 3.1.1, 3.2.1 – 3.2.6, 4.5.3, 4.5.5
CO4	TPS3	Apply	Value	Mechanism	1.3, 2.4.5, 2.4.6, 2.5.1, 3.1.1, 3.2.1 – 3.2.6, 4.5.3, 4.5.5
CO5	TPS3	Apply	Value	Mechanism	1.3, 2.4.5, 2.4.6, 2.5.1, 3.1.1, 3.2.1 – 3.2.6, 4.5.3, 4.5.5
CO6	TPS3	Apply	Value	Mechanism	1.3, 2.4.5, 2.4.6, 2.5.1, 3.1.1, 3.2.1 – 3.2.6, 4.5.3, 4.5.5

Mapping with Programme Outcomes and Programme Specific Outcomes

Со	РО	PS	PS	PS											
s	1	2	3	4	5	6	7	8	9	10	11	12	O1	O2	O3
CO 1	М	L											L		
CO 2	М	L			L								L		
CO 3	S	М	L			L			М	L	М	М	М	┙	М
CO 4	S	М	L		L				L	М		М	М	L	L
CO 5	S	М	L		М	L			L	М	М	М	М	М	М
CO 6	S	М	L		L	М		L	М	М	М	М	М	М	М

S- Strong; M-Medium; L-Low

AssessmentP	Pattern: Co	ognitive D	omain					
Cognitive	As	Continuo sessment			Assignm	Terminal		
Levels	1	2	3	1	2	3	Examinati	
							on	
Remember	30	20	10	-	-	-	10	
Understand	30	30	30	-	-	-	30	
Apply	40	50	60	100	100	100	60	
Analyse	0	0	0	-	-	-	-	
Evaluate	0	0	0	-	-	-	-	
Create	0	0	0	-	-	-	-	

Assessment Pattern: Psychomotor							
Psychomotor Skill	Miniproject/Assignment/Practical Component						
Perception	-						
Set	-						
Guided Response	20						
Mechanism	80						
Complex Overt Responses	-						
Adaptation	-						
Origination	-						

Sample Questions for Course Outcome Assessment

Course Outcome 1(CO1):

- 1. Compare between cloud and On-premise computing.
- 2. Explain the layers of Paas Architecture.
- 3. List the Platforms that are used for large-scale Cloud Computing.

Course Outcome 2(CO2):

- 1. Explain VM Cloning.
- 2. List the key components of VM infrastructure.
- 3. State the main components of Vcenter Server Architecture.

Course Outcome 3(CO3):

- 1. Select the essential things that must be followed before going to cloud computing platform.
- 2. Identify the various modes for Implementing laas Strategy in cloud.
- 3. Model a cloud computing which will have a best system integrator.

Course Outcome 4 (CO4):

- 1. Compare and contrast various storage architectures of cloud.
- 2. Apply security strategies for the given cloud architecture.
- 3. Interpret the security criteria for building internal cloud.

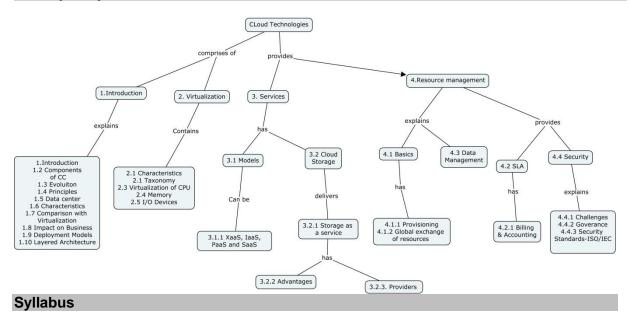
Course Outcome 5 (CO5):

- 1. Develop an internal cloud platform which satisfies win-win approach for both customer and developer.
- 2. Plan and deliver a best SLA strategy for your client.
- 3. Identify which type of resource provisioning is needed for a given demand.

Course Outcome 6(CO6):

- You have a distributed application that periodically processes large volumes of data across multiple Amazon EC2 Instances. The application is designed to recover gracefully from Amazon EC2 instance failures. You are required to accomplish this task in the most cost effective way. Choose the best type of instances which meets your requirement and justify.
- 2. Develop a cloud environment in which you will optimize the availability of your application.
- 3. Select the best strategy for transporting the application data to the cloud environment.

Concept Map



Introduction to Cloud Computing: Introduction – Component of CC – Evolution of cloud computing- Underlying principles of Parallel and Distributed computing-Data center-Cloud characteristics-Comparing CC with Virtualization, Impact of CC on Business –Cloud Deployment Models, Layered Cloud Architecture Development.

Virtualization: Characteristics, Taxonomy, Virtualization of CPU, Memory, I/O Devices, Pros &Cons. **Case study**: Xen, KVM, VMware, and Microsoft Hyper-V.

Cloud computing Services: Cloud Service Models - XaaS, IaaS, PaaS and SaaS.Cloud Storage- Storage as Service-Advantages of cloud storage-Cloud storage providers-S3.

Resource management and security in cloud: Introduction—Resource Provisioning—Global Exchange of Cloud Resources — Service Level Agreements (SLAs), Billing & Accounting, Managing Data- Security Overview — Cloud Security Challenges — Security Governance — Security Standards-ISO/IEC Standards

Case Study – Cloud Platforms- Megdhoot-Amazon AWS, Google App Engine, Microsoft Azure, Cloud Software Environments - CloudSim

Learning Resources

- 1. RajkumarBuyya , James Broberg, AndrzejGoscinski: Cloud Computing Principles and Paradigms, Willey 2014.
- RajkumarBuyya, Christian Vacchiola, S.ThamaraiSelvi "Mastering Cloud Computing", McGraw Hill, 2013.
- 3. Anthony T. Velte, Toby J. Velte, Robert Elsenpeter ,Cloud Computing: A Practical Approach, , McGraw Fill, 2010.
- 4. ArshadeepBahga, Vijay Madisetti, Cloud Computing, A Hands on approach, University Press.
- 5. Barrie Sosinsky, Cloud Computing Bible, Wiley Publishers, 2010.

Course C	ontents and Lecture Schedule		
Module	Topic	No. of	Course
No.		Hours	Outcome
1.	Introduction to Cloud Computing		
1.1	Introduction	2	CO1
1.2	Component of CC		
1.3	Evolution of cloud computing		
1.4	Underlying principles of Parallel and Distributed computing	1	CO1
1.5	Data center	1	CO1
1.6	Cloud characteristics	1	CO1
1.7	Comparing CC with Virtualization		
1.8	Impact of CC on Business		
1.9	Cloud Deployment Models	1	CO1
1.10	Layered Cloud Architecture Development	1	
2	Virtualization		
2.1	Characteristics	1	CO2
2.2	Taxonomy		
2.3	Virtualization of CPU	1	
2.4	Memory	1	
2.5	I/O Devices	1	
2.6	Pros &Cons		
	Case study: Xen, KVM, VMware, and Microsoft	2	CO2
	Hyper-V		
3	Cloud computing Services		
3.1	Cloud Service Models	2	CO3
3.1.1	XaaS, laaS, PaaS and SaaS	4	
3.2	Cloud storage	1	CO4
3.2.1	Storage as Service	1	
3.2.2	Advantages of cloud storage	1	
3.2.3	Cloud storage providers-S3	2	
4	Resource management and security in cloud		

4.1	Introduction	1	CO5
4.1.1	Resource Provisioning		
4.1.2	Global Exchange of Cloud Resources	1	CO5
4.2	Service Level Agreements (SLAs)	2	
4.2.1	Billing & Accounting		
4.3	Managing Data	1	
4.4	Security Overview		
4.4.1	Cloud Security Challenges	1	
4.4.2	Security Governance	1	CO5
4.4.3	Security Standards-ISO/IEC Standards		
	Case Study - Cloud Platforms ,Megdhoot ,Amazon	5	CO6
	AWS, Google App Engine, Microsoft Azure, Cloud		
	Software Environments - CloudSim		
	Total Lectures	36	

Course Designers:
1. Dr.S.Padmavathi spmcse@tce.edu

csit@tce.edu 2. Mrs.C.Santhiya

18ITGF0	Assistive Technology	Category	L	Т	Р	Credit
	,	GE	3	0	0	3

Preamble

This course gives the design and evaluation of Assistive Technologies with ethics, policies. It covers the attributes of many impairments and assisting or enabling technologies currently use. It's a course to design, prototype and evaluate the assistance with new/existing devices. Bridging the gap between people and assistive devices develop the client centred projects for various disability in the society.

Prerequisite

Nil

Course Outcomes

On the successful completion of the course students will be able to

CO	Course Outcome Statement	Weightage
Number		in %
CO1	Fundamentals of disability, communicating with the disability people and their needs	20
CO2	Understand the existing devices and technology used to assist the disability people	20
CO3	Analyse the gap between people and devices,	12
CO4	Finding the issues in Human Interface Design, Product idea, physical and cognitive impairments	14
CO5	Client Centred Design for various disabilities	10
CO6	Case studies for various disabilities design/modify/fabricate/devices to assist the people based on their needs	24

^{***} Weightage depends on Bloom's Level, number of contact hours,

CO Mapping with CDIO Curriculum Framework

0 0 1110	Co mapping wan object carried and i ramoners										
CO	TCE	Learr	ning Domair	n Level	CDIO Curricular Components						
#	Proficiency	Cognitive	Affective	Psychomotor	(X.Y.Z)						
	Scale			•							
CO1	TSP2	Understand	Respond		1.2,2.3.1,2.3.2						
CO2	TSP2	Understand	Respond		1.2, 2.2, 2.3.1, 2.3.2, 3.1.4,						
					3.1.5						
CO3	TSP3	Apply	Value		1.2, 2.2, 2.3.1, 2.3.2, 3.1.4,						
					3.1.5						
CO4	TSP3	Apply	Value		1.2, 2.3.1, 2.3.2, 2.3.3, 4.4.1,						
					4.5.3, 4.5.5						
CO5	TSP4	Analyse	Organise		1.2, 4.3.4, 4.6.1						
CO6	TSP4	Analyse	Organise		1.2, 4.3.4, 4.5.3, 4.5.6, 4.6.1						
		c.iy 00	J. 3311100		,,,,						

Mapping with Programme Outcomes and Programme Specific Outcomes

COs	PO1	PO2	PO3	PO4	PO5	PO6	PO7	PO8	PO9	PO10	PO11	PO12	PSO1	PSO2	PSO3
CO1	M	L										L	L		L
CO2	M	Г										М	L		L
CO3	S	M	L									М	М		L
CO4	S	М	┙		L							S	М	L	L
CO5	S	S	М	┙	لـ			لـ	М			S	S	لــ	М
CO6	S	S	М	┙	М	S	М	М	М	М		S	S	S	М

S- Strong; M-Medium; L-Low

Assessment Pattern: Cognitive Domain

Cognitive Levels	Continuo	tinuous Assessment			signm	Terminal Examination	
Leveis	1	2	3	1	2	3	Examination
Remember	20	10	10	-	-	-	10
Understand	30	30	20	20	-	-	20
Apply	50	40	40	40	50	50	40
Analyse		20	30	40	50	50	30
Evaluate							
Create							

Assessment Pattern: Psychomotor

Psychomotor Skill	Mini project /Practical Component/Observation
Perception	-
Set	-
Guided Response	-
Mechanism	-
Complex Overt Responses	-
Adaptation	-
Origination	-

Sample Questions for Course Outcome Assessment**

Course Outcome 1 (CO1)

- 1. Discuss the first language exceptions for ability people
- 3. Discuss the workplace disablity etiquetee
- 4. Describe the key elements of inclusive culture

Course Outcome 2 (CO2)

- 1. Explain about IDEA (Individual with Disability Education Act)
- 2. Discuss the features of Smart Beetle device for visually challenging people
- 3. Discribe the purpose of mousekeys

Course Outcome 3 (CO3)

- 1. Illustrate the barriers faced by ability people and WHO initiatives
- 2. Show the High Tech Environment Assistive Technology for ability people
- 3. Illustrate Disability Theology with respect to Moral, Medical, Human, Social and econmic model

Course Outcome 4 (CO4)

- 1. Illustrate orthotics and prosthetics devices with diagram
- 2. List the accessability desing aspects for ability people
- 3. Illustrate the working of Augmentative Communication devices in detail

Course Outcome 5 (CO5)

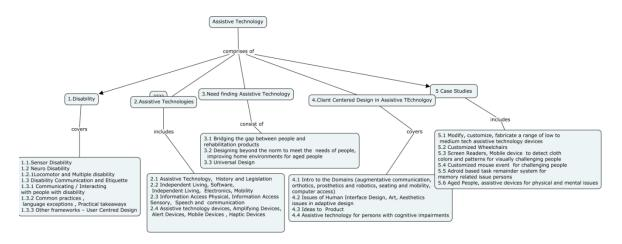
- 1. Discover the Enhancement needed for wheel chiar based on environment factors
- 2. Analyse screen readers in the maket and discss its design issues
- 3. Compare cognitive and physical imparments

Course Outcome 6 (CO6)

1. Discover the mouse event for challenging people to control the mouse with eyes

- 2. Experiment new app to give remainders for aged people with memory issue
- 3. Experiment mobile device to detect cloth colors and patterns for visually challenging people

Concept Map



Syllabus

Disabilities – Sensor Disabilities – Neurodevelopmental Disabilities – Locomotors and Multiple Disabilities **Disability Communication and Etiquette** – Communicating / Interacting with people with disability – Common practices – people-first language exceptions – Practical takeaways – other frameworks – User Centered Design

Assistive Technology - History and Legislation – Independent Living – Software, Independent Living - Electronics – Mobility – Information Access Physical – Information Access – Sensory – Speech and communication – Assistive technology devices – Amplifying Devices – Alert Devices – Mobile Devices - Haptic Devices

Need finding and Assistive Technology – Bridging the gap between people and rehabilitation products – Designing beyond the norm to meet the needs of people- improving home environments for aged people

Client-centered design in Assistive Technology - Intro to the Domains (augmentative communication, orthotics, prosthetics and robotics, seating and mobility, computer access,) - Issues of Human Interface Design - Art, Aesthetics issues in adaptive design -Ideas to Product - Assistive technology for persons with cognitive impairments

Case Studies - Modify, customize, fabricate a range of low to medium tech assistive technology devices – Customized Wheelchairs – Screen Readers - Mobile device to detect cloth colors and patterns for visually challenging people – Customized mouse event for challenging people to control the mouse with eyes – Android-based task-reminder and sequencing system for a person with a brain injury causing deficits in working memory- Aged People – assistive devices for physical and mental issues

Learning Resources

- 1. Cook, Albert M., and Jan Miller Polgar. *Cook & Hussey's Assistive Technologies: Principles and Practice*. 3rd ed. Mosby Elsevier, 2007. ISBN: 9780323039079.
- 2. Bryant, D. P. & Bryant, B. R. (2012). Assistive technology for people with disabilities. Upper Saddle River, New York: Pearson

Course Contents and Lecture Schedule

Module	Topic	No. of	СО
No.		Lecture	
		Hours	
1	Disabilities		
1.1	Sensor Disabilities	1	
1.2	Neurodevelopmental Disabilities , Locomotors and Multiple	2	
1.3	Disability Communication and Etiquette	1	
1.3.1	Communicating / Interacting with people with disability	1	CO1
1.3.2	Common practices , people-first language exceptions , Practical takeaways	1	
1.3.3	Other frameworks – User Centred Design	1	
2	Assistive Technology		
2.1	Assistive Technology, History and Legislation	2	
2.2	Independent Living, Software, Independent Living, Electronics, Mobility	2	
2.3	Information Access Physical, Information Access Sensory, Speech and communication	2	CO2
2.4	Assistive technology devices, Amplifying Devices, Alert Devices, Mobile Devices, Haptic Devices	2	
3	Need finding and Assistive Technology		
3.1	Bridging the gap between people and rehabilitation products	2	CO3
3.2	Designing beyond the norm to meet the needs of people, improving home environments for aged people	2	
3.3	Universal Design	2	CO4
4	Client-cantered design in Assistive Technology		
4.1	Intro to the Domains (augmentative communication, orthotics, prosthetics and robotics, seating and mobility, computer access)	2	CO4
4.2	Issues of Human Interface Design, Art, Aesthetics issues in adaptive design	1	CO5
4.3	Ideas to Product	1	
4.4	Assistive technology for persons with cognitive impairments	2	
5	Case Studies		
5.1	Modify, customize, fabricate a range of low to medium tech assistive technology devices	1	
5.2	Customized Wheelchairs	1	1
5.3	Screen Readers, Mobile device to detect cloth colors and patterns for visually challenging people	2	000
5.4	Customized mouse event for challenging people to control the mouse with eyes	1	CO6
5.5	Android-based task-reminder and sequencing system for a person with a brain injury causing deficits in working memory	1	1
5.6	Aged People, assistive devices for physical and mental issues	3	1
3.0	Total Hours	36	

Course Designers

Dr.D.Tamilselvi Mrs.T.Manju dtamilselvi@tce.edu tmanju@tce.edu